Bureau of Prisons Facilities

his section provides a brief profile of each of the 93 institutions that the Bureau operated as of September 30, 1997 (91 of those institutions housed inmates; the other 2 provided shared services to correctional complexes). A number of categories of information are provided for each currently operating facility; most are self-explanatory.

Security Level

The Bureau operates institutions of several different security levels to house a broad spectrum of offenders in an appropriate manner. Security levels are based on such features as the presence of external patrols, gun towers, security barriers, or detection devices; the type of housing within the institution; internal security features; and the staff-to-inmate ratio. Each facility is placed in one of five groups—minimum, low, medium, high, and administrative.

Minimum-Security

Minimum-security institutions, also known as Federal Prison Camps, have dormitory housing, a relatively low staff-toinmate ratio, and no fences. These institutions are work- and program-oriented, and many are located adjacent to larger institutions or on military bases, where inmates help serve the labor needs of the larger institution or the base.

Low-Security

Low-security Federal Correctional Institutions (FCI's) have double-fenced perimeters, mostly dormitory housing, and strong work and program components. The staff-to-inmate ratio in these institutions is higher than in minimum-security facilities.

Medium-Security

Medium-security FCI's have strengthened perimeters (often double fences with electronic detection systems), cell-type housing, a wide variety of work and treatment programs, and an even higher staff-to-inmate ratio than do low-security FCI's, providing even greater internal controls.

High-Security

High-security institutions, also known as U.S. Penitentiaries (USP's), have highly secure perimeters (featuring walls or reinforced fences), multiple- and single- occupant cell housing, and close staff supervision and movement controls.

Administrative

Administrative facilities are institutions with special missions, such as the detention of noncitizen or pretrial offenders, the treatment of inmates with serious or chronic medical problems, or the containment of extremely dangerous, violent, or escape prone inmates. Administrative facilities include Metropolitan Correctional Centers (MCC's), Metropolitan Detention Centers (MDC's), Federal Detention Centers (FDC's), and Federal Medical Centers (FMC's), as well as the Medical Center for Federal Prisoners (MCFP) and the U.S. Penitentiary, Administrative-Maximum (ADX). Administrative facilities are capable of holding inmates in all security categories.

Correctional Complexes

A number of the institutions included in this section are parts of Federal Correctional Complexes. At FCC's, which the Bureau began constructing in the late 1980's, institutions with several different missions and security levels are located in close proximity to one another. With institutions grouped in this way, FCC's may increase cost-efficiency through the sharing of services, enable staff to gain experience at institutions of many security levels, and enhance emergency preparedness by having additional staff and resources close by.

Some FCC's—such as FCC Allenwood, FCC Butner, and FCC Florence—are essentially stand-alone institutions that make limited use of shared services arrangements. Others—such as FCC Beaumont and FCC Coleman—rely on shared services much more extensively; they have a centralized business office, personnel office, warehouse, and training center. They view all of their staff as employees of the complex, rather than employees of its component institutions, and staff rotate between posts at each of these facilities.

Capacity

Capacity refers to the number of inmates the institution was designed to hold.

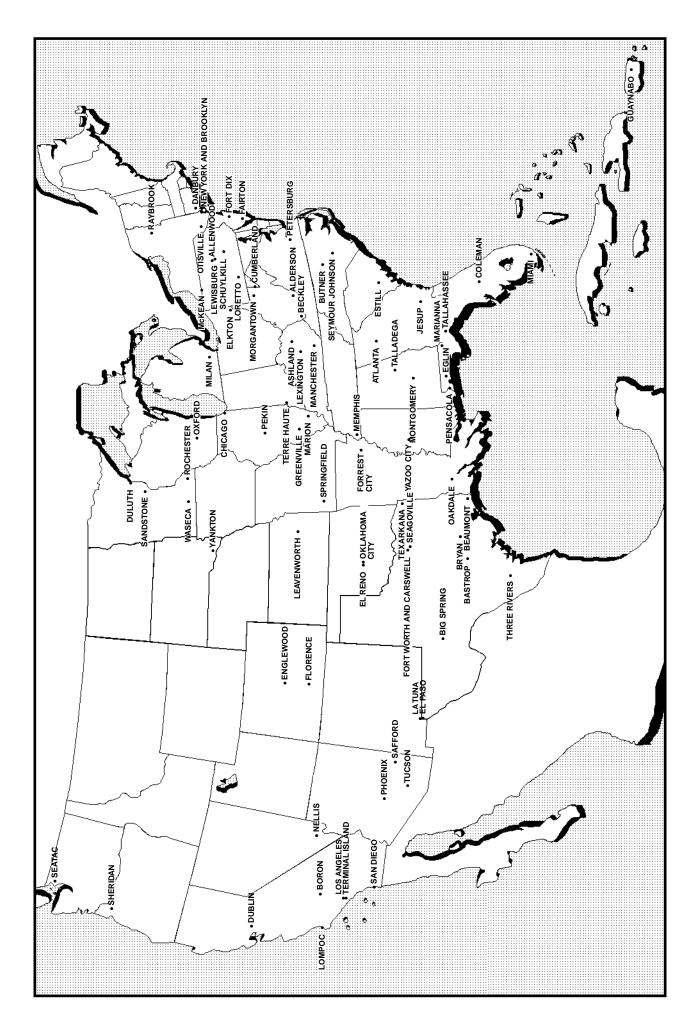
Population

Population refers to the number of inmates the institution actually held on September 30, 1997.

Staff

Staff refers to the actual number of employees at an institution on September 30, 1997.

For more information on a particular facility, contact the facility or the Bureau of Prisons Office of Public Affairs at 202-307-3198.





FPC Alderson Glen Ray Road, Box B Alderson, West Virginia 24910 304-445-2901 Fax: 304-445-2675

Security level: Minimum/Female. Location: In the foothills of the Judicial District: Southern West Virginia. Capacity: 838. Population: 806. Staff: 191.

Allegheney Mountains, 270 miles southwest of Washington, D.C., 12 miles south of Interstate 64, off State Highway 3. The area is served by airports in Lewisburg and Beckley, as well as Roanoke, Virginia. It is also served by Amtrak and commercial bus lines.



FCI Allenwood

Mid-Atlantic Region

(Low) P.O. Box 1500 White Deer, Pennsylvania 17887 717-547-1990 Fax: 717-547-0342 Northeast Region

Security level: Low/Male. Judicial District: Middle Pennsylvania. Capacity: 992. Population: 1,237. Staff: 217.

Location: 197 miles north of Washington, D.C., and 11 miles south of Williamsport, Pennsylvania, 2 miles north of Allenwood, on State Highway 15. The area is served by the Williamsport-Lycoming County Airport and commercial bus lines.

FCI Allenwood (Medium)

P.O. Box 2500 White Deer, Pennsylvania 17887 717-547-7950 Fax: 717-547-7751 Northeast Region

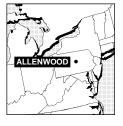
Security level: Medium/Male. Judicial District: Middle Pennsylvania. Capacity: 839. Population: 1,115. Staff: 301.

Location: See FCI Allenwood (Low).

.

Security level: Minimum/Male. Pennsylvania. Capacity: 567.

Location: 200 miles north of Washington, D.C., and 7 miles south of Williamsport, Pennsylvania. The area is served by the Williamport-Lycoming County Airport and commercial bus lines.



FPC Allenwood

P.O. Box 1000 Route 15 Montgomery, Pennsylvania 17752 717-547-1641 Fax: 717-547-1504 Northeast Region

Judicial District: Middle Population: 643. Staff: 121.

USP Allenwood

P.O. Box 3500 White Deer, Pennsylvania 17887 717-547-0963 Fax: 717-547-6124 Northeast Region

Security level: High/Male. Judicial District: Middle Pennsylvania. Capacity: 640. Population: 1,003. Staff: 356.

Location: See FCI Allenwood (Low).



FCI Ashland P.O. Box 888 Ashland, Kentucky 41105-0888 606-928-6414 Fax: 700-358-8552 *Mid-Atlantic Region*

Security Level: Low/Male (adjacent Minimum/Male Camp). Judicial District: Eastern Kentucky. Capacity: FCI: 662, Camp: 296. Population: FCI: 905, Camp: 230. Staff: 329.

Location: In the highlands of northeastern Kentucky, 125 miles east of Lexington and 5 miles southwest of Ashland. Off State Route 716, 1 mile west of U.S. 60.



USP Atlanta

601 McDonough Blvd., S.E. Atlanta, Georgia 30315-0182 404-635-5100 Fax: 404-331-2137 *Southeast Region* Security Level: High/Administrative/Male (adjacent Minimum/ Male Camp). Judicial District: Northern Georgia. Capacity: USP: 1,429, Camp: 488. Population: USP: 2,317, Camp: 404. Staff: 713. Location: In the southeast quarter of Atlanta, at the junction of Boulevard and McDonough Boulevard. Off Interstate 20 (Exit 26) or Interstate 285 (Exit 39). Atlanta is served by the Hartsfield International Airport, Amtrak, and commercial bus lines.



FCI Bastrop

Box 730 Highway 95 Bastrop, Texas 78602 512-321-3903 Fax: 512-304-0117 *South Central Region*

Security Level: Low/Male (adjacent Minimum/Male Camp). Judicial District: Western Texas. Capacity: FCI: 793, Camp: 122. Population: FCI: 1,024, Camp: 146. Staff: 272.

Location: 30 miles southeast of Austin, 8 miles south of Elgin, and 8 miles north of Bastrop. Off Highway 95. The area is served by the Robert Mueller Municipal Airport in Austin (27 miles from the facility).



FCC Beaumont (Administrative) P.O. Box 26015

Beaumont, Texas 77720 409-727-8187 Fax: 409-626-3401 South Central Region

FCC Beaumont's administrative facility provides various administrative services to the Beaumont Federal Correctional Complex. These include a business office, personnel office, training department, and warehouse, as well as computer services, facilities, safety, and medical services operations. Staff: 164.

Location: In the southeast Texas Gulf coast, about an hour away from Houston. Off U.S. 10. The street address is: Route 4, Box 5000, Hebert Road, 77705. Beaumont is served by the Beaumont Port Arthur regional airport, Amtrak, and commercial bus lines.



FCI Beaumont (Low) P.O. Box 26025

Beaumont, Texas 77720 409-727-8172 Fax: 409-626-3500 *South Central Region* Security Level: Low/Male. Judicial District: Eastern Texas. Capacity: 1,536. Population: 1,514. Staff: 232. Location: See FCC Beaumont (Administrative).





USP Beaumont P.O. Box 26035 Beaumont, Texas 77720 409-727-8188 Fax: 409-626-3700 *South Central Region* Security Level: High/Male. Judicial District: Eastern Texas. Capacity: 700.* Population: 672. Staff: 305.

* When fully activated, Beaumont's rated capacity will be 960. Location: See FCC Beaumont (Administrative).



FCI Beckley

P.O. Box 1280 Beaver, West Virginia 25813 304-252-9758 Fax: 304-256-4955 *Mid-Atlantic Region* Security Level: Medium/Male (adjacent Minimum/Male Camp). Judicial District: Southern West Virginia. Capacity: FCI: 1,152, Camp: 384. Population: FCI: 1,115, Camp: 269. Staff: 349.

Location: The City of Beckley is approximately 51 miles southeast of Charleston, West Virginia; and 136 miles northeast of Roanoke, Virginia. The institution's street address is 1600 Industrial Park Road. The area is served by airports in Charleston and Beckley, and by Amtrak, and commercial bus lines.

.



FCI Big Spring

1900 Simler Avenue Big Spring, Texas 79720-7799 915-263-6699 Fax: 915-268-6860 *South Central Region* Security Level: Low/Male (adjacent Minimum/Male Camp). Judicial District: Northern Texas Capacity: FCI: 506, Camp: 144. Population: FCI: 865, Camp: 150. Staff: 256.

Location: Midway between Dallas and El Paso, on the southwest edge of Big Spring. At the intersection of Interstate 20 and U.S. Highway 80. The area is served by Midland/ Odessa Airport, a small municipal airport, and commercial bus lines.



FPC Boron

P.O. Box 500 Boron, California 93596 619-762-6230 Fax: 619-762-5719 *Western Region* Security Level: Minimum/Male. Judicial District: Central California. Capacity: 439. Population: 526. Staff: 104.

um/Male. Location: In the Mojave Desert, al 37 miles west of Barstow and 75 miles north of San Bernardino. On State Highway 395, 6 miles north of Kramer Junction. The area is served by airports in Ontario/San Bernardino and Los Angeles, as well as Amtrak



MDC Brooklyn

100 29th Street Brooklyn, New York 11232 Phone: 718-832-1039 Fax: 718-832-4225 *Northeast Region* Security level: Administrative/ Male/Female. Judicial District: Eastern New York. Capacity: 578. Population: 1,140. Staff: 286.

Location: In the Sunset Park section of Brooklyn, one of the five boroughs of New York City. Brooklyn is served by LaGuardia, Kennedy, and Newark Airports; Amtrak (Pennsylvania Station); and commercial bus lines (42nd Street Port Authority).

and commercial bus lines.



FPC Bryan P.O. Box 2197 1100 Ursuline Bryan, Texas 777805-2197 409-823-1879 Fax: 409-775-5681 *South Central Region*

Security level: Minimum/Female (adjacent Minimum/Female Intensive Confinement Center). Judicial District: Southern Texas. Capacity: FPC: 720, ICC: 82. Population: FPC: 694, ICC: 110. Staff: 153.

Location: 95 miles north of Houston and 165 miles south of Dallas. In the town of Bryan at the intersection of Ursuline Avenue and 23d Street. The area is served by Easterwood Airport in College Station, as well as by commercial bus lines.



FCI Butner (Low)

P.O. Box 999 Butner, North Carolina 27509 919-575-5000 Fax: 919-575-5023 *Mid-Atlantic Region* Security level: Low/Male. Judicial District: Eastern North Carolina. Capacity: 992. Population: 1,125. Staff: 244.

Location: Near the Research Triangle area of Durham, Raleigh, and Chapel Hill, 5 miles off Interstate 85 on old Highway 75. The area is served by the Raleigh-Durham Airport, Amtrak, and commercial bus lines.



FCI Butner (Medium)

(1916-1111) P.O. Box 1000 Butner, North Carolina 27509 919-575-4541 Fax: 919-575-6341 *Mid-Atlantic Region*

FMC Carswell

"J" Street, Building 3000

Fort Worth, Texas 76127

P.O. Box 27066

817-782-4000

Fax: 817-782-4875

South Central Region

Security level: Medium/ Administrative/Male (adjacent Minimum/Male Camp). Judicial District: Eastern North Carolina. Capacity: FCI: 513, Camp: 296. Population: FCI: 738, Camp: 266. Staff: 367.

Security level: Administrative/

Judicial District: Northern Texas.

Capacity: FMC: 402, Camp: 148.

Population: FMC: 428, Camp: 146.

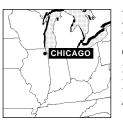
Female (adjacent Minimum/

Female Camp).

Staff: 362.

Location: see FCI Butner (Low).

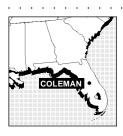
Location: In the northeast corner of the Naval Air Station, Joint Reserve Base, 1 mile from Highway 183 and 3 miles from Interstate 30. The area is served by Dallas-Fort Worth Airport, the Fort Worth Transportation Authority, Amtrak, and commercial bus lines.



MCC Chicago

71 West Van Buren Chicago, Illinois 60605 312-322-0567 Fax: 312-322-0565 *North Central Region* Security level: Administrative/ Male/Female. Judicial District: Northern Illinois. Capacity: 411. Population: 663. Staff: 224.

Location: In downtown Chicago, at the intersection of Clark and Van Buren Streets. Chicago is served by Midway and O'Hare Airports, Amtrak, and commercial bus lines.



FCC Coleman (Administrative)

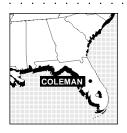
868 N.E. 54th Terrace Coleman, Florida 33521-8999 352-330-3003 Fax: 352-330-0653 Southeast Region

FCC Coleman's administrative facility provides various administrative services to the Coleman Federal Correctional Complex. These include a centralized business office, personnel office, training center, and warehouse, as well as Federal Prison Industries, and other basic services. Staff: 199.

Location: In central Florida, approximately 50 miles northwest of Orlando, 60 miles northeast of Tampa, and 35 miles south of Ocala. The Complex is located south of the town of Coleman, off Highway 301 on State Road 470 in Sumter County.

Location: see FCC Coleman (Administrative).

.



FCC Coleman (Low)

868 N.E. 54th Terrace Coleman, Florida 33521-8999 352-330-3100 Fax: 352-330-0259 Southeast Region

Security level: Low/Male. Judicial District: Middle Florida. Capacity: 1,536. Population: 1,568. Staff: 203.

Security level: Medium/Male. Judicial District: Middle Florida. Capacity: 1,146.

Location: see FCC Coleman (Administrative).



FCC Coleman (Medium)

811 N.E. 54th Terrace Coleman, Florida 33521-8997 352-330-3200 Fax: 352-330-0552 Southeast Region

FCI Cumberland

14601 Burbridge Road, S.E.

Cumberland, Maryland

21502-8771

301-784-1000

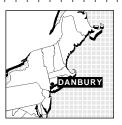
Fax: 301-784-1008

Mid-Atlantic Region

Population: 1,543. Staff: 239.

Security level: Medium/Male (adjacent Minimum/Male Camp). Judicial District: Maryland. Capacity: FCI: 768, Camp: 256. Population: FCI: 966, Camp: 291. Staff: 305.

Location: In western Maryland, 130 miles northwest of Washington, D.C., 6 miles south of Interstate 68, off State Route 51 South. The area is served by the Cumberland regional airport, Amtrak, and commercial bus lines.



FCI Danbury

Route 37 Danbury, Connecticut 06811-3099 203-743-6471 Fax: 203-312-3110 Northeast Region

Security level: Low/Female (adjacent Minimum/Female Camp). Judicial District: Connecticut. Capacity: FCI: 508, Camp: 178. Population: FCI 859, Camp: 205. Staff: 307.

Location: In southwestern Connecticut, 70 miles from New York City, 3 miles north of Danbury on State Route 37. The area is served by Westchester County Airport (45 minutes away), New York City airports (90 minutes away), and commerical bus lines.



FCI Dublin

8th Street—Camp Parks Dublin, California 95468 510-833-7500 Fax: 510-833-7599 Western Region

Security level: Low/Female and Administrative/Male (adjacent Minimum/Female Camp). Judicial District: Northern California. Capacity: FCI: 810, Camp: 299. Population: FCI: 994, Camp: 257. Staff: 272.

Location: 20 miles southeast of Oakland. Off Interstate 580 (Hopyard/Dougherty Road exit, proceed east to the Camp Parks Army Base). The area is served by the San Francisco and Oakland airports and by commercial bus lines.



FPC Duluth

P.O. Box 1400 Stebner Road Duluth, Minnesota 55814 218-722-8634 Fax: 218-733-4701 North Central Region

Security level: Minimum/Male. Judicial District: Minnesota. Capacity: 881. Population: 582. Staff: 111.

Location: On the southwestern tip of Lake Superior, halfway between Minneapolis-St. Paul and the U.S.-Canadian border. 7 miles north of Duluth, off Highway 53 at Stebner Road. The area is served by Duluth International Airport and commerical bus lines.



FPC Eglin Eglin Air Force Base P.O. Box 600

Eglin, Florida 32542-7606 850-882-8552 Fax: 850-729-8261 Southeast Region

Security level: Minimum/Male. Judicial District: Northern Florida. Capacity: 800. Population: 882. Staff: 137.

Location: In the Florida panhandle, 45 miles east of Pensacola, on Eglin Air Force Base. The area is served by Pensacola Airport and commerical bus lines. Eglin also has an on-site airstrip.



FPC El Paso

P.O. Box 16300 SSG Sims Road, Bldg. 11636 El Paso, Texas 79906-0300 915-566-1271 Fax: 915-540-6165 South Central Region

Security level: Minimum/Male. Judicial District: Western Texas. Capacity: 308. Population: 270. Staff: 94.

Location: On Fort Bliss (Biggs Field), about 15 miles northeast of downtown El Paso via Interstate 54. The city of El Paso is located on the southwest border of Texas near New Mexico and Mexico. The area is served by El Paso International Airport, Amtrak, and commercial bus lines.



FCI El Reno

P.O. Box 1000 Highway 66 West El Reno, Oklahoma 73036-1000 405-262-4875 Fax: 405-262-6266 South Central Region Security level: Medium/Male (adjacent Minimum/Male Camp). Judicial District: Western Oklahoma. Capacity: FCI: 820, Camp: 216. Population: FCI: 1,109, Camp: 231. Staff: 424.

Location: 30 miles west of Oklahoma City. Off interstate 40 (Country Club exit, 2 miles north to Sunset Drive, then 2 miles west.) The area is served by Will Rogers World Airport in Oklahoma City.



FCI Elkton


8730 Scroggs Road P.O. Box 89 Elkton, Ohio 44415 330-424-7448 Fax: 330-424-4539 Mid-Atlantic Region

Security level: Low/Male (adjacent Minimum/Male Camp). Judicial District: Northern Ohio. Capacity: FCI: 500*, Camp: 256. Population: FCI: 404, Camp: 216. Staff: 302.

* When fully activated, Elkton's rated capacity will be 1,536.

Security level: Medium/ Administrative/Male (adjacent Minimum/Male Camp). Judicial District: Colorado. Capacity: FCI: 485, Camp: 111. Population: FCI: 899, Camp: 132. Staff: 358.

Location:In Northeastern Ohio, less than an hour from Pittsburgh, Youngstown, and Canton. The area is served by the international airport in Pittsburgh and regional airports in Youngstown and Canton, Amtrak, and commercial bus



FCI Englewood 9595 West Quincy Avenue Littleton, Colorado 80123 303-985-1566 Fax: 303-763-2553

lines. Location: 15 miles southwest of Denver. off Interstate 285. The area is served by the Denver International Airport, Amtrak, and commercial bus lines.



FCI Estill

100 Prison Road Estill, South Carolina 29918 803-625-4607 Fax: 803-625-3139 Southeast Region

Security level: Medium/Male (adjacent Minimum/Male Camp). Judicial District: South Carolina. Capacity: FCI: 768, Camp: 256. Population: FCI: 881, Camp: 233. Staff: 311.

Location: In Hampton County, off State Road 321, about 3 miles south of Estill. The area is served by air and rail in Savannah, Georgia, and Charleston, South Carolina. The area is served directly by commercial bus service.

.



FCI Fairton

P.O.Box 280 Fairton, New Jersey 08320 609-453-1177 Fax: 609-453-4015 Northeast Region

Security level: Medium/ Administrative/Male (adjacent Minimum/Male Camp). Judicial District: New Jersey. Capacity: FCI: 751, Camp: 65. Population: FCI: 1,097, Camp: 74. Staff: 349.

Location: In New Jersey. 50 miles southeast of Philadelphia and 40 miles west of Atlantic City. Off Interstate 55, at 655 Fairton-Millville Road. The area is served by airports in Philadelphia, Atlantic City, and Millville; Amtrak in Philadelphia and Atlantic City; and commercial bus service.



ADX Florence

P.O. Box 8500 Florence, Colorado 81226 719-784-5290 Fax: 719-784-5290 North Central Region

Security level: Administrative/ Male. Judicial District: Colorado. Capacity: 490. Population: 406. Staff: 354.

Location: The instituion is located on State Highway 115, 90 miles south of Denver, 45 miles south of Colorado Springs, and 35 miles west of Pueblo. The area is served by airports in Denver, Colorado Springs, and Pueblo; Amtrak in Denver and Colorado Springs; and commerical bus lines.



FCI Florence P.O. Box 6500 Florence, Colorado 81226

719-784-9100 Fax: 719-784-9504 North Central Region

Security level: Medium/Male (adjacent Minimum/Male Camp). Judicial District: Colorado. Capacity: FCI: 744, Camp: 512. Population: FCI: 1,154, Camp: 384. Staff: 357.

Location: See ADX Florence.



USP Florence P.O. Box 7500 Florence, Colorado 81226 719-784-9454 Fax: 719-784-5157 North Central Region

Security level: High/Male. Judicial District: Colorado. Capacity: 640. Population: 1,099. Staff: 310.

Location: See ADX Florence.



FCI Forrest Citv P.O. Box 7000

Forrest City, Arkansas 72335 870-630-6000 Fax: 870-630-6250 South Central Region

Security level: Low/Male. Judicial District: Eastern Arkansas. Capacity: 1,400.* Population: 1,321. Staff: 303.

* When fully activated, Forrest City's rated capacity will be 1,536.

Judicial District: New Jersey.

Location: In eastern Arkansas, between Little Rock (85 miles west) and Memphis (45 miles East), and near Interstate 40. The region is served by air and rail in Memphis, and Forrest City is directly served by commercial bus lines.



FCI Fort Dix P.O. Box 38

Fort Dix, New Jersey 08640 609-723-1100 Fax: 609-723-6847 Northeast Region

Security level: Low/Male. Capacity: 3,683. Population: 3,758. Staff: 604.

Location: In central New Jersey, approximately 45 minutes west of Philadelphia. Off Route 68, follow signs for Fort Dix/McGuire Air Force Base. The area is served by Philadelphia International Airport, Amtrak, and commercial bus lines.



FMC Fort Worth

3150 Horton Road Fort Worth, Texas 76119-5996 817-534-8400 Fax: 817-413-3350 South Central Region

Security level: Administrative/ Male. Judicial District: Northern Texas. Capacity: 1,132. Population: 1,464. Staff: 419.

Location: In north central Texas, in southeast Fort Worth. North of Interstate 20 and east of Interstate 35. The area is served by Dallas/Fort Worth International Airport, Amtrak, and commercial bus lines.



FCI Greenville

P.O. Box 4000, 100 U.S. Route 40 Greenville, Illinois 66246 618-664-6200 Fax: 618-664-6398 *North Central Region* Security level: Medium/Male (adjacent Minimum/Male Camp). Judicial District: Southern Illinois. Capacity: FCI: 750, Camp: 256. Population: FCI: 995, Camp: 233. Staff: 300.

Location: Approximately 43 miles east of downntown St. Louis, Missouri, and 63 miles from Springfield, Illinois. The area is served by airports in St. Louis, Greenville, and Vandalia; Amtrak service in Alton and St. Louis; and commercial bus service in Vandalia.



MDC Guaynabo

P.O. Box 2146 San Juan, Puerto Rico 00922 809-749-4480 Fax: 809-749-4363 *Southeast Region* Security level: Administrative/ Male/Female. Judicial District: Puerto Rico. Capacity: 932. Population: 942. Staff: 284.

Location: 6 miles west of San Juan, Puerto Rico, off Highway 22 at the intersection of Roads 165 and 28. The area is served by San Juan International Airport.



FCI Jesup

2600 Highway 301 South Jesup, Georgia 31599 912-427-0870 Fax: 912-427-1125 *Southeast Region* Security Level: Medium/Male (adjacent Minimum/Male Camp). Judicial District: Southern Georgia. Capacity: FCI: 744, Camp: 508. Population: FCI: 856, Camp: 390. Staff: 328.

Location: In southeast Georgia on Route 301, 65 miles southwest of Savannah, 40 miles northwest of Brunswick, and 105 miles northwest of Jacksonville, Florida. The area is served by airports in Jacksonville, Savannah, and Brunswick and Amtrak.



FCI La Tuna

P.O. Box 1000 8500 Doniphan Anthony, New Mexico-Texas 88021 915-886-3422 Fax: 915-886-4977 South Central Region Security level: Low/Male (adjacent Minimum/Male Camp). Judicial District: Western Texas. Capacity: FCI: 556, Camp: 246. Population: FCI: 1,076, Camp: 184. Staff: 295.

Location: On the Texas and New Mexico border, 12 miles north of the city limits of El Paso, Texas. Off Interstate 10 on State Highway 20. The area is served by El Paso International Airport, Amtrak, and commercial bus lines.



USP Leavenworth

1300 Metropolitan Leavenworth, Kansas 66048 913-682-8700 Fax: 913-682-0041 *North Central Region* Security level: High/Male (adjacent Minimum/Male Camp). Judicial District: Kansas. Capacity: USP: 1,201. Camp: 398. Population: USP: 1,609, Camp: 287. Staff: 557. Location: 25 miles north of Kansas City. On Highway 73. The area is served by Kansas City International Airport (15 miles from the facility).