

INTERNATIONAL TRADE ADMINISTRATION

Kentucky Depends on World Markets

Exports from Kentucky helped contribute to the \$2.33 trillion of U.S. goods and services exports in 2017.

Exports Support Jobs

Nationally, U.S. jobs

supported by exports

reached an estimated

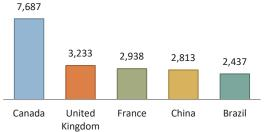
10.7 million in 2016. up

1.2 million from 2006.

Kentucky Exports, Jobs, & Foreign Investment

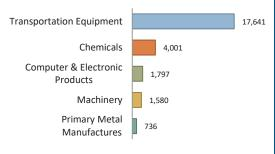
\$30.9 billion





Kentucky goods exports in 2017

> Kentucky's Top 5 Export Categories (Millions of U.S. Dollars)



143,536 U.S. jobs supported by goods exports from Kentucky in 2016

94% of these jobs were goods exports

supported by manufactured

Exports Sustain Thousands of Kentucky **Businesses**

A total of 4,476 companies exported from Kentucky locations in 2015.

Exports Up by 26 Thousand Jobs Over Past Ten Years 143,536 117,810

Jobs Supported by Kentucky Goods

2006


3,563

Number of small and medium-sized (SME) goods exporters in Kentucky in 2015

SMEs account for 80% of Kentucky goods exporters ...and 34% of known Kentucky goods export value



2016



Updated February 2018



RADE Т ADMINISTRATION

Foreign Investment & Jobs in Kentucky

In 2015, foreign-owned companies employed 117,300 Kentucky workers

Kentucky Exports, Jobs, & Foreign Investment

Number of Employees by Country of UBO Japan 44.300 Germany 11.200 Canada 10.400 France 9,300 United Kingdom 8,600

Kentucky Employment in Foreign-Owned

Companies

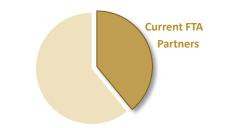
7.4%

Share of Kentucky privateindustry employment at foreign-owned firms

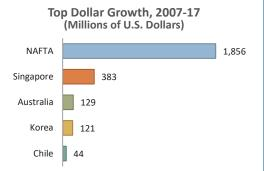
Free Trade Agreements

- The U.S. currently has 14 free trade agreements in force with 20 countries.
- Kentucky's exports to U.S. FTA partners totaled \$12.1 billion in 2017.

In 2017, exports to FTA markets accounted for **39%** of Kentucky exports



Since 2007, exports from Kentucky to FTA markets have grown by 24%



's Metropolitan	Metro Area	2016 Goods Export Value	Share of State Exports
	Cincinnati	\$26.3 billion	*
lle-Jefferson	Louisville-Jefferson County	\$7.8 billion	*
is the 40th	Evansville	\$3.0 billion	*
metro area	Lexington-Fayette	\$2.1 billion	7.00%
ng exports	Huntington-Ashland	\$1.1 billion	*
wide.	Clarksville	\$376 million	*
Muc.	Bowling Green	\$294 million	1.00%
	Elizabethtown-Fort Knox	\$256 million	0.90%
	Owensboro	\$123 million	0.40%
	*Share of state exports unavailable for MSAs that cross state line	es	
	• • • • • • • • • • • • • • • • • • • •	• • • • • • • • • • • • • • • • • • • •	

Prepared by the Office of Trade and Economic Analysis, International Trade Administration, U.S. Department of Commerce.

For more resources please see www.trade.gov/mas/ian. Sources include resources from the U.S. Department of Commerce's International Trade Administration, Bureau of the Census, and Bureau of Economic Analysis

Kentucky' **Exports**

Louisvill County largest r reportin nationw