

CONTRACTOR'S SUBMITT IL TRANSMITTAL SROB B HAY 173 FROM CONTRACTOR'S SUBMITT IL TRANSMITTAL SROB B HAY 173 FROM CONTRACTOR SECTION 11705 FROM CONTRACTOR OF CONTRACTOR USE ONLY List only one of the following categories on each transmittal form Contractor Approved Contractor
PROJ. SPEC. SECT. A PARA. and/or PROJ. DWG. NO. ACT OF CONTRACTOR USE ONLY List only one of the following categories on each transmitted form and indicate which is being submitted OCT OSSIGNATION OCC Approval OCT OSSIGNATION OCC Approval PROJ. SPEC. SECT. A PARA. and/or PROJ. DWG. NO. PROJ. DW
List only one of the following categories on each transmitted form Contractor Approved Contractor Approve
and indicate which is being submitted OCT AND Approved as noted AND Repeipt acknowledged. C. Comments R. Repeipt acknowledged. C. Comments R. Resubmit REF, For OICC Approval PROJ. SPEC. SECT. A PARA. and/or PROJ. DWG. NO. TEM IDENTIFICATION (Type, size, model no., Mig. name, dwg. or PROJ. DWG. NO. TOWN.
and indicate which is being submitted OCT AND Approved as noted AR Repeipt acknowledged. C-Comments R-Resubmit REF, For OICC Approval PROJ. SPEC. SECT. A PARA. and/or PROJ. DWG. NO. TEM IDENTIFICATION (Type, size, model no., Mtg. name, dwg. or PROJ. DWG. NO. REVIEWER'S INITIALS CODE AND DATE 80 B 3: Jewett Co. Letter; 7/16/80 ACTION REVIEWER'S INITIALS CODE AND DATE Cordinal C.C Exect. Powler Require. 7 Reguire. 7 SR-1408-24; SR-1408-28; and 7 BR-776
Contractor Approved OICC Approval Deviation/Substitutio
PROJ. SPEC. SECT. & PARA. and/or PROJ. DWG. NO. 1 BOB 3: Jewett Co. Lettes; 7/16/80 Cardinal C.C Ekect. Power Require, 7 Confishation #25 II II elewett Co. Dwgs. Revised 7/80 SR-1408-2A; SR-1408-2B; and 7 BR-776
Cardinal C.C Elect. Power Require, 7 Confirmation #25 Lewett Co. Dwgs. Revised 7/80 SR-1408-2A; SR-1408-2B; and 7 BR-776
Cardinal C.C Elect. Power Require, 7 Confirmation #25 Lewett Co. Dwgs. Revised 7/80 SR-1408-2A; SR-1408-2B; and 7 BR-776
3-8 Confirmation #25 " Jewett Co. Dwgs. Revised 7/80 SR-1408-2A; SR-1408-2B; and 7 BR-776
SR-1408-2A; SR-1408-2B; and 7 BR-776
BR-776
CONTRACTOR'S COMMENTS Copeland Condensing Unit-Lit. 7 V Bohn Unit Coolers-Lit. 7
181-8 3.1 Copeland Condensing Unit-Lit. 7 V Bohn Unit Coolers-Lit. 7
COPY OF TRANSMITTAL AND SUBMITTALS TO ROICC CONTRACTOR REPRESENTATIVE (Signature)
DATE RECEIVED BY REVIEWER FROM (Reviewer)
Submittals are returned with action indicated. Approval of an item does not include approval of any deviation from the contract requirements unless the contract requirements unless the contract requirements.
tractor calls attention to and supports the deviation. Submittals are forwarded to LANTDIV with A-E recommendations indicated in REVIEWER USE ONLY Section and in comments below on ONE COPY of the transmittal form.
REVIEWER'S COMMENTS
SEE NOTES ON ATTACKED JEWETT CO. LETIEN.
611121181/
2333
COPIES TO: LOATE LOQUETO A LOCAL DE LOC
ROICC (2)
ROICC (2) LANTOIV (1) A-E (1) 12 NO J 80 SIGNATURE J P MULT 88



CONTRACTOR'S	SUBMITTAL TRANSMITTAL 76) SECTION 11705		58	OBT	bru
Physics Committee	10 320110N 11105	N-62470-77-C-7526	TRANSM	8.3-8	9-29-80
FROM CONTRACTOR	Inal Contr. Co.	PROJECT TITLE AND LOCATION NAVAL REG	ION	IALN	1ED, CTR
Lockwi	ood Greene, Engrs.	Camp Lo	NE	1	
	*List only one specification division per for	orm.			CTION CODES
	List only one of the following categories on each tra and indicate which is being submitted				
Contractor Approved	OICC Approval	Deviation/Substi		C-Comi R-Resul	
PROJ. SPEC. SECT. & PARA. and/or PROJ. DWG. NO. *	. ITEM IDENTIFICAT (Type, size, model no., Mfg. n brochure number	name, dwg. or	NO. OF COPIES	ACTION CODES	REVIEWER'S INITIALS CODE AND DATE
OB 31/	Jewett Co. Letter;	7/16/80	7		
rai	Cardinal C.C Exect. A	Quer Require	7		Service Bridge
3-8	Confirmation #23				
11	Jewett Co. Dugs. Re	그림을 내가 있다면 맛이 되었다면 하지만 나라면 살아 먹는데 경기에 있었다는데 얼마나 없다.			
	SR-1408-2A; SR-1	1408-28; and	7		
ONTRACTOR'S COMMENTS	10X-116				
OPY OF TRANSMITTAL AND SI	Copeland Condensing Bohn linit Cod UBMITTALS TO ROICC 9-29-80 FROM (Reviewer)	CONTRACTOR REPRESENTATIVE (S)	gnatur g)	yman	los/
Submittals are return tractor calls attention	ed with action indicated. Approval of an item does not to and supports the deviation.	t include approval of any deviation	from the	e contract requ	irements unless the con-
Submittals are forward transmittal form.	rded to LANTDIV with A-E recommendations indicate	ed in REVIEWER USE ONLY Section	on and in	comments be	low on ONE COPY of the
EVIEWER'S COMMENTS					٤.
				1.7	T.
			,	BILL	mall
			/ar	7	BRE
					一日中国
			4	1	言当日
			1.	60)	8
POPIES TO: ROICC (2) LANTDIV (1)	DATE	SIGNATURE		118/V	TITIO
A-E (1)					



Contracting

1K#25

POWER REQUIREMENT CONFIRMATION

D: 15EC.

	wood C:				
R	EC	Samuel Samuel Samuel	IV	Protect P require	D
5.19	OCT	2	198	C	
FF	TO				

DATE: 6-16-80

PROJECT: Naval Regional Medical Center
Camp Lejeune, North Carolina

SUBMITTAL NUMBER 580-A thru 5831

entlemen:


he information will be forwarded to the Electrical Contractor by this office upon receipt or their verification with the Contract Requirements.

PECIFICATION SECTION

11705

with	n the Con	ntract Requirements		mis office upon receipt
	5	Please	List Hem #	POWER CHARACTERISTICS
For	1,0400;	Refrig., Pass-Thru Temp. Monitor Refrig., Wall Mtd.	(BR-148-BC-D)	1/3 H.P.; 115-60-1; 7.5 AMF 115-60-1
For	R-8405;	Temp. Monitor	(WM-7-BC-D) (TMS-1)	1/5 H.P.; 115-60-1; 2.7 AMF 115-60-1
*For	M-3200;	Freezer Temp. Monitor	(TMS-3-R-TC)	1/3 H.P.; 115-60-1; 6.8 AMP 115-60-1
	R-6000;	(4) Refrig. Blood (4) Temp. Monitor (2) Refrig. Biolog	Bank (BB-2) (TMS-1-B-JG) ical/Pharmacy	1/4 H.P.; 115-60-1; 5.0 AMP 115-60-1
			(SJB-225)	3/4 H.P.; 208-60-1; 6.0 AMP
For	R-6081; R-8101;	(2) Temp. Monitor Refrig. Mortuary	(TMS-1-B) (BR-776)	115-60-1; 3.3 AMP 115-60-1
*For		Temp. Monitor	(TMS-1-B-JG)	1½ H.P.;208-220-60-3;5.0AM 115-60-1; 6.1 AMP 115-60-1

*NOTE: Items require a (2) Conductor 22 Ga. Signal Wire between equipment and hospital communications center.




7-21-80


R6081 Bio Refrigerator	
R 8101 Mortuary REF	
"This material is submitted in accordance with the consumer sents Section	of
fications. Contract Drawings and Sheet Numbers Per + vans 580A + hvough 583A	FILE NO
Marine Corps Base. Camp Le Jenne 21 C. Nett L-81150 /	RECEIVED
SUPPLIER AND/OR MANUFACTURER SEWETT	OCT 2 198r
By: Intermountain Specialty Equipment Co., Inc."	REF. TO

N-62470-77-C-7526

"It is hereby certified that the (material) (equipment) shown and
marked in this submittal is that approved/proposed to be
incorporated into Contract Number, is in compliance with
the contract drawings and specifications, and can be installed in
the allocated spaces, and is (approved for use) (submitted for
Government approval).
CARDINAL CONTRACTING CO.

2333





THE EVET COMPANY, INC.

July 16, 1980

Intermountain Specialty Equipment Company 33 Inverness Drive East P. O. Box 1158 Englewood, Colorado 80150

Attention: Barbara Farris

Re: Your Agreement #12438062 Naval Regional Medical Center Camp LeJeune, North Carolina Jewett S.O. 43754

Dear Ms. Farris:

In accordance with your transmittal of June 23, 1980, and the reviewer's transmittal numbers 580-A through 583-A of 5-15-80, enclosed are (1) sepia and (3) prints of the following for final approval and clarification:

Item #R-8101

Drawing BR-776 BR-776 Walk-In Mortuary Refrigerator Model #WSWH-0150 "Copeland" Condensing unit data sheets Model #ADT0900B "Bohn" Unit Cooler data sheets

Item #R-6081

Drawing SR-1408-2A SJB-225 Walk-In/Reach-In Biological/Pharmacy Refrigerator SJB-225 Walk-In/Reach-In Biological/Pharmacy Refrigerator


Also included are (6) copies of the Power Requirement Confirmation for all items of equipment that we will furnish.

Although Item #R-6081 had been "approved as noted" by the reviewer's transmittal, the comments regarding this item, as well as on some of the other items, were somewhat confusing. Therefore, we would appreciate a confirmation on our interpretation for each of the comments he listed.

Item R-8400

We will furnish toor actuated light switches. However, we still recommend the twist switches initially shown as these switches are preferred with glass doors to eliminate opening of the doors when a person is searching for a product contained in the refrigerator.





Items R-4650, R-8400, R-6081, R-4651 The electrical requirements for Items R-8400 and R-6081 are shown on the enclosed Power Requirement Information. The other two listed items are not part of our contract.

Item R-5200

Disregard per letter of May 23, 1980.

Items R-5200, R-6000, R-8101

We are furnishing the Audio-Visual Alarm for these items with our "JG" feature, which will allow connection to the Hospital Communications Center. The responsibility for furnishing and running the wire between the equipment and the Hospital Communications Center is by others.

Item R-6081

Comment #1 - We have revised the closure of both refrigerators to suit the ceiling heights in the designated room locations so that the panels extend just above the dropped ceiling tiles. Please verify the ceiling heights shown on our Drawings SR-1408-2A and SR-1408-2B.

Comment #2 - The plumbing lines have been rearranged so that the condensate, etc. will discharge to the building floor drains. It is imperative that the P.C. locate his floor drain directly below the drain located on our Drawings SR-1408-2A and SR-1408-2B; on centerline of refrigerator 3'-4" from front (reach-in door end). The floor drain assemblies for these units will be similar in arrangement to that shown on our Drawing BR-776. Please verify the drain locations.


Item R-8101

Comment #1 - We recommend that both the floor drain and the drain for condensate discharge be located in accordance with the dimensions shown on our Drawing BR-776. Please verify this location with the G.C.

Comment #2 - Architect's Drawing MO-11 shows a type "c" air device (interconnected to a 6" x 6" duct) through the Conductor ceiling of this refrigerator. However, the location and WHNC cutout size required is not given. We indicated on our Drawing BR-776 that this hole shall be field installed as cutout it would be a very simple procedure. If you prefer that this hole be factory installed, please furnish us the necessary size and location.

Comment #3 - Data for refrigeration equipment is enclosed.

Per D.O.N. letter of May 23, 1980, we have increased the size of the entry door to 4' wide.



You indicated in your transmittal of June 23, 1980 that we may proceed with fabrication in accordance with the notations and comments included with that transmittal. Unfortunately, we cannot proceed until all the above questions are resolved and final approval is granted on the resubmitted items. We will require 120 days for fabrication after receipt of final approvals.

The five copies of installation prints, operation and maintenance manuals will be forwarded shortly after final approvals are received.

We look forward to receiving your approval by return mail as soon as possible, so that we may commence fabrication to the satisfaction of all parties concerned. To avoid any further delay, please contact this office directly should any questions arise regarding the aforementioned matters.

Very truly yours,


THE JEWETT REFRIGERATOR COMPANY, INC.

Richard D. Syroczynski Engineering Administrator


RDS/tjb Encs.

cc: W. H. McKelvie Co., Inc. 1213 De Vere Drive Silver Spring, Maryland 20903 (301) 434-2440

> L. S. Reed & Company 2740 South Vallejo Street Englewood, Colorado 80150 (303) 761-6154




. ,						A' 00.	de
	NTRACTOR'S S	SECTION 11705	CONTRACTOR TO TE	TRANSM	ITTAL NO.	DATE	Ruse
	M CONTRACIOR /	32077077 77705	PROJECT TITLE AND LOCAT	5 JON	83-1	1-21-80	0/
	Cardi	nal Conts. Co.	NAYAL REC	SIONA			CAR
70	Locker	and Greene Engr	Camp	Lej	euue,	$N:C_i <$	2
		CONTRACTOR USE ONLY *List only one specification division per	lorm			VER USE ONLY	SOL
	L	ist only one of the following categories on each to	THE RESERVE OF THE PARTY OF THE		A-Approve D-Disappi	roved	
		and indicate which is being submitte	~	Cubatitutian	II.	oved as noted pt acknowledged.	ZHY
	Contractor Approved	OICC Approval		Substitution CC Approval	R-Resubn	nit	Po
TEM NO	PROJ. SPEC. SECT.	ITEM IDENTIFICA (Type, size, model no., Mig.	name, dwg. or	NO. OF COPIES	CODES	REVIEWER'S INITIALS CODE AND DATE	191
=	PROJ. DWG. NO. *	brochure numbe			- 01	Jan 2713	30/115
-		4 " 5	1 / 100	-7	FILE NO		7 7
8.	3-1 3,2	ISEC Letter, Da	ted 1/9/80	2 /	1 3 3000	Greene Engineers, Inc.	
						AN 24 1980	
_					REF. TO	411 24 1900	
		2	02		ACK.		
COF	Y OF TRANSMITTAL AND SL	Provided? BMITTALS TO ROICE 1-21-80	CONTRACTOR REPRESENT		Drain	1	
DAT	E RECEIVED BY REVIEWER	FROM (Reviewer)		Che	DINAL	Coust Co.	
	Submittals are return	ed with action indicated. Approval of an item does	not include approval of any o				
	tractor cano attornio.	n to and supports the deviation. rded to LANTDIV with A-E recommendations indic	ated in REVIEWER USE ON	Y Section and	in comments be	low on ONE COPY of the	
REV	transmittal form.						
	PAE Y	UR FILTER MUST E	ic add re	८३८६	en 30	BMITTAL	
		FOR APPLOUAL, A	LSO EMCS	MUST	CONNEC	er with	
\		WITH REFRIGERATI	A.S.			03/20	
4	241/4 - 21	a.n. d 11.41			1		
	ONLY M	Copy of Submillal Z7 FEB 8	SIGNATURE	J.P.1			



	ONTRACTOR'S SU LANTDIV 4-4355/3 (Rev. 6/76)		10N 1170	5 N-624	70°77-C-75	26 TRANSMIT	83-1	1-21-8
FROM	Cardin	al C	onts. Co.	NA	VAL REG	IONA	L ME	D. CTR.
	LOCKWO	00 0	CONTRACTOR USE ON	Y				EWER USE ONLY
	Lis Contractor Approved	st only one of th	ly one specification division of the following categories on indicate which is being su	each transmittal	Deviation/S	Substitution C Approval	A-Appro D-Disap AN-App	oproved proved as noted reipt acknowledged. ments
ITEM NO.	PROJ. SPEC. SECT. & PARA, and/or PROJ. DWG. NO. *		ITEM IDENT (Type, size, model no. brochure	, Mfg. name, dwg	j. or	NO. OF COPIES	ACTION CODES	REVIEWER'S INITIALS CODE AND DATE
33	3-1 3:2	ISEC	Letter,	Dated	1/9/80	7		
						11 11 12 11 11 11 11		
CON	ITRACTOR'S COMMENTS	Provi	wish ded?	An Ac	ddition	sal;	Drain	7
	PY OF TRANSMITTAL AND SUE	BMITTALS TO ROIC	ac .		ACTOR REPRESENTA	TIYE (Signature)		1 .
СОР	ī	BMITTALS TO ROIC				TyE (Signature)	Prairi yma	1 .
COP	PY OF TRANSMITTAL AND SUE TE RECEIVED BY REVIEWER 1 Submittals are returne	BMITTALS TO ROIC	FROM (Reviewer)	CONTR	ACTOR REPRESENTA	TIVE (Signature)	lyma.	les/
COP	TE RECEIVED BY REVIEWER Submittals are returned tractor calls attention	d with action inc	FROM (Reviewer)	CONTR	ACTOR REPRESENTA	TIVE (Signature)	Ly M.C.	quirements unless the c
DAT	TE RECEIVED BY REVIEWER Submittals are returned tractor calls attention Submittals are forward	d with action inc	FROM (Reviewer) dicated. Approval of an item of the deviation.	CONTR	ACTOR REPRESENTA	TIVE (Signature)	Ly M.C.	quirements unless the co
DAT	TE RECEIVED BY REVIEWER Submittals are returne tractor calls attention Submittals are forward transmittal form.	d with action inc	FROM (Reviewer) dicated. Approval of an item of the deviation.	CONTR	ACTOR REPRESENTA	TIVE (Signature)	Ly M.C.	quirements unless the co
DAT	TE RECEIVED BY REVIEWER Submittals are returne tractor calls attention Submittals are forward transmittal form.	d with action inc	FROM (Reviewer) dicated. Approval of an item of the deviation.	CONTR	ACTOR REPRESENTA	TIVE (Signature)	Ly M.C.	quirements unless the co
DAT	TE RECEIVED BY REVIEWER Submittals are returne tractor calls attention Submittals are forward transmittal form.	d with action inc	FROM (Reviewer) dicated. Approval of an item of the deviation.	CONTR	ACTOR REPRESENTA	TIVE (Signature)	Ly M.C.	quirements unless the co

-





331 p.O. projecto pro

January 9, 1980

Cardinal Contracting Co. P.O. Box 8408 Camp LeJeune, NC 28542

RE: Job No: 12438 205 Bed Hospital

Naval Regional Medical Center

Marine Corps Base Camp LeJeune, NC N62470-77-C-7526

Specification Section 11705

Gentlemen:

Deviations are requested on this material in order to meet manufacturer's standard products or provide a better quality material than that specified. There will be no additional cost to the government, general contractor or other subcontractors as a result of these deviations. Other trades will have to coordinate necessary rough-ins with our approved submittal data,

Please note that our letter of deviation dated October 5, 1979 for the R8101 mortuary refrigerator includes a note that an additional floor drain would be required along the side of the refrigerator to accommodate the condensation of the water from the cooling coil. This drain would be required by any manufacturer providing a refrigerator in accordance with the specifications.


Sincerely,

INTERMOUNTAIN SPECIALTY EQUIPMENT CO., INC.

sarbara S Faires

Barbara S. Farris Project Manager

eng



202

