DEPARTMENT OF THE INTERIOR, ENVIRONMENT, AND RELATED AGENCIES APPROPRIATIONS ACT, 2009

TITLE I – DEPARTMENT OF THE INTERIOR

BUREAU OF LAND MANAGEMENT

MANAGEMENT OF LANDS AND RESOURCES

Appropriation enacted, 2008	\$853,931,000
Budget estimate	864,827,000
Bill, 2009	890,194,000
Comparisons:	
Appropriations, 2008	+36,263,000
Budget estimate, 2009	+25,367,000

The detailed allocation of funding by program, activity and subactivity is included in the table at the end of this section of the statement. In addition, the bill also includes the following specific funding levels and directions:

Land Resources. Within the funds provided for soil, water, and air management, there is a program increase of \$7,500,000 for abandoned mine remediation and inventory in the West. Of this amount, a minimum of \$6,000,000 is for actions to secure, seal, and remediate hazards from known mine openings. An amount up to \$1,500,000 may be used for discovery and inventory activities. Within the amounts provided for cultural resources management, there is an increase of \$500,000 to begin implementation of the Galisteo Basin Archeological Sites Protection Act of 2004 (NM).

Cultural Resources Management. Within the amounts provided, there is an increase of \$500,000 to begin implementation of the Galisteo Basin Archeological Sites Protection Act of 2004 (NM).

Wildlife Management. Within the funds provided there is an additional \$4,600,000 for the native plant materials development program. This funding and program has been moved out of the Department's wildland fire management appropriation account. This program should continue previous activities as part of the national fire plan working closely with the Forest Service, and develop a seed bank of desirable native plant species to be available for use in burned area restoration, habitat restoration, and other related purposes by all of the Interior land management bureaus. An annual report on the accomplishments and expenditures of the program should be submitted no later than 90 days after the end of the fiscal year.

Recreation Resources Management. Within the amounts provided, there is an increase of \$1,000,000 for management of the National scenic and historic trails.

Energy and Minerals. The bill continues the same application for permits to drill (APD) fee as in fiscal year 2008, \$4,000 per APD, which is estimated to net \$36,400,000 during fiscal year 2009 to partially offset BLM administrative costs. In addition, the bill includes \$6,000,000 for Alaska legacy well remediation, no specific funds for gas hydrates research or North Slope science, and \$1,000,000 for oil shale sample shipment and storage in Colorado. The discretionary funding total for oil and gas management is \$79,478,000, which when added to the APD fee receipts, and the off-budget pilot offices funds, is a small increase over the total fiscal year 2008 oil and gas management funding.

Future budget justifications should clearly delineate how the Bureau is complying with section 713 of the Energy Independence and Security Act of 2007 dealing with inventories of carbon dioxide sequestration in Federal mineral leaseholds.

Realty Ownership and Management. Within the funds provided, there is an increase of \$750,000 for GIS/cadastral mapping in Utah.

Resource Protection and Law Enforcement. Within the amounts provided, there is an increase of \$5,100,000 for drug enforcement on public lands.

Hazardous Materials Management. Within the amounts provided, there is an increase of \$1,000,000 for activities related to southwest border problems.

Challenge Cost Share. The Bureau should not set aside a specific allocation for the National Landscape Conservation System as was proposed in the budget request.

National Monuments and Conservation Areas. The bill includes the various funding transfers proposed by the Bureau, and an increase of \$6,371,000 above the request, for a total of \$28,196,000 for the new National Monuments and Conservation Areas activity. Additional National Landscape Conservation System funding is included in the wilderness and recreation activities in this account, and in the Oregon and California Grant Lands account.

Healthy Lands Initiative. Within the amounts provided there is a total of \$7,797,000 for the Healthy Lands Initiative, including \$750,000 in soil, water and air management, \$2,586,000 in rangeland management, \$150,000 in forestry management, \$867,000 in riparian management, \$2,602,000 in wildlife management, \$292,000 in fisheries management, and \$550,000 in the threatened and endangered species activity.

National Fish and Wildlife Foundation. The bill includes \$3,000,000 to continue cost share activities as in the past, including \$1,917,000 in wildlife management, \$246,000 in fisheries management, \$246,000 in threatened and endangered species, \$345,000 in rangeland management, and \$246,000 in riparian management.

Other. The Bureau should retain its current level of support for the National Conservation Training Center; funds should be made available to the Center within 60 days of enactment.

CONSTRUCTION

Appropriation enacted, 2008	\$6,375,000
Budget estimate	4,476,000
Bill, 2009	6,590,000
Comparisons:	
Appropriations, 2008	+215,000
Budget estimate, 2009	+2,114,000

The bill includes the funds requested, plus an additional \$14,000 for architectural and engineering services, and \$1,500,000 for the California National Historic Trail visitor center in Nevada and \$600,000 for the King Range National Conservation Area, CA.

LAND ACQUISITION

Appropriation enacted, 2008	\$8,939,000
Budget estimate	4,475,000
Bill, 2009	14,775,000
Comparisons:	
Appropriations, 2008	+5,836,000
Budget estimate, 2009	+10,300,000

State	te Project Description	
	<u> </u>	
CA	Santa Rosa and San Jacinto NM	\$1,300,000
CA	Upper Sacramento River ACEC	2,200,000
CO	Arkansas River SRMA	2,200,000
ID	Henrys Lake ACEC	2,000,000
ID	Upper Snake/South Fork River ACEC/SRMA	500,000
MT	Meeteetsee Spires ACEC	1,000,000
OR	Cascade-Siskiyou National Monument	875,000
OR	Sandy River/Oregon NHT	1,350,000
	Subtotal, Line Item Projects	11,425,000
	Acquisition Management	1,850,000
	Inholdings, Emergencies, and Hardships	1,500,000
	Total, BLM Land Acquisition	\$14,775,000

(Nr

OREGON AND CALIFORNIA GRANT LANDS

Appropriation enacted, 2008	\$108,522,000
Budget estimate	108,253,000
Bill, 2009	109,949,000
Comparisons:	•
Appropriations, 2008	+1,427,000
Budget estimate, 2009	+1,696,000

The detailed allocation of funding by program, activity and subactivity is included in the table at the end of this section of the statement.

FOREST ECOSYSTEM HEALTH AND RECOVERY FUND

(REVOLVING FUND, SPECIAL ACCOUNT)

The bill includes language, as in the past, allowing funds made available in the Forest Ecosystem Health and Recovery Fund to be used for various forestry purposes including planning, preparing, implementing and monitoring salvage timber sales and forest ecosystem restoration activities.

RANGE IMPROVEMENTS

Appropriation enacted, 2008	\$10,000,000
Budget estimate	10,000,000
Bill, 2009	10,000,000
Comparisons:	
Appropriations, 2008	0
Budget estimate, 2009	0

The bill includes an indefinite appropriation of not less than \$10,000,000 to be derived from public lands receipts and Bankhead-Jones Farm Tenant Act lands grazing receipts. The bill retains this language as in previous years even though the Administration requested its deletion. Receipts are used for construction, purchase, and maintenance of range improvements, such as seeding, fence construction, weed control, water development, fish and wildlife habitat improvement, and planning and design of these projects.

SERVICE CHARGES, DEPOSITS, AND FORFEITURES

The bill includes an indefinite appropriation estimated to be \$27,990,000 for service charges, deposits, and forfeitures. The bill modifies the Administration request to continue the energy and minerals cost recovery program for oil and gas management activities. The Administration request originally estimated that \$34,000,000 would be generated within this account; instead, the bill, as in fiscal year 2008, leaves the cost recovery program in the Management of Lands and Resources appropriation.

MISCELLANEOUS TRUST FUNDS

Appropriation enacted, 2008 \$20,130,000 Budget estimate 20,130,000 Bill, 2009 20,130,000

Comparisons:

Appropriations, 2008 0 Budget estimate, 2009 0

The bill includes an indefinite appropriation estimated to be \$20,130,000, the budget request, for miscellaneous trust funds.

PAYMENT FROM PROCEEDS, SALE OF WATER

(RESCISSION)

Appropriation enacted, 2008 \$0
Budget estimate -46,000
Bill, 2009 -46,000
Comparisons:

Appropriations, 2008 -46,000 Budget estimate, 2009 0

The bill includes the Administration request that unobligated balances remaining in the account, a total of \$46,000, be permanently rescinded.

USE OF RECEIPTS FROM MINERAL LEASING ACTIVITIES ON CERTAIN NAVAL OIL SHALE RESERVES

(RESCISSION)

Appropriation enacted, 2008 \$0

Budget estimate -12,996,000 Bill, 2009 -12,996,000

Comparisons:

Appropriations, 2008 -12,996,000

Budget estimate, 2009

The bill includes the Administration request to rescind \$12,996,000 from the naval oil shale reserves, mineral leasing receipts account.

0

ADMINISTRATIVE PROVISIONS

The bill includes the administrative provisions as requested, and provides a technical change to the Bureau's authority to collect mining claim maintenance fees so that mining law administration can be supported with claim maintenance fees, as in the past.

UNITED STATES FISH AND WILDLIFE SERVICE

RESOURCE MANAGEMENT

Appropriation enacted, 2008	\$1,082,616,000
Budget estimate	1,068,886,000
Bill, 2009	1,140,962,000
Comparisons:	
Appropriations 2008	+58 346 000

Budget estimate, 2009

The detailed allocation of funding by program area and activity for the U.S. Fish and Wildlife Service account is included in the table at the end of this section of the statement.

+72,076,000

Ecological Services. -- Within the funds for the listing program there is \$10,458,000 for critical habitat and \$8,808,000 for listing. Within the funds for candidate conservation, there is \$250,000 for the sage grouse in Idaho. Within the funds for the recovery program, there is \$1,500,000 for endangered species grants with the National Fish and Wildlife Foundation, \$250,000 for the Lahontan cutthroat trout restoration and an increase of \$250,000 for wolf monitoring in western states.

Within habitat conservation, the bill includes the following distribution of funds:

Habitat Conservation	105,055,000
Partners for Fish and Wildlife	52,943,000
Conservation Planning Assistance	32,048,000
Coastal Programs	14,736,000
National Wetlands Inventory	5,328,000

Within the funds for the partners for fish and wildlife program, there is \$350,000 for invasive species management in Hawaii, \$350,000 for the Nevada Biodiversity Research and Conservation Initiative, and \$350,000 for the Natural Resources Economic Enterprises Program at Mississippi State University. There is also \$725,000 for new activities for bald and golden eagle protection.

National Wildlife Refuge System. -- Within the funds provided for the refuge system there is \$450,000 for the oceans and coastal frontiers initiative, increases of \$15,500,000 for wildlife and habitat management, \$1,000,000 for the invasive species program, and \$1,000,000 for the challenge cost share program. Within the increase provided for refuge system maintenance, \$2,185,000 is for annual maintenance, and \$1,199,000 is for maintenance support. The Service is directed to continue sparting grass eradication and control at Willapa Bay NWR.

Migratory Bird Management, Law Enforcement, and International Affairs. -- Within the funds provided for migratory birds, law enforcement and international programs, there is \$2,100,00 for the wild birds forever initiative, \$1,950,000 for activities under the North American Waterfowl Management Plan, \$960,000 for bald and golden eagle management programs, and \$150,000 for the Caddo Lake Ramsar Center. There is an increase of \$250,000 for the international wildlife trade program and a total program level of \$1,000,000 for the wildlife without borders program.

Fisheries. -- Within the funds provided for fisheries and aquatic resource conservation, there is \$500,000 for freshwater mussel recovery conducted at national fish hatcheries, and \$350,000 for sea otters and pacific marine mammals. A \$350,000 increase is provided for annual maintenance activities.

General. -- The Service is urged to continue ongoing priority conservation efforts for aplomado falcons, California condors, southern sea otters and eiders, brown bullhead catfish and snakehead fish. The Service is expected to be an integral part of the Department-wide effort to eradicate marijuana on public lands.

CONSTRUCTION

(INCLUDING RESCISSION OF FUNDS)

Appropriation enacted, 2008	\$33,162,000
Budget estimate	12,180,000
Bill, 2009	35,533,000

Comparison:

Appropriation, 2008	+2,371,00	0
Budget estimate, 2009	+23,353,00	0

	State	Project Description	Amount
Natio	onal Wild	life Refuge Projects:	
	AL	Cahaba River NWR P&D VC	\$300,000
-	CA	Don Edwards San Francisco Bay NWR - salt ponds	_4,000,000
	HI_	Kealia Pond NWR - P&D VCO	750,000
	WV	Ohio River Islands NWR – erosion control	800,000
	MD	Patuxent Research Refuge - safety reconstruction	3,000,000
	TN	Tennessee NWR - P&D VCO	800,000
	MS	Theodore Roosevelt NWR - P&D VC	600,000
	WA	Nisqually NWR – estuary restoration	750,000
Natio	onal Fish	Hatchery Projects:	
	AR	Mammoth Springs NFH - Complete VCO	1,750,000
	МО	Neosho NFH - Complete VCO	919,000
	wv	White Sulphur Springs - facilities & water supply	750,000

:	Other Project	is:	
	ML	Great Lakes Mass Marking	1,500,000
	WA	Gig Harbor Fish Passage	800,000
	_a WA	Red Wolf Breeding Facilities Relocation	870,000
NC)	WV	NCTC – telecommunications infrastructure and road paving	1,500,000
	Mult	OAS - survey aircraft	1,178,000
	Mult	Sustainable Energy Enhancements	2,000,000
	Mult	Visitor Facility Enhancements - NWRs and NFHs	3,000,000
		Subtotal, Line Item Projects	25,267,000
		Dam & Bridge Safety Inspections	1,350,000
•		Nationwide Engineering Services	8,970,000
		Rescission of anadromous fish balances	-54,000
		Total, FWS Construction	\$35,533,000

The Service should use the funds provided for sustainable energy enhancements at national wildlife refuges and national fish hatcheries to install alternative and renewable energy applications such as solar, wind, and geothermal energy. These should be small-scale projects that can be used as demonstration projects for the public and surrounding communities.

The Service is directed to name the visitor center at Theodore Roosevelt National Wildlife Refuge in Sharkey County, MS, the Holt Collier Visitor and Interpretative Center.

LAND ACQUISITION

Appropriation enacted, 2008	\$34,596,000
Budget estimate, 2009	10,171,000
Bill, 2009	42,455,000

Comparison:

Appropriation, 2008 +7,859,000 Budget estimate, 2009 +32,284,000

	State	Project Description	Amount
	AK	Alaska Maritime NWR	\$400,000
	CA	San Joaquin NWR	900,000
PA)	CT, NJ, NY	Highlands Conservation Act - easements	1,500,000
ייי די	FL	Crystal River NWR	1,500,000
	HI	James Campbell NWR	7,000,000
	IA	Driftless Area NWR	250,000
	IA, IL, MN, WI	Upper Mississippi River NFWR	500,000

	Total, FWS Acquisition	\$42,455,000	
	Inholdings, Emergencies, and Hardships	3,000,000	
	Exchanges	1,500,000	
	Cost Allocation Methodology	1,500,000	
	Acquisition Management	8,140,000]
			1
	Subtotal, Line Item Projects	28,315,000	1
	Delayed Project Savings	-1,000,000	1
WV	Ohio River Islands NWR	500,000	1
WV	Canaan Valley NWR	2,250,000	
VA	Rappahannock River Valley NWR	1,500,000	1
TX	Lower Rio Grande Valley NWR	500,000	
SD, ND	Dakota Tallgrass Prairie Wildlife Management Area	500,000	
RI	Rhode Island NWR Complex	700,000	1
NJ	Supawna Meadows NWR	1,500,000	1
NJ	Great Swamp NWR	750,000]
NH	Lake Umbagog NWR	1,000,000	1.
NE	Rainwater Basin WMA	500,000	1
MT	Rocky Mountain Front Conservation Area	1,000,000	
MN, IA	Northern Tallgrass Prairie NWR	500,000	1
MD	Blackwater NWR	1,000,000	1
MA, VT, NH, CT	Silvio Conte NWR	3,815,000	
KY	Clarks River NWR	750,000	
IN .	Patoka River NWR	500,000	

The Service is directed to submit the proposed allocation of the delayed project savings to the House and Senate Committees on Appropriations for approval.

COOPERATIVE ENDANGERED SPECIES CONSERVATION FUND

(INCLUDING RESCISSION OF FUNDS)

Appropriation enacted, 2008	\$73,831,000
Budget estimate	75,501,000
Bill, 2009	75,501,000
Comparisons:	•

Appropriations, 2008 +1,670,000 Budget estimate, 2009 0

The bill provides \$80,001,000, as requested, for the Cooperative Endangered Species Conservation Fund, which is partially offset by a \$4,500,000 rescission of unobligated balances from prior appropriations. A detailed allocation of funding by activity is included in the table at the end of this section of the statement.

NATIONAL WILDLIFE REFUGE FUND

Appropriation enacted, 2008 \$13,980,000
Budget estimate 10,811,000
Bill, 2009 14,100,000

Comparisons:

Appropriations, 2008 +120,000 Budget estimate, 2009 +3,289,000

The bill provides \$14,100,000 for payments to counties authorized by the National Wildlife Refuge Fund.

NORTH AMERICAN WETLANDS CONSERVATION FUND

Appropriation enacted, 2008 \$41,981,000

Budget estimate 42,647,000

Bill, 2009 42,647,000

Comparisons:

Appropriations, 2008 +666,000 Budget estimate, 2009 0

The bill provides \$42,647,000, as requested, for the North American Wetlands Conservation Fund. A detailed allocation of funding by activity is included in the table at the end of this section of the statement.

NEOTROPICAL MIGRATORY BIRD CONSERVATION

Appropriation enacted, 2008 \$4,430,000

Budget estimate 3,960,000

Bill, 2009 4,750,000

Comparisons:

Appropriations, 2008 +320,000

Appropriations, 2008 +320,000 Budget estimate, 2009 +790,000

The bill provides \$4,750,000 for Neotropical Migratory Bird Conservation.

MULTINATIONAL SPECIES CONSERVATION FUND

Appropriation enacted, 2008 \$7,875,000

Budget estimate 4,256,000

Bill, 2009 10,000,000

Comparisons:

Appropriations, 2008 +2,125,000

Budget estimate, 2009 +5,744,000

The bill provides \$10,000,000 for the Multinational Species Conservation Fund. A detailed allocation of funding by activity is included in the table at the end of this section of the statement.

STATE AND TRIBAL WILDLIFE GRANTS

Appropriation enacted, 2008 \$73,830,000 Budget estimate 73,830,000 Bill, 2009 75,000,000

Comparisons:

Appropriations, 2008 +1,170,000 Budget estimate, 2009 +1,170,000

The bill provides \$75,000,000 for State and Tribal Wildlife Grants.

WILDLIFE CONSERVATION AND APPRECIATION FUND

RESCISSION OF FUN

\$0 Appropriation enacted, 2008

-497.000 Budget estimate Bill, 2009 -497,000

Comparisons:

Appropriations, 2008 -497,000

Budget estimate, 2009

The bill rescinds \$497,000, as requested, from the Wildlife Conservation and Appreciation Fund.

NATIONAL PARK SERVICE

OPERATION OF THE NATIONAL PARK SYSTEM

Appropriation enacted, 2008 \$1,970,581,000 Budget estimate, 2009 2,131,529,000 Bill, 2009 2,131,529,000

Comparisons:

Appropriations, 2008 +160,948,000 0

Budget estimate, 2009

The detailed allocation of funding by program area and activity for the National Park Service account is included in the table at the end of this section of the statement. The amounts in this bill will support 20,923 full time equivalent (FTE) positions throughout the National Park Service, an increase of 622 FTE's over the number funded in 2008. This includes continuation of funding for the 3,000 new seasonal positions added in fiscal year 2008. Savings in personnel and contracting costs of \$9,855,000 compared to the request have been realized due to delayed enactment of the 2009 appropriations. In addition, the bill includes the following specific funding levels and directions:

Visitor Services. Within the amounts provided for visitor services, the bill assumes an increase of \$3,300,000 above the amounts requested in the President's budget for the National Park Service portion of an expanded law enforcement effort to eradicate drug production and related activities on public lands.

Park Support. The bill assumes funding of \$11,000,000 for the National Trail System, and \$1,750,000 for the Wild and Scenic Rivers. (program)

U.S. Park Police. The \$96,555,000 provided in the bill for the U.S. Park Police annual operations budget includes sufficient funding for two additional recruit classes during 2009. In addition the bill includes the \$2,000,000 for security costs associated with the 2009 Presidential Inauguration.

Gettysburg National Military Park (NMP). \$200,000 is provided to continue the restoration of historic battlefield landscaping at Gettysburg NMP.

National Mall Concerts. The bill includes funding to continue support for the National Mall concerts program at the fiscal year 2008 level.

Youth Conservation Corps (YCC) and Public Lands Corps (PLC). The bill includes not less than \$3,000,000 of funding in this account for projects to be carried out by the YCC program and not less than \$3,000,000 for projects carried out by the PLC. The Committees on Appropriations are fully supportive of these partnership programs, as well as similar partnership arrangements with the Student Conservation Association, and encourages expansion of these programs in 2009.

Special Resource Studies. The bill includes sufficient funding to carry out all special resource studies authorized by law during the 110th and previous Congresses.

Harpers Ferry NHP. The Committee on Appropriations appreciate the Service's efforts to commemorate the 150th anniversary of John Brown's raid on the arsenal at Harpers Ferry National Historical Park, and authorizet the use of up to \$300,000 to defray the costs of the extensive events that will surround the anniversary.

Traditional and Folk Arts Heritage Programs. The bill includes funding to continue National Park Service support of traditional and folk arts programs at parks whose mission includes preservation of these heritage traditions. The Committees are fully supportive of this important partnership program and encourage the National Park Service to expand its support of these programs in fiscal year 2009.

National'

(ital)

Haleakala. The Committees on Appropriations are aware and supportive of the potential development of an Advanced Technology Solar Telescope (ATST) within the Haleakala High Altitude Observatories site at the summit of Haleakala, Maui, Hawaii. As the proposed ATST construction site can only be accessed via a road through the Haleakala National Park, the Service is expected to work cooperatively with the National Science Foundation to effectuate the issuance of a Special Use Permit as soon as possible. In turn, the Foundation is expected to complete its analysis on the effects to service standards in a timely fashion so that the Service

can fully comply will all procedural requirements, with a goal of completing the permitting process within 150 days of enactment of this Act.

NATIONAL RECREATION AND PRESERVATION

Appropriation enacted, 2008	\$67,413,000
Budget estimate, 2009	45,488,000
Bill, 2009	59,684,000
Comparisons:	•
Appropriations, 2008	-7,729,000
Budget estimate, 2009	+14,196,000

The detailed allocation of funding by program area and activity for the National Recreation and Preservation account is included in the table at the end of this section of the statement. The bill also includes the following specific funding levels and directions:

Cultural Programs. The bill includes \$1,000,000 to initiate programmatic activities under the Japanese-American Confinement Sites Act (P.L. 109-441). The bill does not include \$1,000,000 requested to begin an inventory of historic properties requested in the President's budget.

Heritage Partnerships Program. The bill includes \$15,702,000 for the heritage partnerships program. This amount will fund all heritage partnerships authorized during the 110th Congress. Partnerships which received funding in fiscal year 2008 will be funded at the same level as they received last year. In addition, the agreement provides \$148,000 of planning funds for each of three newly authorized heritage partnerships. The House and Senate Committees on Appropriations are concerned that the number of authorized heritage partnership programs has expanded rapidly in recent years and many more proposals are pending action by the authorizing committees. The Committees are in agreement that the amount of funding available for this program is limited; and that expanded funding for new heritage areas should be funded principally by savings which occur when mature programs are graduated from Federal support. The National Park Service is directed to develop new guidelines for this program which require self-sufficiency plans for all heritage areas within a reasonable period of time. The adoption of a credible self-sufficiency plan, or satisfactory work towards development of such a plan, should be a condition of continued funding for all plans after fiscal year 2009.

Statutory and Contractual Aid. The bill includes \$5,600,000 for grants under the statutory and contractual aid program as follows:

State	Project Description	Amount
AL	National Voting Rights Interpretive Center	\$350,000
CA	Angel Island Immigration Center	1,250,000
CA	Yosemite Schools (P.L. 109-131)	400,000
DC	National Law Enforcement Memorial	500,000
HI	Native Hawaiian Culture & Arts Program	500,000
MD	Chesapeake Bay Gateways	1,000,000
MI	River Raisin War of 1812 Battlefield	350,000

bill

NH Lamprey Wild & Scenic River 200,000

NY Hudson-Fulton-Champlain 400th 750,000

UT Crossroads of the West Historic District 300,000

Subtotal, Line Item Projects

\$5,600,000

HISTORIC PRESERVATION FUND

(INCLUDING TRANSFERS AND RESCISSION OF FUNDS)

Appropriation enacted, 2008	\$70,385,000
Budget estimate, 2009	66,142,000
Bill, 2009	68,984,000
Comparisons:	•
Appropriations, 2008	-1,401,000
Budget estimate, 2009	+2,842,000

The bill includes a direct appropriation of \$69,500,000 for the Historic Preservation Fund, offset by rescission of \$516,000 of prior year unobligated funding within this account. The detailed allocation of funding by program area and activity is included in the table at the end of this section of the statement. The bill also includes the following specific funding levels and directions:

Program Reductions. The bill does not include \$10,000,000 requested in this account for the Preserve America program or \$2,000,000 requested to initiate an inventory of historic properties. The Committees on Appropriations believe that future funding for the Preserve America program should be deferred pending a full evaluation of the effectiveness of the program in meeting national heritage tourism needs.

Save America's Treasures. The bill includes \$20,000,000 for the Save America's Treasures program and allocates \$10,000,000 of this amount to the following projects:

State	Project Description	Amount
AL	Fort Morgan, Gulf Shores	\$150,000
_AL	Historic Blakely Park Spanish Fort	50,000
AL	Historic Jackson Jefferson Franklin Home	100,000
AL	Historic Peterson Hall	150,000
AL	Magnolia Grove, Greensboro	350,000
AZ	Glendale Historic Entryway	200,000
CA	Mission San Carlos, Carmel	650,000
CA	Shipyard 3 Historic District	150,000
CO	Hutchinson Ranch House, Salida	260,000
GA	1925 Coach Stop, Savannah	300,000
HI	Royal Mausoleum / Mauna Ala, Honolulu	300,000
ΙA	Salisbury House, Des Moines	400,000
_ID	Rexburg Historic Westwood Theater	150,000
IL	Loyola University, Mundelein	200,000

IN	Bass Mansion, Fort Wayne	100,000
KY	Liberty Hall National Historic Landmark	150,000
LA	Julius Freyhan High School, St. Francisville	250,000
MA	Historic Deerfield, Ashley Barn	150,000
MD	Jefferson Patterson House	150,000
MD	Uncle Tom's Cabin Historic Site	100,000
MI	Point Betsie Lighthouse, Frankfort	225,000
MN	Schubert Performing Arts Ctr., Minneapolis	240,000
MS	Hawkins Field, Jackson	350,000
MS	West Point Historic Post Office, West Point	100,000
MT	Historic Havre U.S. Post Office and Federal Courthouse	100,000
NJ	Cape May Point World War II Tower	100,000
NV	St. Augustine Church, Austin	150,000
NY	Denison-White Mansion	150,000
NY	Parish Mansion, Ogdensburg	150,000
NY	Village Hall, Waverly	150,000
NY	WPA Mural Conservation, Harlem Hospital	150,000
ÖН	Five Oaks Building, Massillon	125,000
ОН	Kinsman House, Warren	150,000
ОН	Rankin House State Memorial	150,000
PA	African American Art Museum, Historic Archives	150,000
PA	Historic Mishler Theatre	150,000
_PA	State Theatre Historic Facade	175,000
PA	Titusville Historic District	75,000
RI	Lederer Theater, Providence	250,000
sc	Georgetown Old Market	150,000
SC	Williamsburg County Courthouse	171,000
SC_	Winnsboro Historic Clock Building	175,000
SD	Days of '76 Museum (artifacts), Deadwood	150,000
TN	Cannon County Courthouse	100,000
TN	Tennessee State Museum	400,000
TX	Comal County Courthouse	150,000
TX	Houston Ideson Library	300,000
TX	Layland Carnegie Library, Cleborne	150,000
_VA	Historic Battersea Home	150,000
VA	Historic Huntley Estate, Alexandria	100,000
VT	Historic Chafee Arts Center	84,000
WA	Mason County Courthouse Restoration	200,000
WI	Medford Carnegie Library	45,000
WV	Fisherman's Hall, Charles Town	125,000
WV	Wheeling B&O Railroad Station	150,000
	Subtotal, Line Item Projects	\$10,000,000

CONSTRUCTION

(INCLUDING RESCISSION OF FUNDS)

Appropriation enacted, 2008 \$218,522,000 Budget estimate, 2009 172,459,000 Bill, 2009 232,521,000

Comparisons:

Appropriations, 2008 +13,999,000 +60,699,000 (+60,002,000)

The detailed allocation of funding by program area and activity for the Construction account is included in the table at the end of this section of the statement. The bill also includes the following specific funding levels and directions:

Everglades. The bill includes \$60,000,000 for the Modified Waters Deliveries Project at Everglades National Park. This includes \$50,000,000 requested in the President's Budget for the Corps of Engineers. This funding level will allow construction of the first Tamiami Trail bridge to proceed expeditiously. The House and Senate Committees on Appropriations recognize, however, that this bridge is just a first step. As the next step in this critical restoration effort, the Secretary of the Interior, acting through the National Park Service, is directed to immediately evaluate the feasibility of additional bridge length, including a continuous bridge, or additional bridges or some combination thereof, for the Tamiami Trail (U.S. Highway 41) to restore more natural water flow to Everglades National Park and Florida Bay. The feasibility study and the recommendation of the Secretary should be submitted to the Congress no later than 12 months from the date of enactment of this Act. Language is included in the bill directing that this study be completed.

Line Item Construction. The agreement allocates funding for line item construction projects and activities as follows:

State	Project Description	Amount
AK	Denali National Park	\$2,560,000
CA	California National Parks (mines)	680,000
CA	Golden Gate National Recreation Area (Pt Bonita)	1,600,000
CA	Joshua Tree National Park Visitor Center	300,000
CA	Manzanar National Historic Site (barracks)	900,000
CA	Redwoods National Park	5,481,000
CA	Yosemite National Park (tunnel)	800,000
CO	Rocky Mountain National Park	1,270,000
DC	National Mall (Jefferson Memorial)	10,000,000
FL	Everglades National Park	60,000,000
KY	Abraham Lincoln Birthplace NHS	1,596,000
MA	Boston Harbor Islands (NRA) Pavilion	5,000,000
MA	Boston National Historical Park	3,913,000
МО	Jefferson National Expansion Memorial (riverfront bridge)	1,500,000

NC	Blue Ridge Parkway	7,097,000
NC	Cape Hatteras National Seashore	3,090,000
NC	Ft Raleigh National Historical Site	7,213,000
NM	Bandelier National Monument	3,178,000
NY	Castle William Gateway NRA	1,350,000
NY	Vanderbilt Mansion NHS	2,547,000
ОН	Cuyahoga Valley National Park	1,000,000
PA	Flight 93 National Memorial	1,200,000
PA	Valley Forge National Park, Welcome Center	1,000,000
TN	Great Smokey Mountains Nat'l Park (p/d storage)	90,000
TN	Moccasin Bend National Archeological District	500,000
TX	Big Bend National Park	4,860,000
UT	Canyonlands National Park	784,000
UT	Utah Public Land Artifact Pres. Act	1,000,000
VA	Booker T Washington NM	500,000
VA	Jones Point Lighthouse, GW Parkway	640,000
VA	Roosevelt Island Improvements, GW Parkway	250,000
WA	Olympic National Park (Elwha)	20,000,000
WI	Apostle Island Lighthouse Restoration	5,000,000
WI	Ice Age National Scenic Trail	125,000
WV	New River Gorge National River	2,600,000
	Savings from performance contracting	-401,000
	Use of prior year balances	-10,000,000
	Subtotal, Line Item Projects	\$149,223,000

Bill language. The bill includes language permitting the National Park Service to enter into a single procurement contract for construction work at the Jefferson Memorial in Washington, D.C. The bill also includes language authorizing a grant to the St. Louis Metropolitan Park and Recreation District for the purpose of planning and constructing a pedestrian bridge to provide safe visitor access to the Jefferson National Expansion Memorial Arch.

LAND AND WATER CONSERVATION FUND

(RESCISSION)

Appropriation enacted, 2008	-\$30,000,000
Budget estimate	-\$30,000,000
Bill, 2009	-\$30,000,000
Comparisons:	
Appropriations, 2008	0

Budget estimate, 2009

The bill rescinds \$30,000,000, as in previous years, in annual contract authority provided by 16 U.S.C. 461—10a. This authority has not been used in years, and there are no plans to use it in fiscal year 2009.

LAND ACQUISITION AND STATE ASSISTANCE

(INCLUDING RESCISSION OF FUNDS)

Appropriation enacted, 2008

\$68,977,000

Budget estimate

20,832,000

Bill, 2009

64,190,000

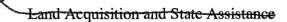
Comparisons:

Appropriations, 2008

-4,787,000

Budget estimate, 2009

+43,358,000



Land A	cquisition:	
State	Project Description	Amount
CA	Golden Gate National Recreation Area - Rancho Corral de Tierra	\$4,000,000
CA	Whiskeytown NRA	460,000
ID_	Minidoka NHS	350,000
KY/TN	Cumberland Gap NHP - Fern Lake	1,150,000
MA	Cape Cod National Seashore	1,750,000
ME	Acadia National Park	750,000
MI	Sleeping Bear Dunes National Lakeshore	500,000
Muit.	Civil War Battlefield Preservation Grants	4,000,000
NC	Guilford Courthouse NMP	828,000
NH	Appalachian National Scenic Trail	1,375,000
NM	El Malpais National Monument	150,000
PA	Gettysburg NMP	2,215,000
PA/NJ	Delaware Water Gap	1,000,000
SC	Congaree NP	2,690,000
TX	Big Thicket National Preserve	1,000,000
VA	Shenandoah Valley Battlefields Historic District	1,985,000
VI	Virgin Islands National Park - Maho Bay	2,250,000
WA	Lake Chelan NRA	900,000
WA	Mt. Rainier National Park - Carbon River Gateway	1,807,000
WI	Ice Age National Scenic Trail	1,000,000
WV	Gauley River National Recreation Area	780,000
WV	Harpers Ferry NHP	2,000,000
WV	New River Gorge National River	500,000
-	Delayed Project Savings	-2,500,000
	Subtotal, Line Item Projects	30,940,000
-	<u> </u>	0.0=0.00=
	Acquisition Management	9,250,000
	Inholdings	2,500,000
<u> </u>	Emergencies, and Hardships	2,500,000
	Total, NPS Land Acquisition	\$45,190,000

Assistance to States:	Amount
Stateside conservation grants	\$19,000,000
Administrative expenses	1,000,000
Sub-total, NPS Assistance to States	20,000,000
Rescission of prior year balances	
Total, NPS Assistance to States	\$19,000,000

The Service is directed to submit the proposed allocation of the delayed project savings to the House and Senate Committees on Appropriations for approval.

URBAN PARKS AND RECREATION

Appropriation enacted, 2008

\$0

Budget estimate

-\$1,300,000

Bill, 2009

-1,300,000

Comparisons:

Appropriations, 2008

-1,300,000

Budget estimate, 2009

The bill rescinds \$1,300,000, as requested, from prior year balances in the Urban Parks and Recreation Fund.

ADMINISTRATIVE PROVISIONS

The bill continues administrative provisions applicable to the National Park Service and adds two new provisions. The first new provision provides for the retention for administrative purposes of up to 3 percent of new funding for state Land and Water Conservation Fund grants authorized by Public Law 109-432. The second new proviso extends the authorization for the National Park Service Advisory Board for one year.

UNITED STATES GEOLOGICAL SURVEY

SURVEYS, INVESTIGATIONS, AND RESEARCH

Appropriation enacted, 2008 \$1,006,480,000 Budget estimate 968,516,000 Bill, 2009 1,043,803,000

Comparisons:

Appropriations, 2008 +37,323,000 Budget estimate, 2009 +75,287,000

The detailed allocation of funding by program, activity and subactivity is included in the table at the end of this section of the statement. The bill includes the proposed global change research technical adjustments which move funds from several activities into the global change activity.

The proposed reductions for travel are not included for any activity. In addition, the bill also includes the following specific funding levels and directions:

Geographic Research and Remote Sensing. The bill includes \$1,000,000 for the national cooperative geographic information system mapping program but does not include the funding increase requested for the national land imaging program. The bill includes the requested reduction for geographic research and the transfer of priority ecosystems science funding to biological research. The bill fully funds the budget request of \$24,150,000 for the Landsat Data Continuity Mission and \$16,000,000 to continue the Landsat 5/7 program. Satellite development and launch costs associated with future US Geological Survey (USGS) land remote sensing operations should not be transferred from the National Aeronautics and Space Administration (NASA) to the Department of the Interior (DOI). These are functions that are not a component of current DOI operations but clearly fall within NASA's jurisdiction. Until a new plan for future land imaging and remote sensing coordination is drawn up that evaluates how satellite development, launch and operations should be funded, DOI should not undertake any action that attempts to assume the funding responsibilities that have traditionally been a part of the NASA budget.

Geologic Hazards Assessments. The bill includes \$3,000,000 for the earthquakes portion of the multi-hazards initiative and \$500,000 for the one-time costs of seismological equipment at the Arkansas Seismological Observatory, but the requested reduction for earthquake grants is not included. There is a general increase of \$2,000,000 for volcano hazards research. The Survey should evaluate ongoing needs for important volcano research and monitoring in active areas, such as Hawaii, Yellowstone, the Cascades and Alaska, where the USGS maintains observatories. The bill also includes a \$1,500,000 increase for the global seismographic network.

Geologic Landscapes and Coastal Assessments. The bill does not include the funds requested for the water census. The Administration should revisit that issue and consider resubmitting a more integrated program request in the next budget cycle. The bill moves funds for priority ecosystems science from earth surface dynamics to biological research as requested, and provides \$750,000 for Great Lakes region geological mapping within the National cooperative geologic mapping subactivity. The bill includes \$3,000,000 for extended continental shelf mapping in the Arctic Ocean, a total of \$1,000,000 for the ocean action plan coastal geology effort, and \$500,000 for California sea floor mapping.

Geologic Resources Assessments. The bill provides the fiscal year 2008 funding level for the minerals resources activities and assessments and includes \$650,000 to initiate a minerals resource assessment of federal lands in Nye County, Nevada, in collaboration with the University of Nevada, Las Vegas and the Nevada Bureau of Mines and Geology. The Survey's April 2008 petroleum resource assessment of the Bakken Formation was an important benchmark to further our nation's energy security. The Survey is strongly encouraged to expedite its efforts to conduct further applicable assessments or make additional data publicly available that can demonstrate the full range of energy resources in the stratigraphic sequences surrounding the Bakken Formation.

Ground Water Resources. The bill does not provide funding for the Water for America initiative but it does include a \$500,000 general increase and \$900,000 for San Diego, CA, aquifer mapping. Although funding is not provided for new aspects of the Water for America initiative,

the importance of this work is recognized and future budgets should consider a more integrated program request for this work.

National Water Quality Assessment. The bill does not include the large reduction requested for this vital program.

Toxic Substances Hydrology. As requested, the bill transfers funds for priority ecosystems science to the biological research program. In disagreement with the budget request, the bill continues funding for amphibian research and monitoring but moves that amount to biological research where the work will be accomplished.

Hydrologic Research & Development. The bill provides \$270,000 to continue the Hood Canal, WA dissolved oxygen study, \$295,000 to maintain the San Pedro River partnership, AZ, \$400,000 for the Long Term Estuary Assessment Group LA, and \$500,000 to continue work on the US-Mexico Transboundary Aquifer Assessment act.

National Streamflow Information Program. The bill does not include funds for the Water for America initiative but does include a general increase of \$2,000,000 for the stream gage program.

Hydrologic Networks and Analysis. The bill maintains the fiscal year 2008 funding level for the ocean action plan in this subactivity, provides \$497,000 to continue the Lake Champlain basin toxic materials study and \$500,000 to maintain Hawaii water resources monitoring activities. The Survey is encouraged to evaluate the need for selenium studies in Colorado and, to the extent possible, incorporate that work into other ongoing hydrologic research in the area.

Biological Research. The bill includes the following: a total of \$750,000 for the Healthy Lands Initiative; the requested funds for priority ecosystems science; the fiscal year 2008 level for Pacific Northwest forest biology; \$650,000 for contaminant and endocrine biology research; \$200,000 for the science excellence program with the Fish and Wildlife Service; \$500,000 to maintain the San Francisco, CA salt ponds restoration science; \$800,000 to maintain the Leetown, WV molecular biology effort; \$750,000 to maintain amphibian research and monitoring; a \$1,000,000 increase for Great Lakes biological sciences; and a total of \$5,000,000 for National Biological Information Infrastructure. The Survey is encouraged to provide full support for the southern sea otter science and monitoring effort.

Facilities. The bill provides the budget request, plus an additional \$4,000,000 for the deferred maintenance and capital improvement activity to continue the on-going project begun last year.

Global Climate Change Research. The bill includes all of the internal funding transfers recommended by the Survey in order to establish this new budget activity, and an increase of \$16,045,000 above the total request. Within the amounts provided, \$10,000,000 is for the National Global Warming and Wildlife Science Center and at least \$3,000,000 is to implement required geological and biological carbon sequestration studies as required by sections 711, 712 and 714 of the Energy Independence and Security Act of 2007.

The National Global Warming and Wildlife Science Center funding includes \$2,500,000 to complete establishment of the Center. Additionally, the funding allows the Center to develop mechanisms that will ensure that it is responsive to the research and management needs of Federal and State agencies regarding the impacts of global warming on fish, wildlife, plants and ecological processes and the mechanisms for adaptation to, mitigation of, or prevention of those impacts. The recommendation also includes \$7,500,000 for the Center to fund research projects, including use of external and independent scientific peer review, to address the needs of resource

21

management agencies and the American public through greatly accelerated global warming research and through development of decision support tools.

The Secretary, with the assistance of the USGS National Climate Change and Wildlife Science Center and a science advisory board, including members recommended by the National Academy of Sciences, should initiate development of a national strategy to assist fish, wildlife, plants, and associated ecological processes in becoming more resilient, adapting to, and surviving the impacts of climate change. In developing this national framework for flora and fauna conservation in a changing climate, the Secretary should consult with other Federal agencies, State fish, wildlife and conservation data agencies, Territories, Tribes, scientists, and stakeholders, and the Secretary should provide the public with notice and opportunity for comment.

MINERALS MANAGEMENT SERVICE

ROYALTY AND OFFSHORE MINERALS MANAGEMENT

Appropriation enacted, 2008	\$154,750,000
Budget estimate	154,270,000
Bill, 2009	157,373,000
Comparisons:	
Appropriations, 2008	+2,623,000
Budget estimate, 2009	+3,103,000

The detailed allocation of funding by program and activity is included in the table at the end of this section of the statement. The bill incorporates the requested increases for the leasing and environmental, resource and evaluation, regulatory, compliance and asset management, and revenue and operations programs. These increases are largely offset by savings from the delays in the OCS-connect project. The proposed reductions for travel are not included for any activity. In addition, the bill also includes the following specific funding levels and directions:

Leasing and Environmental Program. The bill includes an increase of \$1,000,000 above the request to support the alternative energy program.

Resource Evaluation. The bill includes \$900,000 to continue the Center for Marine Resources and Environmental Technology project, MS.

General Support Services. The bill does not include the requested decrease of \$98,000 for the IDEAS program.

OIL SPILL RESEARCH

Appropriation enacted, 2008	\$6,303,000
Budget estimate	6,123,000
Bill, 2009	6,303,000

Comparisons:

Appropriations, 2008 0 Budget estimate, 2009 +180,000

The bill includes \$6,303,000, as requested, for oil spill research.

ADMINISTRATIVE PROVISIONS

The bill continues language from the fiscal year 2008 enacted bill on a legislative matter requested by the Administration, which deducts 2 percent of State royalties to help cover Federal administrative costs, resulting in a \$47,000,000 scoring credit for the bill.

OFFICE OF SURFACE MINING RECLAMATION AND ENFORCEMENT

REGULATION AND TECHNOLOGY

Appropriation enacted, 2008	\$118,362,000
Budget estimate	118,352,000
Bill, 2009	120,156,000
Comparisons:	,
Appropriations, 2008	+1,794,000
Budget estimate, 2009	+1,804,000

The detailed allocation of funding by program and activity is included in the table at the end of this section of the statement. The bill includes an increase of \$1,000,000 in environmental protection to assist the State regulatory programs.

ABANDONED MINE RECLAMATION FUND

(INCLUDING RESCISSION OF FUNDS)

Appropriation enacted, 2008	\$51,951,000
Budget estimate	30,811,000
Bill, 2009	44,446,000
Comparisons:	
Appropriations, 2008	-7,505,000
Budget estimate, 2009	+13,635,000

The detailed allocation of funding by program and activity is included in the table at the end of this section of the statement. The bill provides the requested increases and offsets them with a rescission of \$8,500,000 in unobligated balances from prior appropriations. In addition, the bill makes permanent the authority previously given annually for the State of Maryland to set aside the greater of \$1,000,000 or 10 percent of the total of the grants made available to the State for certain acid mine drainage abatement and treatment activities. The Surface Mining Control and Reclamation Act Amendment Act of 2006 did not provide a funding source for state emergency programs, therefore, the Administration request to discontinue funding for this important program is denied.

BUREAU OF INDIAN AFFAIRS

OPERATION OF INDIAN PROGRAMS

(INCLUDING TRANSFER OF FUNDS)

The detailed allocation of funding by program area and activity for the Bureau of Indian Affairs, Operation of Indian Programs, is included in the table at the end of this section of the statement.

Tribal Government. -- Within the funds for tribal government, there is \$5,000,000 to partially restore the welfare assistance program and \$263,000 to restore Western Shoshone Claims program.

Trust – Natural Resource Management. -- Within the funds for trust resource management, rights protection, there is \$1,713,000 for the Western-Washington Timber-Fish-Wildlife program. Within the funds for Tribal Management Development, there is \$1,000,000 for the inter-tribal bison cooperative, and \$345,000 for Lake Roosevelt law enforcement. Within the funds for Fish, Wildlife and Parks, there is a \$360,000 increase for the general program and \$500,000 for fish hatcheries.

Education. -- The Bill includes the following distribution of funds within Indian Education:

ISEP (formula funds)	\$375,000,000
Student Transportation	50,500,000
Early Childhood Development (FACE)	15,223,000
Early Childhood Development (FACE)	13,782,000 (13,797,000)
Tribal Colleges and Universities	59,321,000
Scholarships and Adult Education	29,663,000
Tribal Technical Colleges	6,000,000

The funds provided for tribal technical colleges are for the Navajo Technical College, \$2,000,000, and the United Tribes Technical College, \$4,000,000.

Public Safety and Justice. -- The Bill includes the following distribution of funds within Public Safety and Justice, Law Enforcement:

Criminal Investigation. Tribal LE and Special Investigations. Indian Police Academy.	15,423,000 (15,022,000)
	<u>(25000)000</u>

Within the funds for criminal investigation, there is an increase of \$35,000,000 for tribal law enforcement in Indian country to be targeted to addressing the problem of domestic violence, particularly violence against women, combating substance abuse, and engaging in community policing. There are epidemic levels of sexual violence against Native American and Alaska Native women in Indian Country, and this funding should begin to provide the necessary resources to support a coordinated response. The Bureau is directed to do the following:

- Partner with the Indian Health Service, community advocates, and tribal leaders to establish clear standards of practice and standardized protocols for responding to domestic violence and sexual assaults.
- Provide training programs that develop culturally sensitive protocols for officers in the field who are most often the first to respond to incidences of domestic violence and sexual assault as well as protocols for the collection and preservation of evidence for prosecution.
- Work with the Federal Bureau of Investigation and the United States Attorney's Office to
 establish clear guidelines for the reporting of crimes and establishing evidentiary chains
 of command to maximize prosecutions.
- Work with Tribes, States, and local governments to clearly delineate jurisdictional responsibilities and protocols associated with reporting, responding to, and prosecuting these crimes.

Community and Economic Development. -- Within the funds for Community and Economic Development, there is \$11,864,000 for job placement and training programs, \$3,893,000 for economic development, which includes \$400,000 for the ironworkers training program and \$26,046,000 for road maintenance.

CONSTRUCTION

(INCLUDING TRANSFER OF FUNDS)

Appropriation enacted, 2008 \$203,754,000 Budget estimate 173,261,000 Bill, 2009 217,688,000 Comparisons:

Appropriations, 2008 +13,934,000 Budget estimate, 2009 +44,427,000

The detailed allocation of funding by program area and activity for the Bureau of Indian Affairs, Construction, is included in the table at the end of this section of the statement.

Education. -- Within the funds for Education Construction, there is \$5,445,000 for employee housing, and \$84,974,000 for facility improvement and repair. The increased funds within employee housing are to be used for new and existing housing needs in remote areas to promote recruitment and retention of teachers and other vital educational staff.

Public Safety and Justice. -- Within the funds for Public Safety and Justice Construction, there is \$21,500,000 for detention center replacement, \$3,500,000 for employee housing, and \$10,941,000 for facilities improvement and repair. The increased funds for employee housing are to be used for new and existing housing needs in remote areas to promote recruitment and retention of law enforcement officers.

Resource Management. -- Within the funds for Resource Management Construction, there is \$2,000,000 for mitigation of uranium contamination on the Navajo and Hopi reservations.

INDIAN LAND AND WATER CLAIMS SETTLEMENTS AND MISCELLANEOUS PAYMENTS TO INDIANS

Appropriation enacted, 2008	\$33,538,000
Budget estimate	21,627,000
Bill, 2009	21,627,000
Comparisons:	
Appropriations, 2008	-11,911,000
Budget estimate, 2009	0

The detailed allocation of funding by program area and activity for the Bureau of Indian Affairs, Indian Land and Water Claims Settlements and Miscellaneous Payments to Indians, is included in the table at the end of this section of the statement.

INDIAN GUARANTEED LOAN PROGRAM ACCOUNT

Appropriation enacted, 2008	\$6,178,000
Budget estimate	8,186,000
Bill, 2009	8,186,000
Comparisons:	

Appropriations, 2008 +2,008,000 Budget estimate, 2009

The bill provides \$8,186,000, as requested, for the Indian Guaranteed Loan Program Account.

DEPARTMENTAL OFFICES

OFFICE OF THE SECRETARY

SALARIES AND EXPENSES

Appropriation enacted, 2008	\$ 99,573,000
Budget estimate	105,895,000
Bill, 2009	107,264,000
Comparisons:	
Appropriations, 2008	+7,691,000
Budget estimate, 2009	+1,369,000

The detailed allocation of funding by program and activity is included in the table at the end of this section of the statement. Within the funds provided, the bill includes \$1,000,000 to provide administrative support for the commission to study the potential creation of the National Museum of the American Latino, as authorized, \$269,000 to assist the Department's efforts to eradicate drugs on public lands, and a \$100,000 general increase.

Workforce planning. The Department of the Interior is a highly staff intensive agency employing approximately 70,000 people. This staff is distributed throughout eight major bureaus and numerous other offices. The Committees on Appropriations are concerned that workforce plans for the Department are in many cases outdated and that no comprehensive review of appropriate staffing needs for the future has been undertaken. The Committees request that the Government Accountability Office conduct a review of existing workforce planning processes throughout the Department of the Interior and make recommendations for changes in these processes based on appropriate best-practices models used by other federal agencies. The Committees request this report be submitted by July 31, 2009.

MANAGEMENT OF FEDERAL LANDS FOR SUBSISTENCE USES (RESCISSION)

Appropriation enacted, 2008 \$0

Budget estimate -108,000 Bill, 2009 -108,000

Comparisons:

Appropriations, 2008 -108,000 Budget estimate, 2009 0

The bill includes the Administration request that unobligated balances remaining in the account, a total of \$108,000 be permanently rescinded.

INSULAR AFFAIRS

ASSISTANCE TO TERRITORIES

Appropriation enacted, 2008 \$77,819,000
Budget estimate 75,054,000
Bill, 2009 78,665,000

Comparisons:

Appropriations, 2008 +846,000 Budget estimate, 2009 +3,611,000

The detailed allocation of funding by program and activity is included in the table at the end of this section of the statement. The technical assistance program continues previous projects as follows: \$1,000,000 for the Marshall Islands four atoll health care program; \$850,000 for the Prior Services Trust Fund; \$320,000 for judicial and court education; \$750,000 for the Commonwealth of the Northern Mariana Islands population and workforce survey; and an increase of \$200,000 for Insular student educational travel. The Secretary should consider using some of the funding increase to staff an office in Guam to help deal with the upcoming military build-up and other Guam issues.

COMPACT OF FREE ASSOCIATION

Appropriation enacted, 2008 \$5,310,000
Budget estimate 4,818,000
Bill, 2009 5,318,000

Comparisons:

Appropriations, 2008 +8,000 Budget estimate, 2009 +500,000

The detailed allocation of funding by program is included in the table at the end of this section of the statement.

OFFICE OF THE SOLICITOR

SALARIES AND EXPENSES

Appropriation enacted, 2008	\$58,326,000
Budget estimate	62,050,000
Bill, 2009	62,050,000
Comparisons:	
Appropriations, 2008	+3,724,000

Budget estimate, 2009

The bill provides the funding requested; the detailed allocation of funding by activity is included in the table at the end of this section of the statement.

OFFICE OF INSPECTOR GENERAL

SALARIES AND EXPENSES

Appropriation enacted, 2008	\$43,877,000
Budget estimate	44,823,000
Bill, 2009	45,953,000
Comparisons:	•
Appropriations, 2008	+2,076,000
Budget estimate, 2009	+1,130,000

The detailed allocation of funding by is included in the table at the end of this section of the statement. Within the amounts provided, \$1,000,000 has been added beyond the request to increase auditing and oversight capabilities as it relates to energy related financial activities of the Department.

OFFICE OF THE SPECIAL TRUSTEE FOR AMERICAN INDIANS

FEDERAL TRUST PROGRAMS

(INCLUDING TRANSFER OF FUNDS)

Appropriation enacted, 2008	\$179,487,000
Budget estimate	181,648,000
Bill, 2009	181,648,000
Comparisons:	
Appropriations, 2008	+2,161,000
Budget estimate, 2009	0

The bill provides \$181,648,000, as requested, for the Office of Special Trustee for American Indians, Federal Trust Programs.

INDIAN LAND CONSOLIDATION

Appropriation enacted, 2008 \$9,844,000
Budget estimate 0
Bill, 2009 0
Comparisons:
Appropriations, 2008 -9,844,000
Budget estimate, 2009 0

The bill accepts the Administration's request to not provide funding for Indian Land Consolidation.

DEPARTMENT-WIDE PROGRAMS

WILDLAND FIRE MANAGEMENT

(INCLUDING TRANSFERS OF FUNDS)

Appropriation enacted, 2008	\$808,072,000	
Budget estimate	850,143,000	•
Bill, 2009	859,453,000	
Comparisons:	and the second	approximation and the second
Appropriations, 2008	(51,381,000	The state of the s
Budget estimate, 2009	+9,310,000	

The detailed allocation of funding by program and activity is included in the table at the end of this section of the statement. The bill includes funding for wildfire suppression at the ten-year average suppression cost. The bill does not provide the requested decreases for the preparedness program; the increased funds for preparedness are for fixed costs. Burned area rehabilitation funding has been reduced by \$4,600,000 because the Native Plant Materials Development Program has been moved to the BLM.

The Department and the Forest Service must work together, along with State and other partners, to maintain sufficient readiness with the preparedness program. The Department should do its utmost to maintain wildfire suppression capability at least at the same levels as in fiscal years 2007 and 2008. The Department should immediately notify the Committees on Appropriations if it appears that funding shortfalls may limit needed firefighting capacity.

It is imperative that both departments expedite development of the fire program analysis system in order to justify further investment beyond the current fiscal year.

(deployment

The Department of the Interior and the Forest Service should continue reports required by the Committees on Appropriations previously and examine, using independent panels, any individual wildfire incident which results in expenses greater than \$10,000,000.

PAYMENTS IN LIEU OF TAXES

Appropriation enacted, 2008 \$228,901,000
Budget estimate 195,000,000
Bill, 2009 0
Comparisons:

Appropriations, 2008 -228,901,000 Budget estimate, 2009 -195,000,000

The Payments in Lieu of Taxes (PILT) program is now fully funded with mandatory funds, so no funding is provided in this bill. The Emergency Economic Stabilization Act of 2008 (Public Law 110-343) provided that the total, discretionary plus mandatory PILT payments were \$367,226,525 in fiscal year 2008, and that mandatory payments of approximately \$376,000,000 will be made for PILT in fiscal year 2009. The bill also includes language under the Office of the Secretary heading continuing past practices, which allows the use of \$400,000 of the PILT funds for PILT administration, and preventing payments to counties which would receive less than \$100.

CENTRAL HAZARDOUS MATERIALS FUND

Appropriation enacted, 2008 \$ 9,799,000

Budget estimate 10,148,000

Bill, 2009 10,148,000

Comparisons:

Appropriations, 2008 +349,000

Appropriations, 2008 +349,000 Budget estimate, 2009 0

The bill provides \$10,148,000, as requested, for the Central Hazardous Materials Fund.

NATURAL RESOURCE DAMAGE ASSESSMENT AND RESTORATION

NATURAL RESOURCE DAMAGE ASSESSMENT FUND

Appropriation enacted, 2008 \$6,202,000

Budget estimate 6,338,000

Bill, 2009 6,338,000

Comparisons:

Appropriations, 2008 +136,000 Budget estimate, 2009 0

The bill provides \$6,338,000, as requested, for the Natural Resource Damage Assessment Fund. The detailed allocation of funding by activity is included in the table at the end of this section of the statement.

WORKING CAPITAL FUND

Appropriation enacted, 2008	\$40,092,000
Budget estimate	73,435,000
Bill, 2009	73,435,000
Comparisons:	
Appropriations, 2008	+33,343,000
Budget estimate, 2009	0

The bill provides \$73,435,000 for the Working Capital Fund, Financial and Business Management System, as requested, and provides the Administrative provision, as requested, governing acquisition of certain aircraft.

GENERAL PROVISIONS, DEPARTMENT OF THE INTERIOR

(INCLUDING TRANSFERS OF FUNDS)

- Sec. 101: Retains a provision providing Secretarial authority to transfer program funds for expenditures in cases of emergency.
- Sec. 102: Retains a provision providing for expenditure or transfer of funds by the Secretary in the event of actual or potential emergencies including forest fires, range fires, earthquakes, floods, volcanic eruptions, storms, oil spills, grasshopper and Mormon cricket outbreaks, and surface mine reclamation emergencies.
- Sec. 103: Continues a provision providing for use of appropriated funds for purchase and replacement of motor vehicles, contracts, rental cars and aircraft, certain library memberships, and certain telephone expenses.
- Sec. 104: Continues a provision permitting the transfer of funds between the Bureau of Indian Affairs and the Office of Special Trustee for American Indians.
- Sec. 105: Continues a provision permitting the redistribution of tribal priority allocation and tribal base funds to alleviate funding inequities.
- Sec. 106: Continues a provision permitting the conveyance of the Twin Cities Research Center of the former Bureau of Mines for the benefit of the National Wildlife Refuge System.
- Sec. 107: Continues a provision allowing the Secretary to pay private attorney fees for employees and former employees incurred in connection with Cobell v. Kempthorne.
- Sec. 108: Retains a provision dealing with the U.S. Fish and Wildlife Service's responsibilities for mass marking of salmonid stocks.
- Sec. 109: Continues a provision prohibiting the use of funds to study or implement a plan to drain or reduce water levels in Lake Powell.
- Sec. 110: Continues a provision authorizing the Secretary of the Interior to acquire lands for the operation and maintenance of facilities in support of transportation of visitors to Ellis, Governors, and Liberty Islands.
- Sec. 111: Extends for one year a provision in the previous Interior and Environment Appropriations Act which allows the Minerals Management Service to accept contributions to complete environmental documents prior to energy exploration and production.
- Sec. 112: Retains a provision limiting funding for any proposal to store water, approve right-of-way, or similar authorizations on the Mojave National Preserve or the Needles Field Office of the Bureau of Land Management.
- Sec. 113: Includes a provision permitting the Secretary of the Interior to enter into cooperative agreements with a State, other political division, or any not-for profit organization under certain conditions.
- Sec. 114: Includes language authorizing funds provided for land acquisition at the Ice Age National Scenic Trail and Shenandoah Valley Battlefields National Historic District be granted to a State, a local government, or any other land management entity.

Sec. 115: Includes a provision providing the Department with civil and criminal penalty authority for revenue collection of solid minerals, geothermal, and offshore alternative energy activities to correct existing deficiencies in the Sections 109 and 110 of the Federal Oil and Gas Royalty Management Act.

Sec. 116: Includes a provision renaming the Pittsford National Fish Hatchery to the Dwight D. Eisenhower National Fish Hatchery.

Sec. 117: Includes language clarifying the purpose for the Baca National Wildlife Refuge in Colorado.

Sec. 118: Includes a provision restricting the use of funds to reduce the number of Axis or Fallow deer at Point Reyes National Seashore.



Outer Continental Shelf. – Consistent with prior action by the Congress in Public Law 110-329, the Consolidated Security, Disaster Assistance, and Continuing Appropriations Act, 2009, the bill does not contain language providing for a moratorium on Outer Continental Shelf oil and gas leasing activities.

TITLE II - ENVIRONMENTAL PROTECTION AGENCY

Reprogrammings.—The Environmental Protection Agency shall apply the \$1,000,000 reprogramming limitation to program area funding levels specified in the detailed table at the end of this section of the statement. Where the bill provides funding levels for program-projects or activities within a program area, the reprogramming limitation applies to those funding levels.

Congressional Budget Justification.—With regard to the Agency's annual Congressional Budget Justification, the Agency is directed to (1) expand the number of activities within the program-projects described and justified, including budgetary information and data; (2) include a comprehensive index of programs and activities within the program-projects; (3) add the requested bill language, with changes highlighted, at the beginning of each account section; and, (4) justify the budget for every program/project, including those proposed for elimination.

Energy Permitting Initiative.-- The bill includes the requested amount in both the Environmental Programs and Management and the State and Tribal Assistance Grant Accounts for the energy permitting initiative, which will help to ensure energy development is undertaken in an environmentally sound manner.



Homeland Security Budget Amendment. -- The bill includes increases above the Fiscal Year 2008 Enacted level for Preparedness, Response and Recovery activities. The Agency has the flexibility to fund, from within those amounts, activities requested in the 2009 Budget Amendment. The Agency is directed to submit a spending plan for Homeland Security activities within 60 days of enactment.

Operations and Administrative Reductions. -- Unless otherwise specified, the Agency has the flexibility to apply rent, utilities and/or security savings to the decreases in the Operations and Administration programs in each account.

SCIENCE AND TECHNOLOGY

Appropriation enacted, 2008 \$760,084,000
Budget estimate 774,127,000
(Includes a budget amendment request of \$10,600,000)
Bill, 2009 790,051,000
Comparisons:

Appropriations, 2008 +29,967,000 Budget estimate, 2009 +15,924,000

The detailed allocation of funding by program area for this account is included in the table at the end of this section of the statement. In addition to these specific amounts, the bill includes the following:

Air Toxics and Quality. Within the amount provided, \$3,951,000 is for the CASTNET Program and no less than \$8,000,000 is for implementation of the Renewable Fuels Standard required by the Energy Independence and Security Act. The latter is to be allocated as follows: \$3,000,000 for rule development and implementation; \$3,000,000 for Lab capacity and equipment; and, \$2,000,000 to develop and test the new credit tracking system required to implement the new standard.

Homeland Security. Within the amount provided, \$15,137,000 is for the Water Security Initiative, sufficient to fund pilots 4 and 5, and \$26,800,000 is for Decontamination activities, which is a 22 percent increase above the prior year.

le

Research: Clean Air. Within the amount provided, \$18,365,000 is for Global Change Research, of which \$2,000,000 is directed to study Greenhouse Gas mitigation and adaptation strategies.

Research: Clean Water. Within the amount provided, \$47,283,000 is for Drinking Water Research, of which \$2,000,000 is directed to continue research on the effects of carbon sequestration on groundwater sources and \$2,000,000 to study the human health risks associated with urban stormwater runoff.

15

Research / National Priorities. The funds shall be allocated as follows: \$2,000,000 for the Water Environment Research Foundation; \$1,700,000 for the American Water Works Research Foundation; \$1,000,000 for the Southwest Consortium for Environmental Research and Policy; and, \$750,000, for the Consortium for Plant Biotech Research.

Research: Human Health and Ecosystems. Within the amount provided, \$14,863,000 is for Computational Toxicology; \$11,002,000 for Endocrine Disruptor research; and, \$9,887,000 for Research: Fellowship, where the increase is directed to the STAR Fellowship Grants. The bill also includes \$153,342,000 for Research: Human Health and Ecosystems, which is \$8,600,000 above the request. The Agency is directed to allocate that increase as follows: \$720,000 to restore the TIME/LTM program to the prior year level; \$1,600,000 for the National Academy of Sciences' third party review of the Federal nanotechnology research program; \$3,200,000 to partially restore ecosystems research programs; and, \$3,080,000 for human health research. In addition, the Agency is directed to use a portion of the recent increases in the Human Health Risk Assessments program to expedite the new risk assessment for Trichlorethylene.

Integrated Risk Assessment System (IRIS). Given concerns that the newly revised IRIS process will exacerbate delays and reduce transparency, the Agency is directed to aggressively pursue completion of pending IRIS assessments and to report to the Committee on the steps it will take to revise the IRIS process in accordance with recommendations in the March 2008 GAO report.

(<

Nanotechnology. The House and Senate Committees on Appropriations support EPA's ongoing efforts to work with the National Academy of Sciences and other Federal partners to conduct a third-party review of the Government's environmental, health and safety research strategy and have provided funds to support this effort.

ENVIRONMENTAL PROGRAMS AND MANAGEMENT

Appropriation enacted, 2008 \$2,327,962,000
Budget estimate 2,338,353,000
Bill, 2009 2,392,079,000
Comparisons:

Appropriations, 2008 +64,117,000 Budget estimate, 2009 +53,726,000 The detailed allocation of funding by program area for this account is included in the table at the end of this section of the statement. In addition to these specific amounts, the bill includes the following:

Air Toxics and Quality. Within the amount provided, \$1,000,000 is to restore the Sunwise program. In addition, the Agency is directed to fully fund the National Emissions Inventory.

Brownfields. Within the amount provided, \$1,200,000 is to restore the Smart Growth Program to the enacted level.

Climate Protection Program. Within the amount provided, \$50,000,000 is for the Energy Star Program and \$6,500,000 is to promulgate and begin implementing the Greenhouse Gas reporting rule authorized by P.L. 110-161. Bill language regarding this rule is also included in the Administrative Provisions Section. The bill eliminates funding for the Asian Pacific Partnership program.

Compliance. Within the amount provided, \$23,835,000 is for Compliance Assistance and Centers and \$9,000,000 is for Compliance Incentives.

Enforcement. Within the amount provided, \$136,000,000 is for Civil Enforcement and \$45,500,000 is for Criminal Enforcement. These increases are provided to begin to restore staffing in the Office of Enforcement and Compliance Assurance, with the Civil Enforcement increase available for implementation of the EISA. In addition, the bill includes no less than \$7,000,000 for Environmental Justice programs.

Environmental Protection / National Priorities. The funds shall be allocated as follows: \$11,500,000 for the National Rural Water Association; \$2,000,000 for the Small Public Water System Technology Assistance Centers; \$2,500,000 for the Rural Community Assistance Partnership; \$700,000 for the Water Systems Council/ WellCare; and, \$750,000 for the National Biosolids Partnership. Funds for the Technical Assistance Centers should be divided equally between the centers, which are located at Montana State University, Western Kentucky University, the University of Missouri Columbia, the University of Alaska-Sitka, Mississippi State University, the University of New Hampshire, Pennsylvania State University and the University of Illinois.

Geographic Programs. The detailed allocation of funding by specific geographic program area is included in the table at the end of this section of the statement. In addition to these specific amounts, the bill includes the following directives. Funding for the Chesapeake Bay Program is allocated as follows: \$21,001,000 for the base program, \$8,000,000 for Nutrient Removal grants, and \$2,000,000 for Small Watershed grants. The increase to the Great Lakes National Program Office is provided for additional staff to manage the Great Lakes Legacy Act. Funds for the San Francisco Bay program shall be used to continue grants to State and local governments and partner organizations to implement projects that improve water quality and restore Bay watersheds. Matching funds of no less than 25 percent shall be required, with priority given to organizations that emphasize the ability to leverage additional funds. Funds shall be awarded competitively. The Puget Sound restoration funds are provided in conjunction with the Clean Water Act for development and implementation of programs that will improve water quality, air quality, and minimize the adverse impacts of rapid development in the Puget Sound Basin,

including activities linked to nonpoint sources or habitat restoration work. Funds shall be awarded competitively.

The bill also eliminates funding for the Regional Geographic Initiatives Program, which reflects continued concerns about the scope and purpose of the program.

Indoor Air. The increase provided is directed to Reduced Risks from Indoor Air to restore the reduction to the Asthma program.

Information Exchange / Outreach. From within the funds provided, the Agency is directed to fund the Environmental Education program at its historic level of \$9,000,000. The bill includes an increase of \$6,448,000 for this program and the Agency is directed to provide the additional \$2,552,000 from the four program-projects which "housed" the Environmental Education FTE in the President's budget. The Agency also is directed to apply the funding formula mandated in the Environmental Education statute to the entire \$9,000,000. The bill provides \$1,000,000 less than requested for the Exchange Network to reflect the fiscal year 2008 reprogramming which initiated the Integrated Trade Data System. The bill also provides \$15,702,000 for the TRI/Right to Know program.

International Programs. From within the funds provided, \$5,590,000 is for the US/Mexican Border Program.

IT/Data Management/Security. The Agency is directed to take the reduction of \$2,000,000 to this program area from activities other than those to restore the Agency library system.

Legal / Science / Regulatory / Economic Review. The bill provides \$19,443,000 for the Regulatory Innovation Program, and the Agency is directed to apply no less than \$3,500,000 of the reduction to the Performance Track Program. In addition, the bill provides \$16,451,000 for the Regulatory-Economic Management and Analysis Program.

Operations and Administration. The bill provides \$73,623,000 for Central Planning and Budgeting and the Agency is directed to apply the reduction to the Financial System Modernization Project.

Resource Conservation and Recovery Act (RCRA). The \$2,000,000 reduction to this program area eliminates the requested funding for the Electronic Manifest for Hazardous Waste, pending Congressional authorization of the fees.

Toxics Risk Review and Prevention. Within the funds provided, \$5,743,000 is for the Toxic Substances: Chemical Risk Management program; \$8,560,000 is for the Endocrine Disruptor program; and, \$12,531,000 is for the High Production Volume Challenge/ Voluntary Children's Chemical Evaluation Program.

Water: Ecosystems. The bill provides \$37,000,000 for implementation of the Great Lakes Legacy Act and \$26,607,000 for the National Estuaries/Coastal Waterways program, which includes \$16,800,000 for the Section 320 grant program. The Agency is directed to provide at least \$600,000 to each National Estuary.

WaterISAC. The bill provides the request of \$2,000,000 for this activity and the Agency is directed to implement the program through a grant to the Association of Metropolitan Water Agencies.

Endocrine Disruptors. The House and Senate Appropriations Committees remain deeply concerned about the delays associated with assessing the impact of endocrine disrupting chemicals on the environment and public health. The Agency is directed to address this issue as a first priority and to submit to the Committees within 6 months of enactment a plan to address the backlog and delays in the Endocrine Disruptor Screening Program.

Life-cycle Inventory Analysis. The Agency is encouraged to develop, in consultation with the National Renewable Energy Laboratory of the Department of Energy, a comprehensive life-cycle inventory analyses, including a carbon profile, for specification grade recycled scrap commodities utilized by manufacturers that produce both virgin and recycled materials for use as feedstock as well as manufacturers that use recycled material as feedstock.

Perchlorate. The House and Senate Committees on Appropriations are concerned about EPA's preliminary decision not to issue national primary drinking water regulations for perchlorate under the Safe Drinking Water Act, and urge EPA to reconsider its position and to issue regulations establishing a maximum contaminant level for perchlorate as soon as possible. To facilitate this effort, EPA is encouraged to consult with its Science Advisory Board and States which have established maximum contaminant levels for perchlorate in drinking water supplies in order to develop a safe national standard for all populations.

OFFICE OF INSPECTOR GENERAL

Appropriation enacted, 2008	\$41,099,000		
Budget estimate	39,483,000		
Bill, 2009	44,791,000		
Comparisons:			
Appropriations, 2008	+3,692,000		
Budget estimate, 2009	+5,308,000		

The detailed allocation of funding by program area for this account is included in the table at the end of this section of the statement. In addition to these specific amounts, the bill includes the following:

None of the funds are to be used for "buy-outs" associated with staffing reductions. The Inspector General is to continue submitting quarterly staffing reports. The bill also includes \$9,975,000 in the Superfund account for activities related to investigations and audits of that program. To support the Inspector General's role as IG for the Chemical Safety and Hazard Investigations Board, the bill also includes a transfer of \$300,000 from the Board's appropriation account to this account. The IG is directed to expand the scope of its reviews of the Board, beginning with the issues recently identified by the Government Accountability Office.

BUILDINGS AND FACILITIES

Appropriation enacted, 2008 \$34,258,000 Budget estimate \$35,001,000 Bill, 2009 \$35,001,000

Comparisons:

Appropriations, 2008 +743,000 Budget estimate, 2009 0

For the Buildings and Facilities Account, the bill provides the requested amount, which is displayed by program area in the table at the end of this section of the statement.

HAZARDOUS SUBSTANCE SUPERFUND

(INCLUDING TRANSFERS OF FUNDS)

Appropriation enacted, 2008 \$1,253,998,000

Budget estimate 1,288,398,000

(Includes a budget amendment request of \$24,165,000)

Bill, 2009 1,285,024,000

Comparisons:

Appropriations, 2008 +31,026,000 Budget estimate, 2009 -3,374,000

The detailed allocation of funding by program area for this account is included in the table at the end of this section of the statement. In addition to these specific amounts, the bill includes the following:

Audits, Evaluations, and Investigations. The bill provides \$9,975,000 to be paid to the Inspector General Account for audits and investigations related to the Superfund program. None of the funds are to be used for "buy-outs" associated with staffing reductions. The Inspector General is to continue submitting quarterly staffing reports.

Enforcement. From within the funds provided, no less than \$166,778,000 is directed to the Superfund enforcement program-project, of which no less than \$25,600,000 is for the Interagency agreement with the Department of Justice.

Homeland Security. From within the funds provided, \$33,467,000 is for Preparedness, Response and Recovery activities and programs.

Superfund Cleanup. From within the amount provided, the bill provides \$605,000,000 for the Superfund Remedial program.

The bill provides the request of \$26,417,000 to be paid to the Science and Technology Account for research related to the Superfund program.

The Agency is directed to report within 30 days of enactment on its annual audit of the Region's use of the Army Corps of Engineers to oversee Superfund cleanups.

Rialto-Colton Basin in California. The House and Senate Appropriations Committees support the Agency's proposed listing of Rialto-Colton Basin in San Bernardino County, California to the National Priorities List to remediate groundwater contamination. EPA is also encouraged to issue water replacement orders against the parties responsible for trichloroethylene and perchlorate contamination of the groundwater basin to remain in effect until clean drinking water supplies are fully restored to the City of Rialto, City of Colton, West Valley Water District and the Fontana Water Company."

LEAKING UNDERGROUND STORAGE TANK TRUST FUND PROGRAM

Appropriation enacted, 2008	\$105,816,000
Budget estimate	92,584,000
Bill, 2009	112,577,000
Comparisons:	
Appropriations, 2008	+6,761,000
Budget estimate, 2009	+19,993,000

The detailed allocation of funding by program area for this account is included in the table at the end of this section of the statement. In addition to these specific amounts, the bill includes the following:

Underground Storage Tanks (LUST / UST). From within the funds provided, \$63,000,000 is directed to LUST Cooperative Agreements and \$35,500,000 to the Underground Storage Tank grants authorized by the Energy Policy Act of 2005. The President had requested these funds through the State and Tribal Assistance Grants Account.

OIL SPILL RESPONSE

Appropriation enacted, 2008	\$17,056,000		
Budget estimate	17,687,000		
Bill, 2009	17,687,000		
Comparisons:			
Appropriations, 2008	+631,000		
Budget estimate, 2009	0		

For the Oil Spill Response Account, the bill provides the requested amount, which is displayed by program area in the table at the end of this section of the statement.

STATE AND TRIBAL ASSISTANCE GRANTS

Appropriation enacted, 2008	\$2,926,223,000		
Budget estimate	2,601,652,000		
Bill, 2009	2,968,464,000		
Comparisons:			
Appropriations, 2008	+42,241,000		
Budget estimate, 2009	+366,812,000		

The detailed allocation of funding by program area for this account is included in the table at the end of this section of the statement. In addition to these specific amounts, the bill includes the following:

Infrastructure Assistance. The bill provides \$1,873,609,000, which is \$308,164,000 above the request. Within this program area, the bill includes:

directed).

Mexican Border Infrastructure -- From within the amount provided for the Mexican Border program, \$2,500,000 is direct to El Paso and Brownsville, Texas, as in prior years. Consistent with recommendations from the Inspector General in his March 31, 2008 Report, the Agency is directed to (1) complete planning and design of projects before it awards grant funds to the North American Development Bank for construction; (2) work with its partners to create a portfolio of developed projects, which would then be ready to begin construction as funding becomes available; and, (3) report to the Committee within six months of enactment on its progress to implement these directives and other IG recommendations.

Diesel Emission Reduction Grants – The bill includes funds to support the Ports Initiative and the Agency is directed to consider giving priority funding to either ports with the largest volume of activity or ports in non-attainment areas.

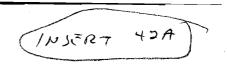
California Emissions Reduction Grants – The bill provides funds to continue cost-effective emission reduction project grants, to be divided equally between the San Joaquin Valley and the South Coast air quality districts. These grants shall fund projects that reduce emissions and improve local air quality such as innovative or cost-effective retrofits, engine replacement, equipment replacement and technology development in the transportation, agriculture, and port sectors. Funds shall be matched at the program level on at least a 1-to-1 basis, and shall be awarded competitively.

State and Tribal Assistance Grants Infrastructure Grants-- The bill provides \$145,000,000 for the following projects:

[INSERT CHART OF STAG Grants]

Categorical Grants. The bill provides \$1,094,855,000, which is \$58,648,000 above the request, adjusted to reflect the Underground Storage Tank Program's movement to the LUST account. Within this program area, the bill includes:

Climate Change Initiative Grants for Local Communities – The Bill includes \$10,000,000 for the Office of Air and Radiation to initiate a new, competitive grant program to assist local communities in establishing and implementing their own climate change initiatives. The goal of this program is to implement programs, projects and approaches, which demonstrate documentable reductions in greenhouse gases and are replicable elsewhere. The Agency is directed to follow these guidelines to implement this Program: (1) grants are to be awarded on a competitive basis; (2) they are to be one-time grants only; (3) grantees, other than tribes, are required to provide a 50 percent match for the Federal funds; (4) local, county, municipal and tribal governments are eligible to apply; (5) five percent of the funds shall be allocated to tribal governments; (6) grants will fund planning activities, demonstration pilots, innovative approaches and implementation of projects designed to reduce greenhouse gases; (7) examples of eligible projects include/ land use planning, programs to reduce vehicle miles traveled, improvements to building energy efficiency and projects to capture methane from agriculture



	State	Project	Amount
1	AK	City of Craig for water and wastewater improvements project	\$250,000
2	AK	City of Haines for water and wastewater infrastructure project	350,000
3	AK	City of Ketchikan for water facilities construction project	300,000
4	AK	City of North Pole for wastewater system improvements project	1,000,000
5	AL	Butler County for water treatment facility upgrades project	300,000
6	AL	City of Alexander City for water transmission main extension project	550,000
7	AL	City of Athens for water transmission main extension project	1,000,000
8	AL	City of Attalla, North Attalla Sewer Project	500,000
9	AL	City of Jackson, US HWY 43 Main	500,000
10	AL	City of Opelika for water transmission main extension project	450,000
11	AL	St. Clair County Commission, St. Clair County Water System Improvements	224,000
12	AL	Town of McIntosh for sewer upgrades and expansion project	300,000
13	AR	City of Fayetteville wastewater system improvements	300,000
14	AR	City of Heber Springs, West End Sewer Project	335,000
15	AR	City of Warren, Water and Sewer Extension along Northeast Bypass	330,000
16	AR	Ozark Mountain Regional Public Water Authority, in Marshall for drinking water system improvements	300,000
17	ΑZ	Buckskin Sanitary District, Wastewater Facilities Improvements	500,000
18	AZ	City of Surprise, Water Treatment Improvements	500,000
19	AZ	Pascua Yaqui Tribe, Master Drainage Plan	700,000
20	CA	Big Bear Lake Department of Water and Power, Water System Infrastructure Improvements	500,000
21	CA	Borrego Water District, Borrego Springs Pipeline Feasibility Study	275,000
22	CA	City of Alhambra, Main Line Sewer Replacement	240,000
23	CA	City of Arcadia, Arcadia and Sierra Madre Joint Water Infrastructure Improvement	500,000
24	CA	City of Barstow, Sewer Master Plan Implementation Phase II	500,000
25	CA	City of Compton, Water Resources Project	500,000
26	CA	City of East Palo Alto for the East Palo Alto water supply improvement project	1,100,000
27	CA	City of El Monte, Garvey Storm Drain Reconstruction Project	500,000
28	CA	City of Eureka for the Martin Slough interceptor project	900,000
29	CA	City of Galt, Wastewater Treatment Plant Upgrade	275,000
30	CA	City of Garden Grove, Yockey/Newland Storm Drain (Phase I)	500,000
31	CA	City of Hemet, Hemet/San Jacinto Basin Groundwater Management Plan	275,000
32	CA	City of Lawndale, Firmona Avenue Storm Drain Construction	350,000
33	CA	City of Maywood, Maywood Neighborhood Sewer Improvement Project	400,000
34	CA	City of Norco, Norco Water Treatment Plant Improvements	500,000
35	CA	City of Pomona, Pomona Groundwater Cleanup in Chino Basin Wells	400,000
36	CA	City of Sacramento, Combined Sewer System Improvement	500,000

37	CA	City of San Diego for the La Jolla Ecological Reserve storm drain overflow control project	900,000
38	CA	City of San Joaquin, Wastewater Treatment Facility	500,000
39	CA	City of San Jose, Japantown Sewer Infrastructure	500,000
40	CA	City of Vallejo, Mare Island Sanitary Sewer and Storm Drain	500,000
41	CA	Joshua Basin Water District, Joshua Basin Water District Recharge	300,000
71		System	300,000
42	CA	Los Angeles County Department of Public Works for the Antelope	900,000
43	CA	Valley recycled water improvement project Orange County Sanitation District, OCSD Secondary Treatment	300,000
44	CA	Upgrades San Bernardino Municipal Water District for the Inland Empire	500,000
		alternative water supply project	J .
45	CA	San Francisco Public Utilities Commission, Civic Center Sustainable District Water Related Projects	1,000,000
46	CA	Smith River Rancheria for wastewater infrastructure	900,000
47	CA	Ventura County Public Works Agency for the El Rio Forebay project	900,000
48	СО	City of Alamosa for drinking water system improvements	300,000
49	CO	City of Pueblo, Wastewater Infrastructure	500,000
50	CO	Eagle County in Red Cliff water quality protection project	800,000
51	CO	Powderhorn Metropolitan District in Mesa County for wastewater	850,000
•		improvements project	000,000
52	CT	City of Bristol, East Bristol Sanitary Sewer Overflow Reduction Project	500,000
53	CT	City of Stamford, Harbor Point Water and Wastewater Infrastructure Improvement Initiative	500,000
54	CT	Norwich Public Utilities for the Norwich wastewater facility improvements	300,000
55	CT	Town of North Haven, Wharton Brook Industrial Park and Todd Drive Area Sewer Project	500,000
56	DE	City of Wilmington wastewater treatment plant headworks upgrade	300,000
57	DE	New Castle County for Old Shellpot Interceptor improvements	698,000
58	FL	Brevard County, South Mainland Regional Water Treatment Plant Project	500,000
59	FL	City of Coral Gables, Wastewater Infrastructure Improvements	500,000
60	FL	City of Crescent City, Potable Water System Improvement Project	500,000
61	FL	City of Gainesville for Depot Avenue stormwater and sewer improvements	300,000
62	FL	City of Jacksonville Beach, Wastewater Treatment Plant Upgrade	500,000
63	FL	City of Oakland Park, Garden Acres Sanitary Sewers (Part B)	500,000
64	FL	City of Opa Locka, Wastewater Infrastructure Improvements	500,000
65	FL	City of Orlando for stormwater improvements project	300,000
66	FL	City of Treasure Island, Wastewater and Sewer System Upgrade	500,000
67	FL	Lee County, Wastewater Infrastructure	275,000



68 69	FL FL	Palm Beach County, Lake Region Water Treatment Plant Sarasota County, Phillippi Creek Septic System Replacement	500,000 500,000
		Program	•
. 70	FL	Southwest Florida Water Management District, Upper Peace River Restoration of the West-Central Florida Water Restoration Action Plan	500,000
71	FL	St. Johns River Water Management District, Volusia County Integrated Water Resources	500,000
72	FL	Taylor County Water and Sewer District, Phase II of Taylor County Water and Sewer Upgrades	300,000
73	FL	Town of Havana, Havana Water Main Loop	200,000
74	GA	Chattahoochee County, Water and Wastewater Infrastructure Improvements	250,000
75	GA	City of Atlanta for sewer system rehabilitation project	300,000
76	GA	City of Crawfordville, Taliaferro County Sewer Infrastructure	350,000
77	GA	City of East Point, Flood Control and Environmental Infrastructure Project	500,000
78	HI	County of Kauai Department of Public Works for Wailua wastewater treatment plant upgrades	1,000,000
79	IA	City of Clinton for regional wastewater treatment improvements project	300,000
80	JΑ	City of Fort Madison for drinking water system improvements	350,000
81	ΙA	City of Ottumwa for sewer system improvements	400,000
82	IA	City of Spencer for combined sewer separation upgrades	150,000
83	IA	Mason City, Iowa Self Chlorination System	220,000
84	ID [°]	City of Buhl for drinking water and arsenic removal project	300,000
85	ID	City of Filer for wastewater system improvements project	662,000
86	ID	City of Greenleaf for wastewater system improvements project	600,000
87	ID	City of Lava Hot Springs, Wastewater Improvement Project	250,000
88	ID	City of Lewiston for wastewater system improvements project	338,000
89	۱L	City of Chicago Heights, Water and Sewer Improvements	280,000
90	IL	City of Lexington for wastewater treatment system improvements	300,000
91	IL ''	County of Peoria, Regional Storm Water Plan Implementation	500,000
92	IL .	Long Creek Township for water storage improvements	300,000
93	IL :	RE Rural Water System, RE Water Expansion, Richland County	350,000
94	IL 	Village of Bartlett, Public Well Project	500,000
95	IL.	Village of Crestwood for water storage improvements	300,000
96	łL	Village of Mt. Morris, Wastewater Treatment Plant	500,000
97	IL.	Village of South Holland, Water and Sewer Improvements	220,000
98	IN	City of Anderson for a combined sewer outfall elimination project	300,000
99	IN	City of North Vernon, Water Infrastructure Improvements	500,000
100	IN.	City of Rensselaer, Water and Wastewater Infrastructure Improvements	500,000
101	IN	Newton County Board of Commissioners, Newton County Water and Wastewater Infrastructure Improvements	750,000
102	IN	Town of Fishers for wastewater infrastructure expansion project	300,000



103	IN	Warrick County Board of Commissioners, Stonehaven Sewer Project	500,000
104	KS	City of Augusta for water supply infrastructure project	185,000
105	KS	City of Derby, Water and Wastewater System Improvements	1,000,000
106	KS	City of Great Bend for sewer rehabilitation project	300,000
107	KS	City of Lindsborg for wastewater treatment plant upgrades project	500,000
	110	ony of Emidoboly for wastewater troatment plant appraise project	000,000
108	KS	City of Manhattan for sewer mainline extension project	185,000
109	KS	City of Salina, Kansas Sewer and Water Line Extension Project	250,000
110	KS	City of Topeka for water and sewer infrastructure upgrades project	500,000
111	KS	Riley County Board of Commissioners, Konza Sewer Main Extension	290,000
112	KS	Unified Government of Kansas City, Drinking Water Infrastructure Replacement	500,000
113	KY	Breathitt County Water District, Breathitt County Waterline Expansion Project	500,000
114	KY	Caveland Environmental Authority for water storage tank construction project	1,200,000
115	KY	City of Harrodsburg, Wastewater Treatment Plant Technology Replacement	1,300,000
116	KY	City of Vanceburg for combined sewer renovations project	300,000
117	ΚÝ	City of Warsaw, Wastewater Improvement Project	500,000
118	KY	Estill County for wastewater treatment plant extension project	1,350,000
119	LA	City of East Baton Rouge for sewer system improvements	300,000
120	LA	City of Houma for construction of water distribution system	300,000
121	LA	City of Leesville for a sewer system expansion project	400,000
122	LA	City of Monroe, Monroe Wastewater Treatment System	500,000
123	LA-	Town of Golden Meadow for storm water system improvements	400,000
124	MA	Cities of Fall River and New Bedford and the Town of Acushnet, Bristol County CSO and Sewer Infrastructure	750,000
125	MA	City of Brockton for wastewater system improvements	300,000
126	MA	City of Malden Redevelopment Authority, Lead Water Pipe Replacement Program	500,000
127	MĄ	City of Marlborough, Westerly Wastewater Treatment Facility Upgrades	500,000
128	MA	Pioneer Valley Planning Commission, Connecticut River Combined Sewer Overflow Projects	1,000,000
129	MA	Town of Montague, Combined Sewer Overflow Reduction and Water Pollution Control Facility Improvements Project	1,000,000
130	MD	Allegany County Commission for George's Creek wastewater treatment plant improvements	300,000
131	MD	Charles County, Closed Loop Effluent Reuse System	750,000
132	MD	City of Cumberland Department of Public Works for wastewater	300,000
. 52	,_	system improvements	230,200
133	MD	City of Frostburg, MD Department of Public Works for combined sewer overflow improvements	300,000
134	MD	City of Hagerstown for drinking water system improvements	300,000
135	MD	City of Rockville, Sanitary Sewer Rehabilitation Project	500,000
			•

136	MD	Harford County, Wastewater Reuse Pipeline at Aberdeen Proving Ground	500,000
137	MD	Washington, D.C. Water and Sewer Authority for nutrient removal upgrades at the Blue Plains facility	300,000
138	ME	City of Ellsworth for construction of a wastewater treatment plant	375,000
139	ME	Monson Utility District for existing wells and distribution mains improvements project	425,000
140	ME	Town of Bingham, South End Sewer and Pump Station Infrastructure Improvements	500,000
141	MI	City of Detroit, DEGC, East Riverfront Wastewater Infrastructure Improvements	500,000
142	MI	City of Grand Rapids, East Side CSO Separation Improvements	500,000
143	MI	City of Mason, Water Treatment Plant	500,000
144	MI	City of Port Huron for a combined sewer overflow control project	300,000
145	MI	Office of the Oakland County Drain Commissioner, Evergreen- Farmington Sanitary Sewer Improvements	500,000
146	МІ	Wayne County, Rouge River National Wet Weather Demonstration	500,000
		Project	· ·
147	MN	City of Minneapolis for combined sewer overflow improvements	300,000
148	MN	City of Willmar for wastewater treatment plant relocation project	300,000
149	MN	Grand Rapids Public Utilities Commission, Grand Rapids Wastewater Treatment Plant	750,000
150	MO	City of East Prairie, Stormwater and Sewer Infrastructure	200,000
151	MO	City of Gravois Mills for wastewater infrastructure project	1,000,000
152	MO	City of Hartville, Water and Wastewater Treatment Repairs	138,000
153	MQ	City of Plattsburg, Water Transmission Line Construction	375,000
154	МО	City of Warrensburg for drinking water and wastewater infrastructure project	1,300,000
155	МО	McDonald County, Wastewater Infrastructure Expansion	500,000
156	MS	City of Batesville for drinking water and wastewater infrastructure	550,000
,00		project	000,000
157	MS	City of Brookhaven for sewer improvements project	260,000
158	MS	City of Farmington for wastewater infrastructure project	260,000
159	MS	City of Greenville for drinking water and wastewater rehabilitation	260,000
		project	
160	MS	City of Pascagoula for water and wastewater system improvements project	300,000
161	MS	City of Pelahatchie for wastewater infrastructure project	260,000
162	MS	City of Ridgeland for water and wastewater system improvements	200,000
		project	•
163	MS	Town of Seminary for the drinking water rehabilitation project	200,000
164	MS	West Lowndes County for wastewater infrastructure project	260,000
165	MS	West Madison Utility District, Drinking Water Improvements	500,000
166	MT	City of Hamilton, Wastewater Treatment Plant Upgrades, Phase I	500,000
167	MT	City of Helena for water treatment plant reconstruction	300,000
168	MT	Crow Tribe in Crow Agency for a wastewater lagoon replacement	300,000
			- ;



169	NC	Bladen County for regional surface water project	300,000
170	NC	City of Durham, Water and Wastewater Infrastructure Improvements	500,000
171	NC	Montgomery County, Wadeville Tank Improvement Project	500,000
172	NC	Town of Cary, Western Wake Regional Wastewater Management facility	500,000
173	ND	BDW Water System Association water system upgrades for the communities of Fortuna, Noonan and Columbus	500,000
174	ND	City of Valley City for drinking water system improvements	400,000
175	ND	City of Washburn for water treatment plant improvements	500,000
176	NE	City of Lincoln wastewater treatment upgrades	550,000
177	NE	City of Omaha combined sewer separation project	650,000
178	NH	City of Berlin for water systems improvements project	400,000
179	NH	City of Franklin for wastewater treatment facility improvements project	200,000
180	NH	City of Goffstown for municipal sewer water project	200,000
181	NH	City of Manchester for combined sewer overflow improvements project	400,000
182	NH	City of Nashua for combined sewer overflow improvements project	400,000
183	NJ	Borough of Hopatcong, Elba Point Water Infrastructure	500,000
- 184	NJ	Borough of Jamesburg for wastewater system upgrades	150,000
185	NJ	Borough of Merchantville for stormwater management system improvements	300,000
186	NJ	City of Engelwood, Sanitary Sewer Lateral Replacement Project	500,000
187	NJ	City of Newark for a water system security initiative	300,000
188	NJ	Cooper's Ferry Development Association for the Pyne Poynt Park Storm Water Management project in Camden	300,000
189	NJ	Passaic Valley Sewerage Authority for wastewater system improvements	300,000
190	NM ·	Bernalillo County for the Valley Utilities wastewater project	1,100,000
191	NM	City of Aztec for wastewater treatment plant improvements project	500,000
192	NM	City of Bloomfield for water system improvements	300,000
193	NM	City of Espanola, Drinking Water Improvements	700,000
194	NV	Boulder City, Third Water Intake	500,000
195	NV	City of Goldfield for water treatment facility improvements	300,000
196	NV	City of Henderson for wastewater system improvements	400,000
197	NV	City of Reno, Reno Sewer Improvements	500,000
198	NY	Cayuga County Water and Sewer Authority, Fairhaven Wastewater Infrastructure Improvements	500,000
199	NY	City of Middletown, Water and Wastewater Infrastructure Improvements	800,000
200	NY	City of New York, Twin Lakes Restoration Project	500,000
201	NY	City of Norwich, Replacement and Renovation of the Norwich	500,000
		Wastewater Treatment Plant	·
202	NY	City of Rochester, Durand Eastman Beach Water Quality Improvement Project	750,000



203	NY	Monroe County Water Authority, Town of Pittsford Disinfection By- Product Treatment Project	495,000
204	NY	Suffolk County Department of Public Works, Suffolk County Sewer District No. 3, Southwest Ocean Outfall Replacement	500,000
205	NY	Village of Canastota, Combined Sewer Overflow Infrastructure	500,000
206	NY	Village of Mamaroneck, Drainage Improvement Projects	500,000
207	NY	Village of Massena for drinking and wastewater system line	300,000
		improvements	
208	NY .	Village of Pelham, Stormwater Infrastructure	350,000
209	ОН	City of Barberton, Wolf Creek Dam Intake Valve and Enclosure Replacement	400,000
210	ОН	City of Defiance for a combined sewer overflow elimination project	300,000
211	ОН	Erie County, Wastewater Improvements	500,000
212	ОН	Metropolitan Sewer District of Greater Cincinnati, Eastern/Delta Sewer Separation Project	500,000
213	ОН	Northeast Ohio Regional Sewer District for a wastewater improvements project	300,000
214	ОН	The Community Improvement Corporation of Springfield and Clark County, PrimeOhio II Industrial Park	500,000
215	ОН	Village of Cadiz, Wastewater Infrastructure Improvements	350,000
216	OK	Ada Public Works Authority, Wastewater Lift Station	500,000
217	OK	City of McAlester for water treatment plant rehabilitation project	300,000
218	OR	City of Portland for decentralized wastewater and stormwater	300,000
2,10	OK	management	300,000
219	OR	City of Riddle for wastewater system upgrade project	200,000
220	OR	Milton-Freewater for stormwater treatment plant construction project	300,000
221	PA	Allegheny County Sanitary Authority, Three Rivers Wet Weather	600,000
		Demonstration Program, Overflow Control Demonstration Facilities	
222	PA	Borough of Dormont, Mattern Avenue Storm Sewer Project	138,000
223	PA	Bridgeport Borough in Montgomery County for combined sewer	200,000
004	D.4	separation and sewer construction project	500 000
224	PA	Bristol Township, Wastewater Infrastructure Improvements	500,000
225	PA	Centre County, Philipsburg Borough Storm and Wastewater Infrastructure	500,000
226	PA	City of Reading, Wastewater Treatment Plant	500,000
227	PA	Cochranton Borough, Sewage Infrastructure	500,000
228	PA	Fayette County Redevelopment Authority, Dunbar Township Municipal Authority Sewer Project	1,000,000
229	PA	Lower Milford Township in Lehigh County for wastewater treatment plant construction project	200,000
230	PA	Redbank Valley Municipal Authority for wastewater and water quality protection project	200,000
231	PA	Salford Township, Tylersport Sewer Improvements	350,000
232	PA	Somerset County Board of Commissioners for the Bakersville water	300,000
LUL	171	line extension	555,555
233	PA	Somerset County, Ralphton Water Infrastructure	200,000



234	PA	South Creek Township in Bradford County for wastewater and water quality protection project	200,000
235	PA	Washington County, Vestaburg-New Hill Sanitary Sewer System	1,000,000
236	RI	City of East Providence, East Providence Sewer Project	200,000
237	RI	Lincoln Water Commission for drinking water system improvements	300,000
238	RI	Newport Chamber of Commerce, Aquidneck Wastewater Treatment Facility Planning	500,000
239	RI	Town of Bristol for wastewater system improvements	300,000
240	RI	Town of North Providence for stormwater system improvements	600,000
241	RI	Town of Warren for Touisset Point septic system upgrades and replacement	300,000
242	SC	City of Newberry, Wastewater Treatment Plant Upgrade & Expansion Project	500,000
243	SC	Oconee Joint Regional Sewer Authority construction project	500,000
244	SC	Town of Ehrhardt, Water Infrastructure Improvements	500,000
245	SD	City of Lake Norden for wastewater infrastructure improvements	400,000
246	SD	City of Mobridge for water supply infrastructure improvements	500,000
247	. SD	Rapid City Source Water Protection Initiative for sewer system construction project	300,000
248	SD	Southern Black Hills Water System for drinking water system improvements	300,000
249	TN	East Tennessee Development District, Anderson (\$275,000) and Union (\$225,000) Counties, Water and Wastewater Infrastructure Improvements	500,000
250	TN	Town of Surgoinsville for sewer line extension project	500,000
251	TN	Unicoi County for well water treatment plant improvements project	1,100,000
252	TN	West Knox Utility District and Ball Camp Community for sewer service extension project	300,000
253	TX	City of Alvarado, Sanitary Sewer Improvements	250,000
254	TX	City of Austin for sewer rehabilitation project	300,000
255	TX	City of Bryan, West Bryan Wastewater Treatment Plant	500,000
256	TX	City of Cotulla, Cotulla Wastewater Infrastructure System Repairs	500,000
257	TX	City of Goliad, Wastewater Treatment Facility Improvements	200,000
258	TX	City of Hondo, Sanitary Sewer Overflow Initiative	253,000
259	TX	City of Lubbock for water pipeline project	200,000
260	TX	City of Temple, Industrial Park Wastewater Line and Interceptor	500,000
261	TX	East Aldine Management District, District Water and Sanitary Sewer Initiative	500,000
262	TX	Lacy Lakeview, Sewer Collection/Lift Station	500,000
263	TX	Lufkin, TX for water infrastructure and treatment capacity development project	450,000
264	TX	Nacogdoches, TX for Lanana Creek Flood Mitigation project	1,000,000
265	TX	San Antonio Water System, Water and Wastewater Infrastructure Improvements	500,000



266	UT	Magna, UT for water reuse improvements project	300,000
267	UT	Riverton City, Water Pump Station	300,000
268	UT	Santaquin, UT for wastewater plant improvements project	360,000
269	UT	Washington Terrace, UT for water and sewer infrastructure replacement project	1,240,000
270	VA	City of Alexandria and Arlington County, Four Mile Run Water Quality Project	500,000
271	VA	City of Falls Church, Falls Church Stormwater and Sanitary Sewer Improvements	500,000
272	VA .	City of Lynchburg, Combined Sewer Overflow Infrastructure	500,000
273	VA	Franklin County, Water System Improvements	500,000
274	VA	Town of Onancock, Water and Wastewater Treatment Infrastructure	500,000
275	VT	Ferrisburgh Fire District #1 for water supply upgrades	300,000
276	VT	Jay-Troy Sewer Authority for wastewater treatment facility improvements	925,000
277	VT	Town of Elmore for water supply and wastewater system improvements	275,000
278	WA	City of Des Moines, Downtown Water Infrastructure Improvement Project	500,000
279	WA	City of Longview, Regional Water Treatment Facility	500,000
280	WA	City of Mountlake Terrace, Downtown Water Main System Infrastructure	500,000
281	WA	City of Snohomish, Washington Wastewater Treatment Plant Upgrade	500,000
282	WA	City of University Place, University Place Sewer Infrastructure	500,000
283	WA	Mason County, Belfair Wastewater and Water Infrastructure	2,000,000
284	WA	Pend Oreille County Public Utility District for the Metaline Falls pipeline replacement project	400,000
285	WA	Town of Cathlamet wastewater treatment improvements	500,000
286	WA	Whatcom County for the Lake Whatcom stormwater plan implementation project	300,000
287	WI	City of Madison drinking water system improvements	300,000
288	WI	City of Nekoosa, Wastewater Treatment Facility	1,225,000
289	· WI	City of Waukesha for drinking water system improvements	300,000
290	WI	Cumberland Municipal Utility, Water Infrastructure Improvements	500,000
291	WI	Heart of the Valley Metropolitan Sewage District for wastewater system improvements	300,000
292	VVI	Metropolitan Milwaukee Sewer District for central sewer system improvements	300,000
293	WI	Village of Biron, Water and Sanitary Sewer Infrastructure	1,225,000
294	WV	Central Hampshire PSD, Sewer Interconnector	500,000
295	WV	City of Glen Dale, Water Line Extension and Improvement Project	310,000
296	WV	City of Moorefield for wastewater treatment plan improvements	3,000,000
297	ŴV	Kanawha County Commission for the Derrick's Creek waterline replacement project	184,000

	42	(i)
/		

		425	
298	WV	Mingo County Commission, Mingo County Air Transportation Park Water Project	750,000
299	WV	Ohio River Sanitation Commission for organic detection system improvements	1,000,000
300	W	Taylor County Commission, Sewer Extension	1,000,000
301	WY	Lincoln County for water treatment plant rehabilitation project	300,000
			,

operations for use as an alternative to fossil fuels. The Agency is directed to report on its progress in implementing this grant program, including a summary of the projects funded, estimates of greenhouse gases reduced and suggestions for future implementation of the program.

Section 106 Pollution Control Grants – The bill provides \$218,495,000 for pollution control grants authorized by Section 106 of the Clean Water Act. The House and Senate Appropriations Committees do not support the Agency's recent National Permit Discharge and Elimination System (NPDES) rulemaking to create an incentive pool of funds for States that charge NPDES fees and have not provided funds to implement this change. The Agency is directed to award Section 106 grants using the historic allocation formula. The Committees have also rejected the Agency's proposal to direct the entire amount appropriated for water quality monitoring to statistically representative monitoring programs and direct the Agency to follow the historic allocation criteria between State capacity building and national surveys, as provided in fiscal year 2008.

Underground Storage Tank Grants -- The amount remaining in this account and not moved to the LUST account, is directed to fund state activities not authorized by either section 9003(h) of the Solid Waste Disposal Act or the Energy Policy Act of 2005.

ADMINISTRATIVE PROVISIONS, ENVIRONMENTAL PROTECTION AGENCY

(INCLUDING RESCISSION OF FUNDS)

The bill includes two new administrative provisions which make permanent prior year limitations on the reimbursement of consultants, purchase of uniforms, and use of funds for facility construction projects. It also includes bill language concerning the Agency's use of Title 42 hiring authority. The bill accepts the President's proposal to reseind \$10,000,000 from prior year funds; however, it expands the potential sources of the rescission to all EPA accounts allows the Agency to use, as part of the rescission, STAG special project grants appropriated in fiscal-year 2002 or earlier which have unobligated balances.

Just 1 439

The bill includes a provision mandating that the Agency provide no less than \$6,500,000 from the Environmental Program and Management account for the Greenhouse Gas emissions reporting rule and restating the deadline for promulgation of a final rule, as directed by Public Law 110-161. That law directed EPA to use its existing authority under the Clean Air Act to develop and publish a rule requiring mandatory reporting of greenhouse gas emissions above appropriate thresholds in all sectors of the economy. The Committees are dismayed that the Agency missed its September 26, 2008 deadline to issue a draft rule and direct the Agency to redouble its efforts to meet the June 26, 2009 deadline to promulgate the final rule, as required by law.



The bill includes a \$10,000,000 rescission from the State and Tribal Assistance Grants Account as proposed in the budget request. The Committees further direct the Agency to take this rescission from the following programs:

(1) Unobligated balances from the Title II Construction Grants program;

(2) Unobligated prior-year balances from State categorical grant programs, and

(3) Balances from special project grants appropriated in fiscal year 2002 or earlier which have not been obligated on an approved grant as of July 1, 2009.

The Agency is directed to provide a report to the Committees outlining the allocation of the rescission 15 days prior to implementation.

TITLE III - RELATED AGENCIES

DEPARTMENT OF AGRICULTURE

FOREST SERVICE

FOREST AND RANGELAND RESEARCH

Appropriation enacted, 2008	\$285,926,000
Budget estimate	263,000,000
Bill, 2009	296,380,000
Comparisons:	
Appropriations, 2008	+10,454,000
Budget estimate, 2009	+33,380,000
•	

The detailed allocation of funding by program is included in the table at the end of this section of the statement; this includes an increase of \$4,000,000 for fixed costs. Within the funds provided there is a total increase above fiscal year 2008 of \$5,000,000 for priority global climate change research. The funding increase for climate change science should include carbon cycle science; carbon inventory and management; bioenergy and biomaterials; atmospheric deposition and watersheds; climate and air quality effects; and, social impacts and policy. In addition, the bill includes: \$400,000 for the Center for Bottomlands Hardwoods (MS); \$1,300,000 for Forest Products Lab equipment (WI); \$900,000 each for the Northeast States Research Cooperative Cooperatives in Vermont and New Hampshire and \$300,000 for this item in Maine.

STATE AND PRIVATE FORESTRY

Appropriation enacted, 2008	\$262,808,000
Budget estimate	109,500,000
Bill, 2009	265,861,000
Comparisons:	
Appropriations, 2008	+3,053,000
Budget estimate, 2009	+156,361,000

The detailed allocation of funding by program, activity and subactivity is included in the table at the end of this section of the statement. In addition, the bill also includes the following specific funding levels and directions:

Forest Health Management, Cooperative Lands. Within the funds provided there is a program increase of \$1,000,000 for emerald ash borer work in the Midwest and \$750,000 for gypsy moth suppression in the Mid-Atlantic area.

Forest Stewardship. Within the funds provided there is at least \$1,000,000 for the Chesapeake Bay program.

Forest Legacy. – The forest legacy program is funded at a total level of \$57,445,000, of which \$8,000,000 is derived from prior-year unobligated funds. This includes \$5,800,000 for program administration and \$51,645,000 for forest legacy projects. The Service is directed to fund projects in priority order according to the competitively-selected national priority list of projects.

Within the prioritized projects, the Service is directed to fund the ongoing South Branch, WV project at \$3,670,000. In addition, the Service is directed to fund the Eden Forest project in Vermont at \$1,800,000.

Urban and Community Forestry. Within the funds provided there is: \$50,000 for tree replacement in River Rouge, MI; \$500,000 for Seattle-Tacoma regional urban forestry (WA); \$1,000,000 to address impacts of Emerald ash borer in the Midwest, and \$300,000 for the Chicago GreenStreets Program to mitigate emerald ash borer infestation and promote urban forestry (IL).

Economic Action Program. Within the funds provided there is: \$300,000 for the University of Missouri's extension program for a woody biomass technology demonstration project; \$350,000 for the State of Vermont to fund forest products business development grants and technical assistance through the Vermont Wood Products Collaborative; \$500,000 to Purdue University to fund wood products technology development through the Hardwood Scanning Technology Center; \$200,000 to New Hampshire's Northern Forest Center to fund a sustainable forestry and forest products initiative; \$1,700,000 to the Service's Region 5 headquarters to continue infrastructure assistance grants for the region's small forest products businesses; and \$1,923,000 above the request to restore funding for the Wood Education and Resource Center in Princeton, West Virginia, to the fiscal year 2007 enacted level, for a total in all Service accounts of \$2,673,000.

NATIONAL FOREST SYSTEM

(INCLUDING RESCISSION OF FUNDS)

Appropriation enacted, 2008	\$1,469,579,000
Budget estimate	1,349,537,000
Bill, 2009	1,509,805,000
Comparisons:	-
Appropriations, 2008	+40,226,000
Budget estimate, 2009	+160,268,000

The detailed allocation of funding by program, activity and subactivity is included in the table at the end of this section of the statement. In addition, the bill also includes the following specific funding levels and directions:

Inventory and Monitoring. Within the funds provided, \$1,000,000 of the funds provided for the Threat Assessment Centers program is for the NASA Stennis Space Center in Mississippi to acquire remote sensing data to inventory and monitoring Federal and non-Federal lands as authorized by Title IV of Public Law 108–148, the Healthy Forests Restoration Act.

Recreation, Heritage, and Wilderness. The bill provides the fiscal year 2008 funding level, plus fixed costs, plus an increase of \$10,000,000. The Committees on Appropriations expect that each individual National Forest or Grassland will comply fully with all travel management regulatory requirements, particularly the science-based analysis in 36 CFR 212.5 (b)(1), the identification of unneeded roads in 36 CFR 212.5(b)(2), and the criteria for designation in 36 CFR 212.55(a) and (b). The Committees expect the Forest Service to identify priorities, and

associated resource requirements, to fully comply with the regulatory requirements of 36 CFR 212.5(b) (1) and (2).

Forest Products. The bill provides the budget request of \$322,666,000 plus an increase of \$10,000,000. The requested funds should be allocated as stipulated in the President's budget, following the Northwest Forest Plan. The funding increase should be used for those forests not covered by the Northwest Forest Plan that have budget shortfalls and capacity for additional, successful work.

The Service should consider all contract methods for implementing fuels reduction projects proposed on the Sierra and Sequoia National Forests, including the Kings River, Sugar Pine, Frog, and revised Ice projects, including stewardship contracting authority provided under Section 323 of Public Law 108–7, and utilize available agency funding to accomplish these multiple objectives.

Vegetation and Watershed Management. The bill supports the budget request to continue leafy spurge eradication on the Dakota Prairie Grasslands in conjunction with the Service's local partners. There is also a \$500,000 increase within available funding to remediate hazardous materials and other natural resource damage caused by drug cultivation on national forest lands; these funds should be distributed to support high-priority restoration needs following drug eradication activity.

Law Enforcement Operations. The bill provides \$135,500,000 for law enforcement operations. The Service is expected to use the increase above the request to fund uncontrollable costs, continue efforts to increase the eradication of marijuana from national forest lands and maximize the number of interagency drug enforcement operations conducted with Federal and non-Federal partners. In particular, funding for counterdrug operations on the Daniel Boone (KY) and Mark Twain (MO) National Forests shall be maintained at no less than their enacted levels.

Valles Caldera National Preserve. The bill includes \$4,000,000 for the Valles Caldera National Preserve Trust (NM). The increase over the enacted level should be used to fund capital improvements for the preserve.

Land Between the Lakes. The bill includes the budget request of at least \$8,200,000 in appropriated funds to support activities at the Land Between the Lakes National Recreation Area (KY and TN).

Rescission. The bill rescinds \$5,000,000 in unobligated, prior balances as proposed in the budget request. The bill language is within the National forest system appropriation instead of as a General Provision as proposed by the Administration.

CAPITAL IMPROVEMENT AND MAINTENANCE

(INCLUDING TRANSFER OF FUNDS)

Appropriation enacted, 2008	\$464,768,000
Budget estimate	405,788,000
Bill, 2009	482,393,000
Comparisons:	
Appropriations, 2008	+17,625,000
Budget estimate, 2009	+76,605,000

The detailed allocation of funding by program, activity and subactivity is included in the table at the end of this section of the statement. In addition, the bill also includes the following specific funding levels and directions:

Facilities Construction. Within the funds provided there is: \$200,000 to begin Timberline Lodge water system upgrades (OR); \$600,000 for the Keenwild fire helicopter base, CA; \$185,000 for Uwharrie NF electrical upgrades, NC; \$250,000 for Sumter NF access improvements, SC; \$300,000 for the Kinzua recreation facility, PA; \$1,271,000 for facilities improvements on the Monongahela NF, WV; \$2,500,000 for construction of research field stations and support infrastructure in Hawaii; and \$1,500,000 for construction of a new work station for the Cherokee NF in Tennessee.

Roads Maintenance and Construction. The bill includes \$162,500,000 for road maintenance and \$66,325,000 for road construction; these allocations reflect new information from the Forest Service concerning appropriate allocations for maintenance versus construction. The construction activity includes \$1,000,000 for road improvements on the Tongass National Forest (AK) and \$825,000 for road improvements on the Monongahela National Forest (WV).

The Service should provide a report to the Committees on Appropriations by May 15, 2009 on road maintenance needs and policy options for designating portions of the Forest Service road system so it would be eligible for the next highway bill funding in a manner similar to Interior department bureaus.

Trails Maintenance and Construction. The trail maintenance activity should especially consider the needs of the Pacific Crest National Scenic Trail and the Florida National Scenic Trail. Within the funds for trail construction there is \$300,000 for the Humboldt-Toyaibe National Forest (NV) to construct the Reno-to-Tahoe Rim Trail and \$350,000 for the Monongahela National Forest (WV) trail improvements.

The bill retains previous base funding for maintenance, construction, and operation of the network of national scenic and historic trails; they should be funded at no less than the enacted level.

Legacy Road and Trail Remediation. The bill provides \$50,000,000 to expand the effort begun last year to begin to remedy the extensive backlog of roads and trails which harm the environment and provide poor public service. The Service should use legacy road and trail remediation funding in a strategic effort to decommission and fix roads and trails in

environmentally sensitive areas, focusing on those areas where Forest Service roads may be contributing to water quality problems in streams and water bodies which support threatened, endangered or sensitive species. The Service should utilize public input to help select legacy road and trail remediation projects, and report back to the Committees on Appropriations on the selected projects, and make its selection process and implementation activities readily apparent on the agencies web site.

LAND ACQUISITION

Appropriation enacted, 2008 \$41,827,000 Budget estimate 5,000,000 Bill, 2009 49,775,000

Comparisons:

Appropriations, 2008 +7,948,000 Budget estimate, 2009 +44,775,000

State	Project Description	Amount
AL	Alabama National Forests	\$1,250,000
CA	Angeles NF	2,000,000
CA	Los Padres NF	1,000,000
CA	Cleveland NF	3,000,000
CA	Pacific Crest National Scenic Trail	500,000
CA	Tahoe and El Dorado NF	2,500,000
СО	Arapaho NF	3,000,000
CO	Uncompahgre NF	1,250,000
FL	Florida National Scenic Trail	500,000
MN	Superior NF	1,000,000
MT	Gallatin NF	4,000,000
NM	Cibola NF	2,600,000
OR/WA	Columbia River Gorge	2,000,000
SD	Black Hills NF	1,900,000
TN	Cherokee NF- TN Mountains	5,000,000
UT	Wasatch-Cache NF	2,000,000
VA/WV	George Washington and Jefferson NF	1,775,000
VT	Green Mountain NF	3,000,000
WI	Chequamegon-Nicolet NF	2,000,000
	Delayed Project Savings	-1,000,000
	Subtotal, Line Item Projects	39,275,000
	Acquisition Management	8,000,000
	Equalization	1,000,000
	Inholdings	1,500,000
	Total, FS Land Acquisition	\$49,775,000

The Service is directed to submit the proposed allocation of the delayed project savings to the House and Senate Committees on Appropriations for approval.

The Service is directed to provide up to \$250,000 for the Daniel Boone National Forest out of the funding provided for inholdings.

ACQUISITION OF LANDS FOR NATIONAL FORESTS SPECIAL ACTS

Appropriation enacted, 2008	\$1,037,000
Budget estimate	1,050,000
Bill, 2009	1,050,000
Comparisons:	
Appropriations, 2008	+13,000
Budget estimate, 2009	0

The bill provides the funding requested for Acquisition of Lands for National Forests Special Acts.

ACQUISITION OF LANDS TO COMPLETE LAND EXCHANGES

Appropriation enacted, 2008	\$227,000
Budget estimate	250,000
Bill, 2009	250,000
Comparisons:	
Appropriations, 2008	+23,000
Budget estimate, 2009	0

The bill provides the funding requested for Acquisition of Lands to Complete Land Exchanges.

RANGE BETTERMENT FUND

Appropriation enacted, 2008	\$3,750,000
Budget estimate	3,600,000
Bill, 2009	3,600,000
Comparisons:	
Appropriations, 2008	-150,000
Budget estimate, 2009	0

The bill provides the funding requested for the Range Betterment Fund.

GIFTS, DONATIONS AND BEQUESTS FOR FOREST AND RANGELAND RESEARCH

Appropriation enacted, 2008	\$55,000
Budget estimate	50,000 .
Bill, 2009	50,000
Comparisons:	
Appropriations, 2008	-5,000
Budget estimate, 2009	0

The bill provides the funding requested for Gifts, Donations and Bequests for Forest and Rangeland Research.

MANAGEMENT OF NATIONAL FOREST LANDS FOR SUBSISTENCE USES

Appropriation enacted, 2008	\$4,974,000
Budget estimate	0
Bill, 2009	5,000,000
Comparisons:	
Appropriations, 2008	+26,000
Budget estimate, 2009	+5.000.000

The bill provides \$5,000,000 for Management of National Forest Lands for Subsistence Uses.

WILDLAND FIRE MANAGEMENT

(INCLUDING TRANSFERS OF FUNDS)

Appropriation enacted, 2008	\$1,943,477,000
Budget estimate	1,976,592,000
Bill, 2009	2,131,630,000
Comparisons:	
Appropriations, 2008	+188,153,000
Budget estimate, 2009	+155,038,000

The detailed allocation of funding by program, activity and subactivity is included in the table at the end of this section of the statement. In addition, the bill also includes the following specific funding levels and directions:

Preparedness. The bill provides the fiscal year 2008 funding level, plus \$6,181,000 for fixed costs, plus \$3,000,000 000 to continue the firefighter retention initiative funded through P.L. 110-329. The Forest Service should maintain the levels of readiness needed for public safety that were established in fiscal year 2007. The Forest Service should analyze current readiness levels to determine whether maintaining preparedness resources in the field at a level not less than that established in fiscal year 2007 will, based on the best information available, result in lower overall firefighting costs. If the Forest Service makes such a determination, the Service

should adjust the levels for preparedness and suppression funding accordingly and report on these adjustments to the House and Senate Committees on Appropriations. The Secretary of Agriculture should advise the House and Senate Committees on Appropriations in writing prior to the decision. In the future, the Committees on Appropriations expect the Service to request preparedness budgets that adequately cover the costs of readiness activities without undue shifts of expenses to the suppression appropriation.

The Committees are very concerned that the Service has not yet finalized or implemented a comprehensive plan to improve firefighter recruitment and retention in Region 5, despite documented vacancies in firefighting positions. The Committees understand that the Service is still studying a range of options to improve firefighter recruitment and retention in Region 5 and other high-risk areas of the nation, including changes to pay rates and scheduling flexibility. Further delay is not acceptable. The Service is directed to provide a comprehensive recruitment and retention plan, including a full spending plan for the funds appropriated in P.L. 110-329, to the Committees by no later than March 1, 2009.

Fire suppression operations. The bill provides the request, \$993,947,000, for fire operations, an increase of \$148,327,000 above the fiscal year 2008 non-emergency funding level. The Forest Service and the Department of the Interior should continue reports required previously and examine, using independent panels, any individual wildfire incident which results in expenses greater than \$10,000,000.

18,000,000)

Hazardous Fuels. The bill provides \$328,086,000 for the hazardous fuels reduction program, an increase of \$17,914,000 above the fiscal year 2008 level. This funding increase should be used in those areas facing the greatest risk from wildfires because of excessive fuel loads.

The Forest Service should provide no less than \$26,200,000 for the Quincy Library Group's hazardous fuels reduction activities (CA) as proposed in the request.

Rehabilitation. The bill provides \$11,500,000 to continue the rehabilitation of burned areas program as in fiscal year 2008; the Administration request eliminated this program.

Fire Plan Research and Development. The bill provides \$23,917,000 to continue the fire plan research and development program.

Forest Health Management Federal Lands. The bill provides \$17,252,000 for Federal lands forest health management, which includes the requested funding plus \$3,000,000 for a western bark beetle initiative. The increase should be allocated using the National Insect and Disease Risk map; the Service should focus its efforts on areas where tree mortality is expected to exceed at least 25 percent over the next 15 years.

Forest Health Management Cooperative Lands. The bill provides \$9,928,000 to continue the cooperative lands forest health program.

State Fire Assistance. The bill provides \$55,000,000 for State fire assistance, an increase of \$19,996,000 above the request. Within the funds provided, \$5,000,000 shall be provided to the South Lake Tahoe Public Utility District for the Lake Tahoe Community Fire Protection Project. These funds should be used by local utility districts to fund their highest priority fire protection projects such as increasing water pressure or installing new fire hydrants. Funds are to be matched by local water utility districts on at least a one-to-one basis.

Volunteer Fire Assistance. The bill provides \$9,000,000 for volunteer fire assistance, an increase of \$1,000,000 above the request.

ADMINISTRATIVE PROVISIONS, FOREST SERVICE

The bill includes administrative provisions similar to previous years. This includes limiting transfers to the USDA for reimbursable charges to the requested amount and allowing up to \$50,000,000 to be assessed for fire, administrative and other facilities maintenance. The bill provides \$3,000,000 for the National Forest Foundation and \$3,000,000 for the National Fish and Wildlife Foundation; it is acceptable for these foundations to make grants to Federal recipients, including Forest Service offices. Bill language in Title IV, General Provisions, prevents any funding for the competitive sourcing program.

DEPARTMENT OF HEALTH AND HUMAN SERVICES

INDIAN HEALTH SERVICE

INDIAN HEALTH SERVICES

Appropriation enacted, 2008	\$2,971,535,000
Budget estimate	2,971,533,000
Bill, 2009	3,190,956,000
Comparisons:	
Appropriations, 2008	+219,421,000
Budget estimate, 2009	+219,423,000

The detailed allocation of funding by program area and activity for the Indian Health Services account is included in the table at the end of this section of the statement. In addition to specifying these amounts, the agreement includes the following directions:

6:11:0

Domestic violence within the American Indian and Alaska Native (AI/AN) communities continues to be an area of serious concern. Children in these communities have the second highest rate of maltreatment in the country, and one in three AI/AN women will be physically or sexually abused in her lifetime. In order to provide the Indian Health Service (IHS) with additional tools to better address child and family violence in AI/AN communities, the bill includes \$7,500,000 to implement a nationally coordinated domestic violence prevention initiative. With these funds, the IHS is encouraged to further expand its outreach advocacy programs into Native communities, expand the Domestic Violence and Sexual Assault Pilot project already in operation; and use a portion of the funding for training and the purchase of forensic equipment to support the Sexual Assault Nurse Examiner program (SANE). Within 90 days of enactment, the Service should provide a brief outline of how funds will be allocated, and an assessment of next steps to be taken to further advance the various components of this initiative in the coming fiscal year. The report should also address the Service's progress in developing standardized sexual assault policies, as well as a cost estimate for full implementation of the SANE program.

An additional amount of \$2,500,000 is provided to support the Service's health information technology efforts. The House and Senate Committees on Appropriations view the various

components of this program – from electronic records management to telehealth technologies – as essential to the increased availability of quality health services throughout Indian Country.

The Service, and particularly the Director of Oral Health, is strongly encouraged to redouble its efforts to address the alarmingly high vacancy rates among health professionals, for example 31 percent among dental professionals, in the Indian Health Service. Therefore, an increase of \$8,299,000 over the fiscal year 2008 enacted level has been provided for Dental Services in order to maintain current levels of care and provide for the staffing of new facilities.

The bill provides \$16,391,000 to continue the grant program to treat and prevent methamphetamine abuse. This is an increase of \$2,609,000 over the amount provided in fiscal year 2008, and it is expected that the Service will use a portion of the funding for the treatment of behavioral and mental health problems associated with methamphetamine use. To determine the effectiveness of this program, which was initiated in fiscal year 2008, the Service is directed to report on the progress, accomplishments, and achievements of this program to the Committees on Appropriations within 60 days of enactment of this legislation. In addition, the Service is encouraged to participate in the Fetal Alcohol Spectrum Disorders and Alcohol Screening, Intervention and Referral Initiative.

The Indian Health Service is directed to use the Indian Health Care Improvement Fund to bring the units with the highest level of need up to at least 40 percent before allocating funds to units with needs above 40 percent.

Within the resources available to the Hospitals and Clinics program, the Service is encouraged to provide such assistance as may be necessary for the newly formed Nevada Indian Health Board to fully establish its operations.

Within the amount provided for Indian Health Professions, it is expected that the Service will fund the InMed, RAIN and InPsych programs at no less than the current levels and manage them the same manner as in prior years. The Service is also expected to use health professions program funding for loan repayment and scholarship programs to encourage increased recruitment and retention of health professionals.

The Service is directed to re-examine the policies it currently has in place for the integration of newly recognized tribes into the IHS system. There have been complaints regarding the length of time it now takes for a newly recognized tribe to obtain the funding and services to which it is entitled under the law. While acknowledging the budgetary constraints within which the IHS must operate, it is not unreasonable for newly recognized tribes to expect that a process would be in place for the prompt assessment of tribal needs, the subsequent development of a specific plan for the delivery of health services and funding, and a timeline for doing so. The Service is directed to report to the Committees on Appropriations within 90 days of enactment of this legislation with recommendations for the improvement of the current ad hoc system.

INDIAN HEALTH FACILITIES

Appropriation enacted, 2008 \$374,646,000
Budget estimate \$353,329,000
Bill, 2009 \$390,168,000
Comparisons:

Appropriations, 2008 +15,522,000
Budget estimate, 2009 +36,839,000

bill

The detailed allocation of funding by program area and activity for the Indian Health Facilities account is included in the table at the end of this section of the statement. In addition to specifying these amounts, the agreement includes the following directions:

The bill provides \$40,000,000 for health facilities construction, but it does not allocate specific projects within that amount. Instead, the Service is directed to select projects from the priority list based upon readiness, as well as need, and report to the Committees on Appropriations within 60 days of enactment on the specific construction projects it intends to fund. It is expected that facilities funding will continue to be distributed in a manner that addresses the fluctuating annual workload and maintains parity among tribes and Indian Health Service areas as the workload shifts. The Service is further expected to use savings achieved from completed health care facilities construction projects to continue other high priority projects from the Service's construction list.

The high vacancy rate of health professionals in the Indian Health Service has not been substantially alleviated by current recruitment and retention efforts. To the extent possible, the Service is encouraged to use the construction and improvement of staffing quarters as a vital tool to recruit and retain these health professionals.

Within the overall amount provided for construction, the House and Senate Committees on Appropriations recommend \$500,000 for new mobile dental units. There is a concern, however, that high dental vacancy rates have left newly constructed units unstaffed. The Service should attempt in the distribution of these funds to ensure that staffing will be available for new units and that construction can be initiated in an expeditious manner once funds are committed.

No resources have been provided for the joint venture and small ambulatory grants programs because all qualified projects on the existing list have been completed. These programs have broad support, and the Service is directed to initiate new solicitations for both in this fiscal year. As in the past, the Service is encouraged to provide additional credit to tribes that are willing to provide full funding for facility equipment in addition to providing full funding for facility construction when determining priorities for project funding under the joint ventures program for hospitals and clinics.

The recent GAO findings on the Indian Health Service's inventory management system are of particular concern. Although the IHS has reportedly taken steps to address the issues specifically identified in the report, the GAO is directed to conduct a follow-up investigation of the Service's inventory management system to ensure that proper safeguards have been put in place to ensure full accountability. In addition, the IHS is strongly encouraged to evaluate its entire inventory management system, take necessary steps to correct any deficiencies, and report to the Committees on Appropriations on these efforts no later than 60 days after enactment of this Act.

An amount of up to \$2,700,000 from within funds from both the "Facilities" and "Services" accounts is designated in the bill for the purchase of ambulances through an existing agreement with the General Services Administration. This is an increase of \$1,700,000 from previous years and reflects the current GSA estimate of \$100,000 per replacement vehicle.

NATIONAL INSTITUTES OF HEALTH

NATIONAL INSTITUTE OF ENVIRONMENTAL HEALTH SCIENCES

Appropriation enacted, 2008	\$77,546,000
Budget estimate	77,546,000
Bill, 2009	78,074,000
Comparisons:	
Appropriations, 2008	+528,000
Budget estimate, 2009	+528,000

The bill includes an increase of \$528,000 above the request to provide training for as many as 6500 additional workers.

AGENCY FOR TOXIC SUBSTANCES AND DISEASE REGISTRY

TOXIC SUBSTANCES AND ENVIRONMENTAL PUBLIC HEALTH

Appropriation enacted, 2008	\$74,039,000
Budget estimate	72,882,000
Bill, 2009	74,039,000
Comparisons:	
Appropriations, 2008	0
Budget estimate, 2009	+1,157,000

The bill restores funding for the Agency for Toxic Substances and Disease Registry to the prior year level. The Bill reinstates prior year language concerning the number of toxicological profiles reviewed in one year. The Agency is encouraged to continue its support for minority health professions. The Government Accountability Office is directed to review the indirect / administrative costs paid to the Centers for Disease Control and report to the House and Senate Appropriations Committees by May 15, 2009.

OTHER RELATED AGENCIES

EXECUTIVE OFFICE OF THE PRESIDENT

COUNCIL ON ENVIRONMENTAL QUALITY AND OFFICE OF ENVIRONMENTAL QUALITY

Appropriation enacted, 2008	\$2,661,000
Budget estimate	2,703,000
Bill, 2009	2,703,000
Comparisons:	
Appropriations, 2008	+42,000
Budget estimate, 2009	. 0

The bill provides the amount requested by the President.

CHEMICAL SAFETY AND HAZARD INVESTIGATION BOARD

SALARIES AND EXPENSES

(INCLUDING TRANSFER OF FUNDS)

Appropriation enacted, 2008

Budget estimate

Bill, 2009

Comparisons:

Appropriations, 2008

Budget estimate, 2009

(INCLUDING TRANSFER OF FUNDS)

\$9,263,000

9,499,000

\$10,199,000

+936,000

+700,000

Within the amount provided, \$400,000 is for three additional investigators. In addition, the bill includes language to transfer \$300,000 to the Environmental Protection Agency Inspector General (IG) Account to fund the costs associated with performing the IG function for the Board. The bill does not include funds requested for a Knowledge Manager or additional video production. In response to a recent review by the General Accountability Office, the Board is directed to issue the regulation called for in Section 112(r)(6) of the Clean Air Act, to submit a Human Resources plan within 6 months of enactment of this bill, and to submit quarterly reports on implementation of the GAO recommendations. The Board is encouraged to establish a regional presence in a geographic area with the most likely accident occurrences.

OFFICE OF NAVAJO AND HOPI INDIAN RELOCATION

SALARIES AND EXPENSES

Appropriation enacted, 2008	\$8,860,000
Budget estimate	7,530,000
Bill, 2009	7,530,000
Comparisons	

Appropriations, 2008 -1,330,000 Budget estimate, 2009

The bill provides \$7,530,000, as requested, for the Office of Navajo and Hopi Indian Relocation, Salaries and Expenses.

INSITITUTE OF AMERICAN INDIAN AND ALASKA NATIVE CULTURE AND ARTS DEVELOPMENT

PAYMENT TO THE INSTITUTE

Appropriation enacted, 2008	\$7,183,000
Budget estimate	7,900,000
Bill, 2009	7,900,000
Comparisons	

Comparisons:

Appropriations, 2008 +717,000 Budget estimate, 2009

The bill provides \$7,900,000, as requested, for the Institute of American Indian and Alaska Native Culture and Arts Development.

SMITHSONIAN INSTITUTION

SALARIES AND EXPENSES

Appropriation enacted, 2008	\$562,434,000
Budget estimate	588,400,000
Bill, 2009	593,400,000
Comparisons.	•

Appropriations, 2008 +30.966,000 Budget estimate, 2009 +5,000,000

The detailed allocation of funding by program area and activity for the Salaries and Expenses account of the Smithsonian Institution is included in the table at the end of this section of the statement. This allocation reflects the decision to reallocate \$10,000,000 from the budget request for facilities to restore reductions proposed in the budget for public programs, education, and research. The reallocation includes \$5,000,000 from facility services in the Salaries and Expenses account and \$5,000,000 from facilities planning in the Facilities Capital account. While the bill maintains the traditional structure for appropriating facility funding in the two

accounts, the House and Senate Committees on Appropriations request that the Secretary of the Smithsonian review this structure to determine whether a consolidation of these funds under the Facilities Capital account would provide a more systemic review of facility funding requirements throughout the Institution.

Government Accountability Office Review of Reform Process. The House and Senate Committees on Appropriations believe that much progress has been made by the Smithsonian to address the failures which contributed to a decline in Congressional and public confidence in the management and governance of the Smithsonian Institution. The appointment of a new Secretary, the restructuring of a more active Board of Regents, and the adoption of a series of policy changes to correct fiscal and management failures are very positive signs. The Committees believe, however, that these are only the initial steps and that a continuing commitment to reform, especially to the principals of fiscal stewardship of public resources, and to accountability and openness, are essential. The Committees request that the Government Accountability Office conduct a thorough review of the reform process and submit a progress report to the Committees no later than December 31, 2009.

National Zoo. The House and Senate Committees on Appropriations are pleased that the National Zoo has recently received full accreditation from the Association of Zoos and Aquariums (AZA). The Committees recognize, however, that maintaining accreditation is an ongoing process and encourage the Smithsonian to give priority in allocating resources to meet continuing staffing needs identified during this year's AZA review.

FACILITIES CAPITAL

Appropriation enacted, 2008	\$105,429,000
Budget estimate	128,000,000
Bill, 2009	123,000,000
Comparisons:	
Appropriations, 2008	+17,571,000
Budget estimate, 2009	-5.000.000

The detailed allocation of funding by program area and activity for the Facilities Capital account of the Smithsonian Institution is included in the table at the end of this section of the statement.

LEGACY FUND

Appropriation enacted, 2008	\$14,766,000
Budget estimate	0
Bill, 2009	15,000,000
Comparisons:	
Appropriations, 2008	+234,000
Budget estimate, 2009	+15,000,000

The bill includes \$15,000,000 for the Legacy Fund established in fiscal year 2008 to address major facility repair needs at the Smithsonian Institution. Funds are to be matched by private donations on a dollar for dollar basis. The Committees on Appropriations are agreed that these

funds are for critical repair and rehabilitation projects which are part of the Smithsonian's \$2,500,000,000 backlog. Legacy Funds are not to be used for programmatic activity, exhibit installation, expansion of existing facilities or construction of new facilities.

NATIONAL GALLERY OF ART

SALARIES AND EXPENSES

Appropriation enacted, 2008	\$100,130,000
Budget estimate	101,741,000
Bill, 2009	105,388,000
Comparisons:	•
Appropriations, 2008	+5,258,000
Budget estimate, 2009	+3,647,000

The detailed allocation of funding by program for this account is included in the table at the end of this section of the statement. In addition to these specific amounts, the bill includes language mandating not more than \$3,350,000 for special exhibition programs. The remaining increases to each program are directed to fixed costs and restoration of base programs.

REPAIR, RESTORATION AND RENOVATION OF BUILDINGS

Appropriation enacted, 2008	\$17,736,000
Budget estimate	16,259,000
Bill, 2009	17,368,000
Comparisons:	
Appropriations, 2008	-368,000
Budget estimate, 2009	+1,109,000

The bill includes an increase of \$1,109,000 above the request to continue the Gallery's progress on its Master Facilities Plan.

JOHN F. KENNEDY CENTER FOR THE PERFORMING ARTS

OPERATIONS AND MAINTENANCE

Appropriation enacted, 2008	\$19,885,000
Budget estimate	21,300,000
Bill, 2009	21,300,000
Comparisons:	
Appropriations, 2008	+1,415,000
Budget estimate, 2009	0

The bill provides the request for the Operations and Maintenance account.

CAPITAL REPAIR AND RESTORATION

Appropriation enacted, 2008	\$22,789,000
Budget estimate	12,000,000
Bill, 2009	15,064,000

Comparisons:

Appropriations, 2008 -7,725,000 Budget estimate, 2009 +3,064,000

The bill includes an increase of \$3,064,000 above the request for major renovation projects including exterior marble cladding and building-wide electrical upgrades.

WOODROW WILSON INTERNATIONAL CENTER FOR SCHOLARS

SALARIES AND EXPENSES

Appropriation enacted, 2008	\$9,844,000
Budget estimate	8,857,000
Bill, 2009	10,000,000
Comparisons:	
Appropriations, 2008	+156,000
Budget estimate, 2009	+1,143,000

The legislation provides \$10,000,000 for the Woodrow Wilson International Center for Scholars.

NATIONAL FOUNDATION ON THE ARTS AND HUMANITIES

NATIONAL ENDOWMENT FOR THE ARTS

GRANTS AND ADMINISTRATION

(INCLUDING TRANSFER OF FUNDS)

Appropriation enacted, 2008	\$144,706,000
Budget estimate	128,412,000
Bill, 2009	155,000,000
Comparisons:	
Appropriations, 2008	+10,294,000

Budget estimate, 2009

The detailed allocation of funding by program area and activity for the National Endowment for the Arts is included in the table at the end of this section of the statement.

+26,588,000

NATIONAL ENDOWMENT FOR THE HUMANITIES

GRANTS AND ADMINISTRATION

(including Matching Grants)

Appropriation enacted, 2008	\$144,707,000
Budget estimate	144,355,000
Bill, 2009	155,000,000
Comparisons:	

Appropriations, 2008 +10,293,000 +10,645,000 Budget estimate, 2009

The detailed allocation of funding by program area and activity for the National Endowment for the Humanities is included in the table at the end of this section of the statement. The bill combines the requests for "Grants and Administration" and "Matching Grants" into a single appropriations account. This modification is for administrative reasons only and has no programmatic impact.

COMMISSION OF FINE ARTS

SALARIES AND EXPENSES

Appropriation enacted, 2008	\$2,059,000
Budget estimate	2,234,000
Bill, 2009	2,234,000
Comparisons:	
Appropriations, 2008	+175,000
Budget estimate, 2009	0
 * 	

The bill provides \$2,234,000 for the Commission of Fine Arts.

NATIONAL CAPITAL ARTS AND CULTURAL AFFAIRS

Appropriation enacted, 2008	\$8,367,000
Budget estimate	0
Bill, 2009	9,500,000
Comparisons:	
Appropriations, 2008	+1,133,000
Budget estimate, 2009	+9,500,000

The bill provides \$9,500,000 for the National Capital Arts and Cultural Affairs grant program. Language in the accompanying Act increases the maximum allowable grant level to \$650,000 per recipient per year.

ADVISORY COUNCIL ON HISTORIC PRESERVATION

SALARIES AND EXPENSES

Appropriation enacted, 2008 \$5,265,000
Budget estimate 5,498,000
Bill, 2009 5,498,000

Comparisons:

Appropriations, 2008 +233,000 Budget estimate, 2009 0

The bill provides \$5,498,000 for the Advisory Council on Historic Preservation.

NATIONAL CAPITAL PLANNING COMMISSION

SALARIES AND EXPENSES

Appropriation enacted, 2008 \$8,136,000

Budget estimate 8,328,000

Bill, 2009 8,328,000

Comparisons: +192,000

Budget estimate, 2009 0

The legislation provides \$8,328,000 for the National Capital Planning Commission.

UNITED STATES HOLOCAUST MEMORIAL MUSEUM

HOLOCAUST MEMORIAL MUSEUM

Appropriation enacted, 2008 \$44,786,000

Budget estimate 46,839,000

Bill, 2009 47,260,000

Comparisons: +2,474,000

Appropriations, 2008 +2,474,000 Budget estimate, 2009 +421,000

The bill provides \$47,260,000 for the United States Holocaust Memorial Museum.

PRESIDIO TRUST

PRESIDIO TRUST FUND

Appropriation enacted, 2008	\$22,051,000
Budget estimate	17,450,000
Bill, 2009	17,450,000
Comparisons:	
Appropriations, 2008	-4,601,000
Rudget estimate 2009	0

The bill provides the same amount requested by the President for the Presidio Trust.

DWIGHT D. EISENHOWER MEMORIAL COMMISSION

SALARIES AND EXPENSES

Appropriation enacted, 2008	\$1,969,000	
Budget estimate	3,000,000	
Bill, 2009	2,000,000	1.
Comparisons:		-(+
Comparisons: Appropriations, 2008	(31,000	—(+

The bill provides \$2,000,000 for the Dwight D. Eisenhower Memorial Commission. This amount will continue the process of refining the design and fund raising plans for the Memorial.

DWIGHT D. EISENHOWER MEMORIAL COMMISSION

CONSTRUCTION DESIGN

Appropriation enacted, 2008	\$	0
Budget estimate	16,000),000
Bill, 2009		0
Comparisons:		
Appropriations, 2008		0
Budget estimate, 2009	- 16,00	0,000

The bill does not include any funding to begin construction.

TITLE IV – GENERAL PROVISIONS (INCLUDING TRANSFERS OF FUNDS)

- Sec. 401: Retains a provision on consulting services.
- Sec. 402: Retains a provision limiting certain activities related to support or opposition to legislative proposals.
- Sec. 403: Retains provision which provides that appropriations in the bill are available only for the current fiscal year, unless otherwise stated.
- Sec. 404: Retains a provision prohibiting funds for certain personal services.
- Sec. 405: Retains a provision which limits overhead charges, deductions, reserves or holdbacks for certain functions.
- Sec. 406: Retains a provision limiting transfer of funds except as provided in this or other Acts.
- Sec. 407: Retains a provision prohibiting the sale of giant sequoia trees.
- Sec. 408: Retains a provision limiting funds for patents for mining or mill site claims.
- Sec. 409: Includes a provision limiting payments for BIA and IHS contract support costs in past years to the funds available in law.
- Sec. 410: Retains a provision regarding Forest Service land management planning.
- Sec. 411: Retains a provision limiting certain mineral, oil and gas leasing activities within the boundaries of certain National Monuments.
- Sec. 412: Retains a provision concerning wildfire suppression assistance with foreign countries.
- Sec. 413: Retains a provision pertaining to the awarding of federal contracts by the Secretaries of Agriculture and Interior in certain disadvantaged communities.
- Sec. 414: Prohibits the use of any funds in this or any other Act for competitive sourcing studies and associated activities involving the Forest Service.
- Sec. 415: Retains a provision which restricts funding for acquisition of land from being used for declarations of taking or complaints in condemnation.
- Sec. 416: Prohibits the use of funds by the EPA to amend the Maximum Achievable Control Technology Standards.
- Sec. 417: Extends a provision which provides authority for Utah to work cooperatively on Forest Service lands.
- Sec. 418: Extends the Service First authorities for the Department of the Interior and the Forest Service to combine certain administrative functions.

Sec. 419: Includes provision that extends the authority of the Shasta-Trinity National Forest to retain receipts from marina facilities, consistent with other recreation sites managed under the Federal Lands Recreation Enhancement Act.

Sec. 420: Includes a provision to authorize a transfer of \$8,000,000 from the Environmental Protection Agency to the Department of the Navy to fund efforts to monitor and remediate groundwater contamination and other pollution sources at Hunter's Point Naval Shipyard in San Francisco, CA. These funds shall be awarded competitively.

Sec 421: Includes a provision making a minor modification to the boundaries of the Tongass National Forest in Alaska.

Sec. 422: Extends the Forest Service Realignment and Enhancement Act of 2005 authority through 2011, and makes a minor amendment to Title V of that Act.

Sec. 423: Includes a provision providing the Lake Tahoe Basin Management Unit of the Forest Service, CAJ and NV, authority to conduct up to 5,000 acres of hazardous fuels treatments under a categorical exclusion from NEPA, with additional conditions. Projects are to be conducted consistent with the Lake Tahoe Basin Multi-Jurisdictional Fuel Reduction and Wildfire Prevention Strategy published in December 2007, as updated. Acres treated with more than one prescription shall count as one acre for purposes of the 5,000-acre limit. The categorical exclusion cannot be used for projects in wilderness areas, or projects that involve new permanent roads.

Sec. 424: Includes a provision directing the Administrator of the Environmental Protection Agency to reconsider and issue a decision on California's waiver request on the regulation of Greenhouse Gas emissions from motor vehicles.

Sec. 425: Includes a provision prohibiting the use of funds to implement the "Toxics Release Inventory Burden Reduction Final Rule" (71 Fed. Reg. 76932) and reinstating the previous version of the rule. The Committees note that the rule being reversed exempted more than 3,500 manufacturing facilities from reporting toxic chemical releases to the public.

Sec. 426: Amends existing law to continue for one year certain authorities to renew grazing permits or leases administered by the Forest Service or Department of the Interior.

Sec. 427: Transfers certain Job Corps centers and staff from the Department of the Interior to the Forest Service, including the Centennial, Collbran, Columbia Basin, Fort Simcoe, Treasure Lake, and Weber Basin Job Corps centers.

Sec. 428: Amends existing law regarding the applicability of Healthy Forest Restoration Act procedures for projects treating hazardous fuels under the Herger-Feinstein Quincy Library Group Forest Recovery Act.

Sec. 429: Includes a new section designating funding for projects and purposes as described in the following table:

Finsert 659



Sec. 429. Includes a provision that allows the Secretary of Interior and the Secretary of Commerce to withdraw the final rule relating to the "Interagency Cooperation under the Endangered Species Act" issued by the U.S. Fish and Wildlife Service and the National Marine Fisheries Service; and that allows the Secretary of the Interior to withdraw the final rule relating to "Endangered and Threatened Wildlife and Plants; Special Rule for the Polar Bear" issued by the U.S. Fish and Wildlife Service. Should the Secretaries exercise this authority, the rules that were in place previous to December 10, 2008 would continue to be in effect.

Sec. 429: Includes a new section designating funding for projects and purposes as described in the following table:

Congressionally Directed Spending Fogus 2-40

(Insert table at this point)

Disclosure of Earmarks and Congressionally Directed Spending Items

Following is a list of congressional earmarks and congressionally directed spending items (as defined in clause 9 of rule XXI of the Rules of the House of Representatives and rule XLIV of the Standing Rules of the Senate, respectively) included in this explanatory statement, along with the name of each Senator, House Member, Delegate, or Resident Commissioner who submitted a request to the Committee of jurisdiction for each item so identified. The explanatory statement does not contain any limited tax benefits or limited tariff benefits as defined in the applicable House and Senate rules.

(Insert table at this point) Poser 1-48

Reprogramming Guidelines


The reprogramming requirements for fiscal year 2009 applicable to funds appropriated in this Act for programs under the jurisdiction of the Interior, Environment and Related Agencies Subcommittees remain the same as in effect for fiscal year 2008 with one exception (see H. Rept. 110-187, pages 190-191). In addition to these requirements, the Committees on Appropriations direct that all major reorganizations be submitted for review prior to their implementation.

Workforce planning

The Department of the Interior is a highly staff-intensive agency employing approximately 70,000 people. This staff is distributed throughout eight major bureaus and numerous other offices. Similarly, the Environmental Protection Agency, which employs over 17,000 staff, has 12 offices within headquarters, 10 regions and scores of laboratories and centers, while the Forest Service has over 30,000 employees in over 750 offices in 48 States and territories. The Committees on Appropriations are concerned that workforce plans for the Department of the Interior, the Environmental Protection Agency and the Forest Service are in many cases outdated and that no comprehensive review of appropriate staffing needs for the future has been undertaken. The Committees request that the Government Accountability Office conduct a review of existing workforce planning processes throughout these institutions and make recommendations for changes based on appropriate best-practices models used by other federal agencies. The Committees request this report be submitted no later than December 31, 2009.

INTERIOR/ENVIRONMENT

Agency	Account	State	Project	Amount
Bureau of Land Management	Management of Lands and Resources	co	Shipment and storage of oil shale core samples	\$1,000,000
Bureau of Land Management	Management of Lands and Resources	NM	Galisteo Basin Archaeological Sites Protection	\$500,000
Bureau of Land Management	Management of Lands and Resources	ŊŢ	GIS Cadastral Mapping in Utah	\$750,000
Bureau of Land Management	Construction	CA	King Range National Conservation Area—Paradise Ridge Mountain Bike Trail	\$600,000
Bureau of Land Management	Construction	NV	California National Historic Trail Interpretive Center—exhibits, trails, amphitheater	\$1,500,000
Bureau of Land Management	Land Acquisition	CA	Santa Rosa and San Jacinto Mountains National Monument	\$1,300,000
Bureau of Land Management	Land Acquisition	CA	Upper Sacramento River Area of Critical Environmental Concern (ACEC)	\$2,200,000
Bureau of Land Management	Land Acquisition	CO	Arkansas River Special Recreation Management Area (SRMA)	\$2,200,000
Bureau of Land Management	Land Acquisition	ID	Henry's Lake ACEC	\$2,000,000
Bureau of Land Management	Land Acquisition	ID	Upper Snake/South Fork Snake River ACEC/SRMA	\$500,000
Bureau of Land Management	Land Acquisition	MT	Meeteetse Spires ACEC	\$1,000,000
Bureau of Land Management	Land Acquisition	OR	Cascade-Siskiyou National Monument	\$875,000
Bureau of Land Management	Land Acquisition	OR	Sandy River/Gregon National Historic Trail	\$1,350,000
Fish and Wildlife Service	Resource Management	HI	Hawaii Invasive Species Management	\$350,000
Fish and Wildlife Service	Resource Management	ID	Idaho Sage Grouse	\$250,000
Fish and Wildlife Service	Resource Management	MS	Mississippi State Natural Resources Program	\$350,000
Fish and Wildlife Service	Resource Management	NV	Lahontan Cutthroat Trout	\$250,000
Fish and Wildlife Service	Resource Management	NV	Nevăda Biodiversity Research and Conservation Project	\$350,000



_				
c	1	7	ı	
•		•		

	1		•	
Fish and Wildlife Service	Resource Management	TX	Caddo Lake Ramsar Center	\$150,000
Fish and Wildlife Service	Construction	AL	Cahaba River National Wildlife Refuge—plan and design vistor center	\$300,000
Fish and Wildlife Service	Construction	AR	Mammoth Springs National Fish Hatchery—complete visitor center	\$1,750,000
Fish and Wildlife Service	Construction	CA	Don Edwards San Francisco Bay National Wildlife Refuge Complex—San Francisco Bay salt pond restoration and levee maintenance	\$4,000,000
Fish and Wildlife Service	Construction	HI	Kealia Pond National Wildlife Refuge—plan and design replacement office and visitor center	\$750,000
Fish and Wildlife Service	Construction	MD	Patuxent Research Refuge—major safety reconstruction	\$3,000,000
Fish and Wildlife Service	Construction	MI	Great Lakes Mass Marking	\$1,500,000
Fish and Wildlife Service	Construction	MS	Theodore Roosevelt National Wildlife Refuge—plan and design visitor center	\$600,000
Fish and Wildlife Service	Construction	NC, WA	Red Wolf Breeding Facility Relocation	\$870,000
Fish and Wildlife Service	Construction	TN	Tennessee National Wildlife Refuge—plan and design office and visitor center	\$800,000
Fish and Wildlife Service	Construction	WA	Gig Harbor Fish Passage	\$800,000
Fish and Wildlife Service	Construction	WA	Nisqually National Wildlife Refuge	\$750,000
Fish and Wildlife Service	Construction	wv	National Conservation Training Center—telecommunications infrastructure and roads	\$1,500,000
Fish and Wildlife Service	Construction	wv	Ohio River Islands National Wildlife Refuge—river island erosion mitigation	\$800,000
Fish and Wildlife Service	Construction	· wv	White Sulphur Springs NFH—facilities and water supply improvements	\$750,000
Fish and Wildlife Service	Land Acquisition	CA	San Joaquin River National Wildlife Refuge	\$900,000
Fish and Wildlife Service	Land Acquisition	FL	Crystal River National Wildlife Refuge	\$1,500,000
Fish and Wildlife Service	Land Acquisition	Н	James Campbell National Wildlife Refuge	\$7,000,000
Fish and Wildlife Service	Land Acquisition	IA	Driftless Area National Wildlife Refuge	\$250,000
Fish and Wildlife Service	Land Acquisition	IN	Patoka National Wildlife Refuge	\$500,000

Agency	Account	State	Project	Amount
Fish and Wildlife Service	Land Acquisition	КҮ	Clarks River National Wildlife Refuge	\$750,000
Fish and Wildlife Service	Land Acquisition	MA, VT, NH, CT	Silvio O. Conte National Fish and Wildlife Refuge	\$3,815,000
Fish and Wildlife Service	Land Acquisition	MD	Blackwater National Wildlife Refuge	\$1,000,000
Fish and Wildlife Service	Land Acquisition	MN, IA	Northern Taligrass Prairie National Wildlife Refuge	\$500,000
Fish and Wildlife Service	Land Acquisition	. MT	Rocky Mountain Front Conservation Area	\$1,000,000
Fish and Wildlife Service	Land Acquisition	NE	Rainwater Basin Wetlands Management District	\$500,000
Fish and Wildlife Service	Land Acquisition	NH	Lake Umbagog National Wildlife Refuge	\$1,000,000
Fish and Wildlife Service	Land Acquisition	NJ	Great Swamp National Wildlife Refuge	\$750,000
Fish and Wildlife Service	Land Acquisition	NJ	Supawna Meadows National Wildlife Refuge	\$1,500,000
Fish and Wildlife Service	Land Acquisition	RI	Rhode Island National Wildlife Refuge Complex	\$700,000
Fish and Wildlife Service	Land Acquisition	SD	Dakota Tallgrass Prairie Wildlife Management Area	\$500,000
Fish and Wildlife Service	Land Acquisition	тх	Lower Rio Grande Valley National Wildlife Refuge	\$500,000
Fish and Wildlife Service	Land Acquisition	VA	Rappahannock River Valley National Wildlife Refuge	\$1,500,000
Fish and Wildlife Service	Land Acquisition	wv	Canaan Valley National Wildlife Refuge	\$2,250,000
Fish and Wildlife Service	Land Acquisition	wv	Ohio River Islands National Wildlife Refuge	\$500,000
National Park Service	Statutory or Contractual Aid	AL	National Voting Rights Center	\$350,000
National Park Service	Statutory or Contractual Aid	CA	Angel Island Immigration Station	\$1,250,000

4

Ů	

National Park Service	Statutory or Contractual Aid	_ CA	Yosemite schools (P.L. 109-131)	\$400,000
National Park Service	Statutory or Contractual Aid	DC	National Law Enforcement Memorial	\$500,000
National Park Service	Statutory or Contractual Aid	Н	Native Hawaiian Culture & Arts program	\$500,000
National Park Service	Statutory or Contractual Aid	MD, VA	Chesapeake Bay Gateways	\$1,000,000
National Park Service	Statutory or Contractual Aid	MI	River Raisin War of 1812 Battlefield	\$350,000
National Park Service	Statutory or Contractual Aid	NH	Lamprey Wild & Scenic River	\$200,000
National Park Service	Statutory or Contractual Aid	· NY	Hudson-Fulton-Champlain Quadricentennial	\$750,000
National Park Service	Statutory or Contractual Aid	UT	Crossroads of the West Historic District	\$300,000
National Park Service	Save America's Treasures	AL	Fort Morgan, Gulf Shores	\$150,000
National Park Service	Save America's Treasures	AL	Historic Blakely Park Spanish Fort	\$50,000
National Park Service	Save America's Treasures	AL	Historic Jackson Jefferson Franklin Home	\$100,000
National Park Service	Save America's Treasures	AL	Historic Peterson Hall	\$150,000
National Park Service	Save America's Treasures	AL	Magnolia Grove, Greensboro	\$350,000
National Park Service	Save America's Treasures	AZ	Glendale Historic Entryway	\$200,000
National Park Service	Save America's Treasures	CA	Mission San Carlos, Carmel	\$650,000
National Park Service	Save America's Treasures	CA	Shipyard 3 Historic District, Richmond	\$150,000
National Park Service	Save America's Treasures	CO	Hutchinson Ranch House, Salida	\$260,000
National Park Service	Save America's Treasures	GA	1925 Coach Stop, Savannah	\$300,000
National Park Service	Save America's Treasures	Н	Royal Mausoleum / Mauna Ala, Honolulu	\$300,000
National Park Service	Save America's Treasures	IA	Salisbury House, Des Moines	\$400,000

O

Agency	Account	State	Project	Amount
National Park Service	Save America's Treasures	ID	Rexburg Historic Westwood Theater	\$150,000
National Park Service	Save America's Treasures	IL	Loyola University, Mundelein	\$200,000
National Park Service	Save America's Treasures	IN	Bass Mansion, Fort Wayne	\$100,000
National Park Service	Save America's Treasures	кү	Liberty Hall National Historic Landmark	\$150,000
National Park Service	Save America's Treasures	LA	Julius Freyhan High School, St. Francisville	\$250,000
National Park Service	Save America's Treasures	MA	Historic Deerfield, Ashley Barn	\$150,000
National Park Service	Save America's Treasures	MD	Jefferson Patterson House	\$150,000
National Park Service	Save America's Treasures	MD	Uncle Tom's Cabin Historic Site	\$100,000
National Park Service	Save America's Treasures	МІ	Point Betsie Lighthouse, Frankfort	\$225,000
National Park Service	Save America's Treasures	MN	Schubert Center, Minneapolis	\$240,000
National Park Service	Save America's Treasures	MS	Hawkins Field, Jackson	\$350,000
National Park Service	Save America's Treasures	MS	West Point Historic Post Office, West Point	\$100,000
National Park Service	Save America's Treasures	MT	Historic Havre U.S. Post Office and Federal Courthouse	\$100,000
National Park Service	Save America's Treasures	NJ	Cape May Point World War II Tower	\$100,000
National Park Service	Save America's Treasures	NV	St. Augustine Church, Austin	\$150,000
National Park Service	Save America's Treasures	NY	Denison-White Mansion	\$150,000
National Park Service	Save America's Treasures	NY	Parish Mansion, Ogdensburg	\$150,000
National Park Service	Save America's Treasures	NY	Village Hall, Waverly	\$150,000

-	

National Park Service	Save America's Treasures	NY	WPA Mural Conservation, Harlem Hospital	\$150,000
National Park Service	Save America's Treasures	ОН	Five Oaks Building, Massillon	\$125,000
National Park Service	Save America's Treasures	ОН	Kinsman House, Warren	\$150,000
National Park Service	Save America's Treasures	ОН	Rankin House State Memorial	\$150,000
National Park Service	Save America's Treasures	PA	African American Art Museum, Historic Archives	\$150,000
National Park Service	Save America's Treasures	PA.	Historic Mishler Theatre	\$150,000
National Park Service	Save America's Treasures	PA	State Theatre Historic Facade	\$175,000
National Park Service	Save America's Treasures	PA	Titusville Historic District	\$75,000
National Park Service	Save America's Treasures	RI	Lederer Theater, Providence	\$250,000
National Park Service	Save America's Treasures	SC	Georgetown Old Market	\$150,000
National Park Service	Save America's Treasures	sc	Williamsburg County Courthouse	\$171,000
National Park Service	Save America's Treasures	sc	Winnsboro Historic Clock Building	\$175,000
National Park Service	Save America's Treasures	SD	Days of '76 Museum (artifacts), Deadwood	\$150,000
National Park Service	Save America's Treasures	TN	Cannon County Courthouse	\$100,000
National Park Service	Save America's Treasures	TN	Tennessee State Museum	\$400,000
National Park Service	Save America's Treasures	ТХ	Comal County Courthouse	\$150,000
National Park Service	Save America's Treasures	ТХ	Ideson Library, Houston	\$300,000
National Park Service	Save America's Treasures	тх	Layland Carnegie Library	\$150,000
National Park Service	Save America's Treasures	VA	Historic Battersea Home	\$150,000
National Park Service	Save America's Treasures	VA	Historic Huntley Estate	\$100,000

က

Agency	Account	State	Project	Amount
National Park Service	Save America's Treasures	УТ	Historic Chafee Arts Center	\$84,000
National Park Service	Save America's Treasures	WA	Mason County Courthouse Restoration	\$200,000
National Park Service	Save America's Treasures	WI	Medford Carnegie Library	\$45,000
National Park Service	Save America's Treasures	wv	Fisherman's Hall, Charles Town	\$125,000
National Park Service	Save America's Treasures	w	Wheeling B&O Railroad Station	\$150,000
National Park Service	Construction	CA	California Nat'l Parks (mines)	\$680,000
National Park Service	Construction	CA	Golden Gate Nat'l Rec Area (Pt Bonita)	\$1,600,000
National Park Service	Construction	CA	Joshua Tree National Park Visitor Center	\$300,000
Național Park Service	Construction	CA	Manzanar Nat'l Historic Site (barracks)	\$900,000
National Park Service	Construction	CA	Yosemite Nat'l Park (tunnel)	\$800,000
National Park Service	Construction	co	Rocky Mountain Nat'l Park	\$1,270,000
National Park Service	Construction	FL	Everglades Nat'l Park	\$60,000,000
National Park Service	Construction	MA	Boston Harbor Islands NRA (Pavilion)	\$5,000,000
National Park Service	Construction	МО	Jefferson Nat'l Expansion Memorial (riverfront bridge)	\$1,500,000
National Park Service	Construction	NC	Blue Ridge Pkwy	\$7,097,000
National Park Service	Construction	NC	Cape Hatteras Nat'l Seashore	\$3,090,000
National Park Service	Construction	NC	Ft Raleigh Nat'l Historical Site	\$7,213,000
National Park Service	Construction	N₩	Bandelier Nat'l Momument	\$3,178,000

~

		,	, I	
National Park Service	Construction	NY	Castle William Gateway NRA	\$1,350,000
National Park Service	Construction	OH	Cuyahoga Valley National Park	\$1,000,000
National Park Service	Construction	PA	Fit. 93 Nat'l Memorial	\$1,200,000
National Park Service	Construction	PA	Valley Forge National Park, Welcome Center	\$1,000,000
National Park Service	Construction	TN	Great Smoky Mts Nat'l Park (p/d storage)	\$90,000
National Park Service	Construction	TN	Moccasin Bend National Archaeological District	\$500,000
National Park Service	Construction	UT	Utah Public Land Artifact Pres. Act	\$1,000,000
National Park Service	Construction	VA	Booker T Washington NM	\$500,000
National Park Service	Construction	VA	Jones Point Lighthouse Restoration	\$640,000
National Park Service	Construction	VA	Roosevelt Island Improvements, GW Parkway	\$250,000
National Park Service	Construction	WA	Olympic Nat'i Park (Elwha)	\$20,000,000
National Park Service	Construction	WI	Apostle Islands National Lakeshore—lighthouse reconstructions	\$5,000,000
National Park Service	Construction	WI	Ice Age National Scenic Trail	\$125,000
National Park Service	Construction	wv	New River Gorge Nat'l River	\$2,600,000
National Park Service	Land Acquisition	CA	Golden Gate National Recreation Area	\$4,000,000
National Park Service	Land Acquisition	CA	Whiskeytown National Recreation Area	\$460,000
National Park Service	Land Acquisition	ID	Minidoka National Historic Site	\$350,000
National Park Service	Land Acquisition	-KY	Cumberland Gap National Historic Park	\$1,150,000
National Park Service	Land Acquisition	MA	Cape Cod National Seashore	\$1,750,000
National Park Service	Land Acquisition	ME	Acadia National Park	\$750,000
		<u> </u>	<u> </u>	

Agency	Account	State	Project	Amount
National Park Service	Land Acquisition	МІ	Sleeping Bear Dunes National Lakeshore	\$500,000
National Park Service	Land Acquisition	NC	Guilford Courthouse National Military Park	\$828,000
National Park Service	Land Acquisition	NH	Appalachian National Scenic Trail	\$1,375,000
National Park Service	Land Acquisition	NM	El Malpais National Monument	\$150,000
National Park Service	Land Acquisition	PA, NJ	Delaware Water Gap National Recreation Area	\$1,000,000
National Park Service	Land Acquisition	SC	Congaree National Park	\$2,690,000
National Park Service	Land Acquisition	TX	Big Thicket National Preserve	\$1,000,000
National Park Service	Land Acquisition	VA	Shenandoah Valley Battlefield National Historic District	\$1,985,000
National Park Service	Land Acquisition	VI	Virgin Islands National Park	\$2,250,000
National Park Service	Land Acquisition	WA	Lake Chelan National Recreation Area	\$900,000
National Park Service	Land Acquisition	WA	Mt. Rainier National Park	\$1,807,000
National Park Service	Land Acquisition	WI	Ice Age National Scenic Trail	\$1,000,000
National Park Service .	Land Acquisition	WV	Gauley River National Recreation Area	\$780,000
National Park Service	Land Acquisition	wv	Harper's Ferry National Historic Park	\$2,000,000
National Park Service	Land Acquisition	wv	New River Gorge National River	\$500,000
U.S. Geological Survey	Surveys, Investigations & Research	AR	Arkansas Seismological Observatory	\$500,000
U.S. Geological Survey	Surveys, Investigations & Research	AZ	Upper San Pedro River Monitoring and Reporting	\$295,000
U.S. Geological Survey	Surveys, Investigations & Research	CA	CA seafloor mapping	\$500,000

U.S. Geological Survey	Surveys, Investigations & Research	CA	Salt Ponds restoration	\$500,000
U.S. Geological Survey	Surveys, Investigations & Research	CA	San Diego Formation aquifer mapping	\$900,000
U.S. Geological Survey	Surveys, Investigations & Research	HI	Well monitoring and water assessments	\$500,000
U.S. Geological Survey	Surveys, Investigations & Research	LA	Long Term Estuary Assessments Group	\$400,000
U.S. Geological Survey	Surveys, Investigations & Research	NM	US-Mexico Transboundary Aquifer Assessment	\$500,000
U.S. Geological Survey	Surveys, Investigations & Research	NV	Nye County, NV, mineral assessment	\$650,000
U.S. Geological Survey	Surveys, Investigations & Research	VT	Lake Champlain monitoring	\$497,000
U.S. Geological Survey	Surveys, Investigations & Research	WA	Hood Canal Dissolved Oxygen Study	\$270,000
U.S. Geological Survey	Surveys, Investigations & Research	wv	Leetown Science Center, molecular biology	\$800,000
Minerals Management Service	Minerals Management Service	MS	Center for Marine Resources and Environmental Technology	\$900,000
Bureau of Indian Affairs	Operation of Indian Programs	IL	National Ironworkers Training Program for American Indians	\$400,000
Bureau of Indian Affairs	Operation of Indian Programs	Multi	Inter-Tribal Bison Cooperative	\$1,000,000
Bureau of Indian Affairs	Operation of Indian Programs	ND	United Tribes Technical College	\$4,000,000
Bureau of Indian Affairs	Operation of Indian Programs	NM	Navajo Technical College	\$2,000,000
Bureau of Indian Affairs	Operation of Indian Programs	NV	Western Shoshone Claims Distribution Act	\$263,000
Bureau of Indian Affairs .	Operation of Indian Programs	WA	Lake Roosevelt security program	\$345,000
Bureau of Indian Affairs	Operation of Indian Programs	WA	Timber-Fish-Wildlife program	\$1,713,000
Environmental Protection Agency	Science & Technology	CA	Southwest Consortium for Environmental Research and Policy	\$1,000,000
Environmental Protection Agency	Science & Technology	Nat	Water Environment Research Foundation	\$2,000,000
Environmental Protection Agency	Science & Technology	Nat	Consortium for Plant Biotechnology	\$750,000

Agency	Account	State	Project	Amount
Environmental Protection Agency	Science & Technology	Nat	American Water Works Research Foundation (Water Research Foundation)	\$1,700,000
Environmental Protection Agency	Environmental Programs and Manage- ment	CA	San Francisco Bay Restoration Grants	\$5,000,000
Environmental Protection Agency	Environmental Programs and Manage- ment	Nat	Small Public Water Systems Technology Assistance Program	\$2,000,000
Environmental Protection Agency	Environmental Programs and Manage- ment	Nat	Water Systems Council WellCare	\$700,000
Environmental Protection Agency	Environmental Programs and Manage- ment	Nat ·	National Biosolids Partnership Program	\$750,000
Environmental Protection Agency	Environmental Programs and Manage- ment	Nat	National Rural Water Association	\$11,500,000
Environmental Protection Agency	Environmental Programs and Manage- ment	Nat	Water Information Sharing and Analysis Center / Association of Metropolitan Water Agencies	\$2,000,000
Environmental Protection Agency	Environmental Programs and Manage- ment	Nat	Rural Community Assistance Partnership	\$2,500,000
Environmental Protection Agency	STAG—Other	CA	Hunter's Point Naval Shipyard remediation	\$8,000,000
Environmental Protection Agency	STAG—Other	CA	California Emission Reduction Grants	\$15,000,000
Environmental Protection Agency	STAG-Other	TX	El Paso/Brownsville Water and Wastewater Infrastructure	\$2,500,000
Environmental Protection Agency	STAG Water and Wastewater Infrastruc- ture Project	AK	City of Craig for water and wastewater improvements project	\$250,000
Environmental Protection Agency	STAG Water and Wastewater Infrastruc- ture Project	AK	City of Haines for water and wastewater infrastructure project	\$350,000

Environmental Protection Agency	STAG Water and Wastewater Infrastruc- ture Project	AK	City of Ketchikan for water facilities construction project	\$300,000
Environmental Protection Agency	STAG Water and Wastewater Infrastruc- ture Project	AK	City of North Pole for wastewater system improvements project	\$1,000,000
Environmental Protection Agency	STAG Water and Wastewater Infrastruc- ture Project	AL	Butler County for water treatment facility upgrades project	\$300,000
Environmental Protection Agency	STAG Water and Wastewater Infrastruc- ture Project	AL	City of Alexander City for water transmission main extension project	\$550,000
Environmental Protection Agency	STAG Water and Wastewater Infrastruc- ture Project	AL	City of Athens for water transmission main extension project	\$1,000,000
Environmental Protection Agency	STAG Water and Wastewater Infrastruc- ture Project	AL	City of Attalla, North Attalla Sewer Project	\$500,000
Environmental Protection Agency	STAG Water and Wastewater Infrastruc- ture Project	AL	City of Jackson, US HWY 43 Main	\$500,000
Environmental Protection Agency	STAG Water and Wastewater Infrastruc- ture Project	AL	City of Opelika for water transmission main extension project	\$450,000
Environmental Protection Agency	STAG Water and Wastewater Infrastruc- ture Project	AL	St. Clair County Commission, St. Clair County Water System Improvements	\$224,000
Environmental Protection Agency	STAG Water and Wastewater Infrastruc- ture Project	AL	Town of McIntosin for sewer upgrades and expansion project	\$300,000
Environmental Protection Agency	STAG Water and Wastewater Infrastruc- ture Project	AR	City of Fayetteville wastewater system improvements	\$300,000
Environmental Protection Agency	STAG Water and Wastewater Infrastruc- ture Project	AR	City of Heber Springs, West End Sewer Project	\$335,000
Environmental Protection Agency	STAG Water and Wastewater Infrastruc- ture Project	AR	City of Warren, Water and Sewer Extension along Northeast Bypass	\$330,000

Agency	Account	State	Project	Amount
Environmental Protection Agency	STAG Water and Wastewater Infrastruc- ture Project	AR	Ozark Mountain Regional Public Water Authority, in Marshall for drinking water system improve- ments	\$300,000
Environmental Protection Agency	STAG Water and Wastewater Infrastruc- ture Project	AZ	Buckskin Sanitary District, Wastewater Facilities Improvements	\$500,000
Environmental Protection Agency	STAG Water and Wastewater Infrastruc- ture Project	AZ	City of Surprise, Water Treatment Improvements	\$500,000
Environmental Protection Agency	STAG Water and Wastewater Infrastruc- ture Project	AZ	Pascua Yaqui Tribe, Master Drainage Plan	\$700,000
Environmental Protection Agency	STAG Water and Wastewater Infrastruc- ture Project	CA	Big Bear Lake Department of Water and Power, Water System Infrastructure Improvements	\$500,000
Environmental Protection Agency	STAG Water and Wastewater Infrastruc- ture Project	CA	Borrego Water District, Borrego Springs Pipeline Feasibility Study	\$275,000
Environmental Protection Agency	STAG Water and Wastewater Infrastruc- ture Project	CA	Cith of Alhambra, Main Line Sewer Replacement	\$240,000
Environmental Protection Agency	STAG Water and Wastewater Infrastruc- ture Project	CA	City of Arcadia, Arcadia and Sierra Madre Joint Water Infrastructure Improvement	\$500,000
Environmental Protection Agency	STAG Water and Wastewater Infrastruc- ture Project	CA	City of Barstow, Sewer Master Plan Implementation Phase II	\$500,000
Environmental Protection Agency	STAG Water and Wastewater Infrastruc- ture Project	CA	City of Compton, Water Resources Project	\$500,000
Environmental Protection Agency	STAG Water and Wastewater Infrastruc- ture Project	CA	City of East Palo Alto for the East Palo Alto water supply improvement project	\$1,100,000
Environmental Protection Agency	STAG Water and Wastewater Infrastruc- ture Project	CA	City of El Monte, Garvey Storm Drain Reconstruction Project	\$500,000

Environmental Protection Agency	STAG Water and Wastewater Infrastruc- ture Project	CA	City of Eureka for the Martin Slough interceptor project	\$900,000
Environmental Protection Agency	STAG Water and Wastewater Infrastruc- ture Project	CA	City of Galt, Wastewater Treatment Plant Upgrade	\$275,000
Environmental Protection Agency	STAG Water and Wastewater Infrastruc- ture Project	CA	City of Garden Grove, Yockey/Newland Storm Drain (Phase I)	\$500,000
Environmental Protection Agency	STAG Water and Wastewater Infrastruc- ture Project	CA	City of Hemet, Hemet/San Jacinto Basin Groundwater Management Plan	\$275,000
Environmental Protection Agency	STAG Water and Wastewater Infrastruc- ture Project	CA	City of Lawndale, Firmona Avenue Storm Drain Construction	\$350,000
Environmental Protection Agency	STAG Water and Wastewater Infrastruc- ture Project	CA	City of Maywood, Maywood Neighborhood Sewer Improvement Project	\$400,000
Environmental Protection Agency	STAG Water and Wastewater Infrastruc- ture Project	CA	City of Norco, Norco Water Treatment Plant Improvements	\$500,000
Environmental Protection Agency	STAG Water and Wastewater Infrastruc- ture Project	CA	City of Pomona, Pomona Groundwater Cleanup in Chino Basin Wells	\$400,000
Environmental Protection Agency	STAG Water and Wastewater Infrastruc- ture Project	CA	City of Sacramento, Combined Sewer System Improvement	\$500,000
Environmental Protection Agency	STAG Water and Wastewater Infrastruc- ture Project	CA	City of San Diego for the La Jolla Ecological Reserve storm drain overflow control project	\$900,000
Environmental Protection Agency	STAG Water and Wastewater Infrastruc- ture Project	CA	City of San Joaquin, Wastewater Treatment Facility	\$500,000
Environmental Protection Agency	STAG Water and Wastewater Infrastruc- ture Project	CA	City of San Jose, Japantown Sewer Infrastructure	\$500,000
Environmental Protection Agency	STAG Water and Wastewater Infrastruc- ture Project	CA	City of Vallejo, Mare Island Sanitary Sewer and Storm Drain	\$500,000

Agency	Account	State	Project	Amount
Environmental Protection Agency	STAG Water and Wastewater Infrastruc- ture Project	CA	Joshua Basin Water District, Joshua Basin Water District Recharge System	\$300,000
Environmental Protection Agency	STAG Water and Wastewater Infrastruc- ture Project	CA	Los Angeles County Department of Public Works for the Antelope Valley recycled water improve- ment project	\$900,000
Environmental Protection Agency	STAG Water and Wastewater Infrastruc- ture Project	CA	Orange County Sanitation District, OCSD Secondary Treatment Upgrades	\$300,000
Environmental Protection Agency	STAG Water and Wastewater Infrastruc- ture Project	CA	San Bernardino Municipal Water District for the Inland Empire alternative water supply project	\$500,000
Environmental Protection Agency	STAG Water and Wastewater Infrastruc- ture Project	CA	San Francisco Public Utilities Commission, Civic Center Sustainable District Water Related Projects	\$1,000,000
Environmental Protection Agency	STAG Water and Wastewater Infrastruc- ture Project	CA	Smith River Rancheria for wastewater infrastructure	\$900,000
Environmental Protection Agency	STAG Water and Wastewater Infrastruc- ture Project	CA	Ventura County Public Works Agency for the El Rio Forebay project	\$900,000
Environmental Protection Agency	STAG Water and Wastewater Infrastruc- ture Project	CO	City of Alamosa for drinking water system improvements	\$300,000
Environmental Protection Agency	STAG Water and Wastewater Infrastruc- ture Project	CO	City of Pueblo, Wastewater Infrastructure	\$500,000
Environmental Protection Agency	STAG Water and Wastewater Infrastruc- ture Project	CO	Eagle County in Red Cliff water quality protection project	\$800,000
Environmental Protection Agency	STAG Water and Wastewater Infrastruc- ture Project	CO	Powderhorn Metropolitan District in Mesa County for wastewater improvements project	\$850,000
Environmental Protection Agency	STAG Water and Wastewater Infrastruc- ture Project	CT	City of Bristol, East Bristol Sanitary Sewer Overflow Reduction Project	\$500,000

L	_
•	_
	٦.

Environmental Protection Agency	STAG Water and Wastewater Infrastruc- ture Project	CT	City of Stamford, Harbor Point Water and Wastewater Infrastructure Improvement Initiative	\$500,000
Environmental Protection Agency	STAG Water and Wastewater Infrastruc- ture Project	CT	Norwich Public Utilities for the Norwich wastewater facility improvements	\$300,000
Environmental Protection Agency	STAG Water and Wastewater Infrastruc- ture Project	СТ	Town of North Haven, Wharton Brook Industrial Park and Todd Drive Area Sewer Project	\$500,000
Environmental Protection Agency	STAG Water and Wastewater Infrastruc- ture Project	DE	City of Wilmington wastewater treatment plant headworks upgrade	\$300,000
Environmental Protection Agency	STAG Water and Wastewater Infrastruc- ture Project	DE	New Castle County for Old Shellpot Interceptor improvements	\$698,000
Environmental Protection Agency	STAG Water and Wastewater Infrastruc- ture Project	FL	Brevard County, South Mainland Regional Water Treatment Plant Project	\$500,000
Environmental Protection Agency	STAG Water and Wastewater Infrastruc- ture Project	FL	City of Coral Gables, Wastewater Infrastructure Improvements	\$500,000
Environmental Protection Agency	STAG Water and Wastewater Infrastruc- ture Project	FL	City of Crescent City, Potable Water System Improvement Project	\$500,000
Environmental Protection Agency	STAG Water and Wastewater Infrastruc- ture Project	FL	City of Gainesville for Depot Avenue stormwater and sewer improvements	\$300,000
Environmental Protection Agency	STAG Water and Wastewater Infrastruc- ture Project	FL	City of Jacksonville Beach, Wastewater Treatment Plant Upgrade	\$500,000
Environmental Protection Agency	STAG Water and Wastewater Infrastruc- ture Project	FL	City of Oakland Park, Garden Acres Sanitary Sewers (Part B)	\$500,000
Environmental Protection Agency	STAG Water and Wastewater Infrastruc- ture Project	FL	City of Opa Locka, Wastewater Infrastructure Improvements	\$500,000
Environmental Protection Agency	STAG Water and Wastewater Infrastruc- ture Project	FL	City of Orlando for stormwater improvements project	\$300,000

Agency	Account	State	Project	Amount
Environmental Protection Agency	STAG Water and Wastewater Infrastruc- ture Project	FL	City of Treasure Island, Wastewater and Sewer System Upgrade	\$500,000
Environmental Protection Agency	STAG Water and Wastewater Infrastruc- ture Project	FL	Lee County, Wastewater Infrastructure	\$275,000
Environmental Protection Agency	STAG Water and Wastewater Infrastruc- ture Project	FL	Palm Beach County, Lake Region Water Treatment Plant	\$500,000
Environmental Protection Agency	STAG Water and Wastewater Infrastruc- ture Project	FL	Sarasota County, Phillippi Creek Septic System Replacement Program	\$500,000
Environmental Protection Agency	STAG Water and Wastewater Infrastruc- ture Project	FL	Southwest Florida Water Management District, Upper Peace River Restoration of the West-Central Florida Water Restoration Action Plan	\$500,000
Environmental Protection Agency	STAG Water and Wastewater Infrastruc- ture Project	FL	St. Johns River Water Management District, Volusia County Integrated Water Resources	\$500,000
Environmental Protection Agency	STAG Water and Wastewater Infrastruc- ture Project	FL	Taylor County Water and Sewer District, Phase II of Taylor County Water and Sewer Upgrades	\$300,000
Environmental Protection Agency	STAG Water and Wastewater Infrastruc- ture Project	FL	Town of Havana, Havana Water Main Loop	\$200,000
Environmental Protection Agency	STAG Water and Wastewater Infrastruc- ture Project	GA	Chattahoochee County, Water and Wastewater Infrastructure Improvements	\$250,000
Environmental Protection Agency	STAG Water and Wastewater Infrastruc- ture Project	GA	City of Atlanta for sewer system rehabilitation project	\$300,000
Environmental Protection Agency	STAG Water and Wastewater Infrastruc- ture Project	GA	City of Crawfordville, Taliaferro County Sewer Infrastructure	\$350,000
Environmental Protection Agency	STAG Water and Wastewater Infrastruc- ture Project	GA ·	City of East Point, Flood Control and Environmental Infrastructure Project	\$500,000

L	_
- 5	_
- 0	0

Environmental Protection Agency	STAG Water and Wastewater Infrastruc- ture Project	HI	County of Kauai Department of Public Works for Wailua wastewater treatment plant upgrades	\$1,000,000
Environmental Protection Agency	STAG Water and Wastewater Infrastruc- ture Project	IA	City of Clinton for regional wastewater treatment improvements project	\$300,000
Environmental Protection Agency	STAG Water and Wastewater Infrastruc- ture Project	IA	City of Fort Madison for drinking water system improvements	\$350,000
Environmental Protection Agency	STAG Water and Wastewater Infrastruc- ture Project	IA	City of Ottumwa for sewer system improvements	\$400,000
Environmental Protection Agency	STAG Water and Wastewater Infrastruc- ture Project	IA	City of Spencer for combined sewer separation upgrades	\$150,000
Environmental Protection Agency	STAG Water and Wastewater Infrastruc- ture Project	IA	Mason City, Iowa Self Chlorination System	\$220,000
Environmental Protection Agency	STAG Water and Wastewater Infrastruc- ture Project	ID	City of Buhl for drinking water and arsenic removal project	\$300,000
Environmental Protection Agency	STAG Water and Wastewater Infrastruc- ture Project	ID	City of Filer for wastewater system improvements project	\$662,000
Environmental Protection Agency	STAG Water and Wastewater Infrastruc- ture Project	ID	City of Greenleaf for wastewater system improvements project	\$600,000
Environmental Protection Agency	STAG Water and Wastewater Infrastruc- ture Project	ID	City of Lava Hot Springs, Wastewater Improvement Project	\$250,000
Environmental Protection Agency	STAG Water and Wastewater Infrastruc- ture Project	ID	City of Lewiston for wastewater system improvements project	\$338,000
Environmental Protection Agency	STAG Water and Wastewater Infrastruc- ture Project	IL	City of Chicago Heights, Water and Sewer Improvements	\$280,000
Environmental Protection Agency	STAG Water and Wastewater Infrastruc- ture Project	IL	City of Lexington for wastewater treatment system improvements	\$300,000

Agency	Account	State	Project	Amount
Environmental Protection Agency	STAG Water and Wastewater Infrastruc- ture Project	IL	County of Peoria, Regional Storm Water Plan Implementation	\$500,000
Environmental Protection Agency	STAG Water and Wastewater Infrastruc- ture Project	IL	Long Creek Township for water storage improvements	\$300,000
Environmental Protection Agency	STAG Water and Wastewater Infrastruc- ture Project	IL	RE Rural Water System, RE Water Expansion, Richland County	\$350,000
Environmental Protection Agency	STAG Water and Wastewater Infrastruc- ture Project	IL	Village of Bartlett, Public Well Project	\$500,000
Environmental Protection Agency	STAG Water and Wastewater Infrastruc- ture Project	IL	Village of Crestwood for water storage improvements	\$300,000
Environmental Protection Agency	STAG Water and Wastewater Infrastruc- ture Project	IL	Village of Mt. Morris, Wastewater Treatment Plant	\$500,000
Environmental Protection Agency	STAG Water and Wastewater Infrastruc- ture Project	IL	Village of South Holland, Water and Sewer Improvements	\$220,000
Environmental Protection Agency	STAG Water and Wastewater Infrastruc- ture Project	IN	City of Anderson for a combined sewer outfall elimination project	\$300,000
Environmental Protection Agency	STAG Water and Wastewater Infrastruc- ture Project	iN	City of North Vernon, Water Infrastructure Improvements	\$500,000
Environmental Protection Agency	STAG Water and Wastewater Infrastruc- ture Project	IN	City of Rensselaer, Water and Wastewater Infrastructure Improvements	\$500,000
Environmental Protection Agency	STAG Water and Wastewater Infrastruc- ture Project	IN	Newton County Board of Commissioners, Newton County Water and Wastewater Infrastructure Improvements	\$750,000
Environmental Protection Agency	STAG Water and Wastewater Infrastruc- ture Project	IN	Town of Fishers for wastewater infrastructure expansion project	\$300,000

Environmental Protection Agency	STAG Water and Wastewater Infrastruc- ture Project	IN	Warrick County Board of Commissioners, Stonehaven Sewer Project	\$500,000
Environmental Protection Agency	STAG Water and Wastewater Infrastruc- ture Project	KS	City of Augusta for water supply infrastructure project	\$185,000
Environmental Protection Agency	STAG Water and Wastewater Infrastruc- ture Project	KS	City of Derby, Water and Wastewater System Improvements	\$1,000,000
Environmental Protection Agency	STAG Water and Wastewater Infrastruc- ture Project	KS	City of Great Bend for sewer rehabilitation project	\$300,000
Environmental Protection Agency	STAG Water and Wastewater Infrastruc- ture Project	KS	City of Lindsborg for wastewater treatment plant upgrades project	\$500,000
Environmental Protection Agency	STAG Water and Wastewater Infrastruc- ture Project	KS	City of Manhattan for sewer mainline extension project	\$185,000
Environmental Protection Agency	STAG Water and Wastewater Infrastruc- ture Project	KS	City of Salina, Kansas Sewer and Water Line Extension Project	\$250,000
Environmental Protection Agency	STAG Water and Wastewater Infrastruc- ture Project	KS	City of Topeka for water and sewer infrastructure upgrades project	\$500,000
Environmental Protection Agency	STAG Water and Wastewater Infrastruc- ture Project	KS	Riley County Board of Commissioners, Konza Sewer Main Extension	\$290,000
Environmental Protection Agency	STAG Water and Wastewater Infrastruc- ture Project	KS	Unified Government of Kansas City, Drinking Water Infrastructure Replacement	\$500,000
Environmental Protection Agency	STAG Water and Wastewater Infrastruc- ture Project	КҮ	Breathitt County Water District, Breathitt County Waterline Expansion Project	\$500,000
Environmental Protection Agency	STAG Water and Wastewater Infrastruc- ture Project	кү	Caveland Environmental Authority for water storage tank construction project	\$1,200,000
Environmental Protection Agency	STAG Water and Wastewater Infrastruc- ture Project	КҮ	City of Harrodsburg, Wastewater Treatment Plant Technology Replacement	\$1,300,000

Agency	Account	State	Project	Amount
Environmental Protection Agency	STAG Water and Wastewater Infrastruc- ture Project	КҮ	City of Vanceburg for combined sewer renovations project	\$300,000
Environmental Protection Agency	STAG Water and Wastewater Infrastruc- ture Project	КҮ	City of Warsaw, Wastewater Improvement Project	\$500,000
Environmental Protection Agency	STAG Water and Wastewater Infrastruc- ture Project	КҮ	Estill County for wastewater treatment plant extension project	\$1,350,000
Environmental Protection Agency	STAG Water and Wastewater Infrastructure Project	LA	City of East Baton Rouge for sewer system improvements	\$300,000
Environmental Protection Agency	STAG Water and Wastewater Infrastruc- ture Project	LA	City of Houma for construction of water distribution system	\$300,000
Environmental Protection Agency	STAG Water and Wastewater Infrastruc- ture Project	LA	City of Leesville for a sewer system expansion project	\$400,000
Environmental Protection Agency	STAG Water and Wastewater Infrastruc- ture Project	LA	City of Monroe, Monroe Wastewater Treatment System	\$500,000
Environmental Protection Agency	STAG Water and Wastewater Infrastruc- ture Project	LA	Town of Golden Meadow for storm water system improvements	\$400,000
Environmental Protection Agency	STAG Water and Wastewater Infrastruc- ture Project	MA	Cities of Fall River and New Bedford and the Town of Acushnet, Bristol County CSO and Sewer Infrastructure	\$750,000
Environmental Protection Agency	STAG Water and Wastewater Infrastruc- ture Project	MA	City of Brockton for wastewater system improvements	\$300,000
Environmental Protection Agency	STAG Water and Wastewater Infrastruc- ture Project	MA	City of Malden Redevelopment Authority, Lead Water Pipe Replacement Program	\$500,000
Environmental Protection Agency	STAG Water and Wastewater Infrastruc- ture Project	MA	City of Marlborough, Westerly Wastewater Treatment Facility Upgrades	\$500,000

h	າ
2	·
C	Ö

Environmental Protection Agency	STAG Water and Wastewater Infrastruc- ture Project	MA	Pioneer Valley Planning Commission, Connecticut River Combined Sewer Overflow Projects	\$1,000,000
Environmental Protection Agency	STAG Water and Wastewater Infrastruc- ture Project	MA	Town of Montague, Combined Sewer Overflow Reduction and Water Pollution Control Facility Improvements Project	\$1,000,000
Environmental Protection Agency	STAG Water and Wastewater Infrastruc- ture Project	MD	Allegany County Commission for George's Creek wastewater treatment plant improvements	\$300,000
Environmental Protection Agency	STAG Water and Wastewater Infrastruc- ture Project	MD	Charles County, Closed Loop Effluent Reuse System	\$750,000
Environmental Protection Agency	STAG Water and Wastewater Infrastruc- ture Project	MD	City of Cumberland Department of Public Works for wastewater system improvements	\$300,000
Environmental Protection Agency	STAG Water and Wastewater Infrastruc- ture Project	MD	City of Frostburg, MD Department of Public Works for combined sewer overflow improvements	\$300,000
Environmental Protection Agency	STAG Water and Wastewater Infrastruc- ture Project	MD	City of Hagerstown for drinking water system improvements	\$300,000
Environmental Protection Agency	STAG Water and Wastewater Infrastruc- ture Project	MD	City of Rockville, Sanitary Sewer Rehabilitation Project	\$500,000
Environmental Protection Agency	STAG Water and Wastewater Infrastruc- ture Project	MD	Harford County, Wastewater Reuse Pipeline at Aberdeen Proving Ground	\$500,000
Environmental Protection Agency	STAG Water and Wastewater Infrastruc- ture Project	MD	Washington, D.C. Water and Sewer Authority for nutrient removal upgrades at the Blue Plains fa- cility	\$300,000
Environmental Protection Agency	STAG Water and Wastewater Infrastruc- ture Project	ME	City of Elisworth for construction of a wastewater treatment plant	\$375,000
Environmental Protection Agency	STAG Water and Wastewater Infrastruc- ture Project	ME	Monson Utility District for existing wells and distribution mains improvements project	\$425,000
Environmental Protection Agency	STAG Water and Wastewater Infrastruc- ture Project	ME	Town of Bingham, South End Sewer and Pump Station Infrastructure Improvements	\$500,000

Agency	Account	State	Project	Amount
Environmental Protection Agency	STAG Water and Wastewater Infrastruc- ture Project'	MI	City of Detroit, DEGC, East Riverfront Wastewater Infrastructure Improvements	\$500,000
Environmental Protection Agency	STAG Water and Wastewater Infrastruc- ture Project	MI	City of Grand Rapids, East Side CSO Separation Improvements	\$500,000
Environmental Protection Agency	STAG Water and Wastewater Infrastruc- ture Project	МІ	City of Mason, Water Treatment Plant	\$500,000
Environmental Protection Agency	STAG Water and Wastewater Infrastruc- ture Project	MI	City of Port Huron for a combined sewer overflow control project	\$300,000
Environmental Protection Agency	STAG Water and Wastewater Infrastruc- ture Project	MI	Office of the Oakland County Drain Commissioner, Evergreen-Farmington Sanitary Sewer Improve- ments	\$500,000
Environmental Protection Agency	STAG Water and Wastewater Infrastruc- ture Project	MI	Wayne County, Rouge River National Wet Weather Demonstration Project	\$500,000
Environmental Protection Agency	STAG Water and Wastewater Infrastruc- ture Project	MN	City of Minneapolis for combined sewer overflow improvements	\$300,000
Environmental Protection Agency	STAG Water and Wastewater Infrastruc- ture Project	MN	City of Willmar for wastewater treatment plant relocation project	\$300,000
Environmental Protection Agency	STAG Water and Wastewater Infrastruc- ture Project	MN	Grand Rapids Public Utilities Commission, Grand Rapids Wastewater Treatment Plant	\$750,000
Environmental Protection Agency	STAG Water and Wastewater Infrastruc- ture Project	MO	City of East Prairie, Stormwater and Sewer Infrastructure	\$200,000
Environmental Protection Agency	STAG Water and Wastewater Infrastruc- ture Project	MO	City of Gravois Mills for wastewater infrastructure project	\$1,000,000
Environmental Protection Agency	STAG Water and Wastewater Infrastruc- ture Project	MO	City of Hartville, Water and Wastewater Treatment Repairs	\$138,000

Environmental Protection Agency	STAG Water and Wastewater Infrastruc- ture Project	MO	City of Plattsburg, Water Transmission Line Construction	\$375,000
Environmental Protection Agency	STAG Water and Wastewater Infrastruc- ture Project	МО	City of Warrensburg for drinking water and wastewater infrastructure project	\$1,300,000
Environmental Protection Agency	STAG Water and Wastewater Infrastruc- ture Project	МО	McDonald County, Wastewater Infrastructure Expansion	\$500,000
Environmental Protection Agency	STAG Water and Wastewater Infrastruc- ture Project	MS	City of Batesville for drinking water and wastewater infrastructure project	\$550,000
Environmental Protection Agency	STAG Water and Wastewater Infrastruc- ture Project	MS	City of Brookhaven for sewer improvements project	\$260,000
Environmental Protection Agency	STAG Water and Wastewater Infrastruc- ture Project	MS	City of Farmington for wastewater infrastructure project	\$260,000
Environmental Protection Agency	STAG Water and Wastewater Infrastruc- ture Project	MS	City of Greenville for drinking water and wastewater rehabilitation project	\$260,000
Environmental Protection Agency	STAG Water and Wastewater Infrastruc- ture Project	MS	City of Pascagoula for water and wastewater system improvements project	\$300,000
Environmental Protection Agency	STAG Water and Wastewater Infrastruc- ture Project	MS	City of Pelahatchie for wastewater infrastructure project	\$260,000
Environmental Protection Agency	STAG Water and Wastewater Infrastruc- ture Project	MS	City of Ridgeland for water and wastewater system improvements project	\$200,000
Environmental Protection Agency	STAG Water and Wastewater Infrastruc- ture Project	MS	Town of Seminary for the drinking water rehabilitation project	\$200,000
Environmental Protection Agency	STAG Water and Wastewater Infrastruc- ture Project	MS	West Lowndes County for wastewater infrastructure project	\$260,000
Environmental Protection Agency	STAG Water and Wastewater Infrastruc- ture Project	MS	West Madison Utility District, Drinking Water Improvements	\$500,000

õ

Agency	Account	State	Project	Amount
Environmental Protection Agency	STAG Water and Wastewater Infrastruc- ture Project	MT	City of Hamilton, Wastewater Treatment Plant Upgrades, Phase I	\$500,000
Environmental Protection Agency	STAG Water and Wastewater Infrastruc- ture Project	MT	City of Helena for water treatment plant reconstruction	\$300,000
Environmental Protection Agency	STAG Water and Wastewater Infrastruc- ture Project	MT	Crow Tribe in Crow Agency for a wastewater lagoon replacement	\$300,000
Environmental Protection Agency	STAG Water and Wastewater Infrastruc- ture Project	NC	Bladen County for regional surface water project	\$300,000
Environmental Protection Agency	STAG Water and Wastewater Infrastruc- ture Project	NC	City of Durham, Water and Wastewater Infrastructure Improvements	\$500,000
Environmental Protection Agency	STAG Water and Wastewater Infrastruc- ture Project	NC	Montgomery County, Wadeville Tank Improvement Project	\$500,000
Environmental Protection Agency	STAG Water and Wastewater Infrastruc- ture Project	NC	Town of Cary, Western Wake Regional Wastewater Management facility	\$500,000
Environmental Protection Agency	STAG Water and Wastewater Infrastruc- ture Project	ND	BDW Water System Association water system upgrades for the communities of Fortuna, Noonan and Columbus	\$500,000
Environmental Protection Agency	STAG Water and Wastewater Infrastruc- ture Project	ND	City of Valley City for drinking water system improvements	\$400,000
Environmental Protection Agency	STAG Water and Wastewater Infrastruc- ture Project	ND	City of Washburn for water treatment plant improvements	\$500,000
Environmental Protection Agency	STAG Water and Wastewater Infrastruc- ture Project	NE	City of Lincoln wastewater treatment upgrades	\$550,000
Environmental Protection Agency	STAG Water and Wastewater Infrastruc- ture Project	NE	City of Omaha combined sewer separation project	\$650,000

	೨
-	J

Environmental Protection Agency	STAG Water and Wastewater Infrastruc- ture Project	NH	City of Berlin for water systems improvements project	\$400,000
Environmental Protection Agency	STAG Water and Wastewater Infrastruc- ture Project	NH	City of Franklin for wastewater treatment facility improvements project	\$200,000
Environmental Protection Agency	STAG Water and Wastewater Infrastruc- ture Project	NH	City of Goffstown for municipal sewer water project	\$200,000
Environmental Protection Agency	STAG Water and Wastewater Infrastruc- ture Project	NH	City of Manchester for combined sewer overflow improvements project	\$400,000
Environmental Protection Agency	STAG Water and Wastewater Infrastruc- ture Project	NH	City of Nashua for combined sewer overflow improvements project	\$400,000
Environmental Protection Agency	STAG Water and Wastewater Infrastruc- ture Project	NJ	Borough of Hopatcong, Elba Point Water Infrastructure	\$500,000
Environmental Protection Agency	STAG Water and Wastewater Infrastruc- ture Project	NJ	Borough of Jamesburg for wastewater system upgrades	\$150,000
Environmental Protection Agency	STAG Water and Wastewater Infrastruc- ture Project	NJ	Borough of Merchantville for stormwater management system improvements	\$300,000
Environmental Protection Agency	STAG Water and Wastewater Infrastruc- ture Project	NJ	City of Engelwood, Sanitary Sewer Lateral Replacement Project	\$500,000
Environmental Protection Agency	STAG Water and Wastewater Infrastruc- ture Project	NJ	City of Newark for a water system security initiative	\$300,000
Environmental Protection Agency	STAG Water and Wastewater Infrastruc- ture Project	NJ	Cooper's Ferry Development Association for the Pyne Poynt Park Storm Water Management project in Camden	\$300,000
Environmental Protection Agency	STAG Water and Wastewater Infrastruc- ture Project	NJ	Passaic Valley Sewerage Authority for wastewater system improvements	\$300,000
Environmental Protection Agency	STAG Water and Wastewater Infrastruc- ture Project	NM	Bernalillo County for the Valley Utilities wastewater project	\$1,100,000

Agency	Account	State	Project	Amount
Environmental Protection Agency	STAG Water and Wastewater Infrastruc- ture Project	NM	City of Aztec for wastewater treatment plant improvements project	\$500,000
Environmental Protection Agency	STAG Water and Wastewater Infrastruc- ture Project	MM	City of Bloomfield for water system improvements	\$300,000
Environmental Protection Agency	STAG Water and Wastewater Infrastruc- ture Project	NM	City of Espanola, Drinking Water Improvements	\$700,000
Environmental Protection Agency	STAG Water and Wastewater Infrastruc- ture Project	NV	Boulder City, Third Water Intake	\$500,000
Environmental Protection Agency	STAG Water and Wastewater Infrastruc- ture Project	NV	City of Goldfield for water treatment facility improvements	\$300,000
Environmental Protection Agency	STAG Water and Wastewater Infrastruc- ture Project	NV	City of Henderson for wastewater system improvements	\$400,000
Environmental Protection Agency	STAG Water and Wastewater Infrastruc- ture Project	NV	City of Reno, Reno Sewer Improvements	\$500,000
Environmental Protection Agency	STAG Water and Wastewater Infrastruc- ture Project	NY	Cayuga County Water and Sewer Authority, Fairhaven Wastewater Infrastructure Improvements	\$500,000
Environmental Protection Agency	STAG Water and Wastewater Infrastruc- ture Project	NY	City of Middletown, Water and Wastewater Infrastructure Improvements	\$800,000
Environmental Protection Agency	STAG Water and Wastewater Infrastruc- ture Project	NY	City of New York, Twin Lakes Restoration Project	\$500,000
Environmental Protection Agency	STAG Water and Wastewater Infrastruc- ture Project	NY	City of Norwich, Replacement and Renovation of the Norwich Wastewater Treatment Plant	\$500,000
Environmental Protection Agency	STAG Water and Wastewater Infrastruc- ture Project	NY	City of Rochester, Durand Eastman Beach Water Quality Improvement Project	\$750,000

Environmental Protection Agency	STAG Water and Wastewater Infrastruc- ture Project	NY	Monroe County Water Authority, Town of Pittsford Disinfection By-Product Treatment Project	\$495,000
Environmental Protection Agency	STAG Water and Wastewater Infrastruc- ture Project	NY	Suffolk County Department of Public Works, Suffolk County Sewer District No. 3, Southwest Ocean Outfall Replacement	\$500,000
Environmental Protection Agency	STAG Water and Wastewater Infrastruc- ture Project	NY	Village of Canastota, Combined Sewer Overflow Infrastructure	\$500,000
Environmental Protection Agency	STAG Water and Wastewater Infrastruc- ture Project	NY	Village of Mamaroneck, Orainage Improvement Projects	\$500,000
Environmental Protection Agency	STAG Water and Wastewater Infrastruc- ture Project	NY	Village of Massena for drinking and wastewater system line improvements	\$300,000
Environmental Protection Agency	STAG Water and Wastewater Infrastruc- ture Project	NY	Village of Pelham, Stormwater Infrastructure	\$350,000
Environmental Protection Agency	STAG Water and Wastewater Infrastruc- ture Project	ОН	City of Barberton, Wolf Creek Dam Intake Valve and Enclosure Replacement	\$400,000
Environmental Protection Agency	STAG Water and Wastewater Infrastruc- ture Project	ОН	City of Defiance for a combined sewer overflow elimination project	\$300,000
Environmental Protection Agency	STAG Water and Wastewater Infrastruc- ture Project	ОН	Erie County, Wastewater Improvements	\$500,000
Environmental Protection Agency	STAG Water and Wastewater Infrastruc- ture Project	ОН	Metropolitan Sewer District of Greater Cincinnati, Eastern/Delta Sewer Separation Project	\$500,000
Environmental Protection Agency	STAG Water and Wastewater Infrastruc- ture Project	OH	Northeast Ohio Regional Sewer District for a wastewater improvements project	\$300,000
Environmental Protection Agency	STAG Water and Wastewater Infrastruc- ture Project	ОН	The Community Improvement Corporation of Springfield and Clark County, PrimeOhio II Industrial Park	\$500,000
Environmental Protection Agency	STAG Water and Wastewater Infrastruc- ture Project	ОН	Village of Cadiz, Wastewater Infrastructure Improvements	\$350,000

Agency	Account	State	Project	Amount
Environmental Protection Agency	STAG Water and Wastewater Infrastruc- ture Project	OK	Ada Public Works Authority, Wastewater Lift Station	\$500,000
Environmental Protection Agency	STAG Water and Wastewater Infrastruc- ture Project	OK	City of McAlester for water treatment plant rehabilitation project	\$300,000
Environmental Protection Agency	STAG Water and Wastewater Infrastruc- ture Project	OR	City of Portland for decentralized wastewater and stormwater management	\$300,000
Environmental Protection Agency	STAG Water and Wastewater Infrastruc- ture Project	OR	City of Riddle for wastewater system upgrade project	\$200,000
Environmental Protection Agency	STAG Water and Wastewater Infrastruc- ture Project	OR	Milton-Freewater for stormwater treatment plant construction project	\$300,000
Environmental Protection Agency	STAG Water and Wastewater Infrastruc- ture Project	PA	Allegheny County Sanitary Authority, Three Rivers Wet Weather Demonstration Program, Overflow Control Demonstration Facilities	\$600,000
Environmental Protection Agency	STAG Water and Wastewater Infrastruc- ture Project	PA	Borough of Dormont, Mattern Avenue Storm Sewer Project	\$138,000
Environmental Protection Agency	STAG Water and Wastewater Infrastruc- ture Project	PA	Bridgeport Borough in Montgomery County for combined sewer separation and sewer construction project	\$200,000
Environmental Protection Agency	STAG Water and Wastewater Infrastruc- ture Project	PA	Bristol Township, Wastewater Infrastructure Improvements	\$500,000
Environmental Protection Agency	STAG Water and Wastewater Infrastruc- ture Project	PA	Centre County, Philipsburg Borough Storm and Wastewater Infrastructure	\$500,000
Environmental Protection Agency	STAG Water and Wastewater Infrastruc- ture Project	PA	City of Reading, Wastewater Treatment Plant	\$500,000
Environmental Protection Agency	STAG Water and Wastewater Infrastruc- ture Project	PA	Cochranton Borough, Sewage Infrastructure	\$500,000

Environmental Protection Agency	STAG Water and Wastewater Infrastruc- ture Project	PA	Fayette County Redevelopment Authority, Dunbar Township Municipal Authority Sewer Project	\$1,000,000
Environmental Protection Agency	STAG Water and Wastewater Infrastruc- ture Project	PA	Lower Milford Township in Lehigh County for wastewater treatment plant construction project	\$200,000
Environmental Protection Agency	STAG Water and Wastewater Infrastruc- ture Project	PA	Redbank Valley Municipal Authority for wastewater and water quality protection project	\$200,000
Environmental Protection Agency	STAG Water and Wastewater Infrastruc- ture Project	PA	Salford Township, Tylersport Sewer Improvements	\$350,000
Environmental Protection Agency	STAG Water and Wastewater Infrastruc- ture Project	PA	Somerset County Board of Commissioners for the Bakersville water line extension	\$300,000
Environmental Protection Agency	STAG Water and Wastewater Infrastruc- ture Project	PA	Somerset County, Ralphton Water Infrastructure	\$200,000
Environmental Protection Agency	STAG Water and Wastewater Infrastruc- ture Project	PA	South Creek Township in Bradford County for wastewater and water quality protection project	\$200,000
Environmental Protection Agency	STAG Water and Wastewater Infrastruc- ture Project	PA	Washington County, Vestaburg-New Hill Sanitary Sewer System	\$1,000,000
Environmental Protection Agency	STAG Water and Wastewater Infrastruc- ture Project	Ri	City of East Providence, East Providence Sewer Project	\$200,000
Environmental Protection Agency	STAG Water and Wastewater Infrastruc- ture Project	RI	Lincoln Water Commission for drinking water system improvements	\$300,000
Environmental Protection Agency	STAG Water and Wastewater Infrastruc- ture Project	RI	Newport Chamber of Commerce, Aquidneck Wastewater Treatment Facility Planning	\$500,000
Environmental Protection Agency	STAG Water and Wastewater Infrastruc- ture Project	RI	Town of Bristol for wastewater system improvements	\$300,000
Environmental Protection Agency	STAG Water and Wastewater Infrastruc- ture Project	RI	Town of North Providence for stormwater system improvements	\$600,000

Agency	Account	State	Project	Amount
Environmental Protection Agency	STAG Water and Wastewater Infrastruc- ture Project	RI	Town of Warren for Touisset Point septic system upgrades and replacement	\$300,000
Environmental Protection Agency	STAG Water and Wastewater Infrastruc- ture Project	SC	City of Newberry, Wastewater Treatment Plant Upgrade & Expansion Project	\$500,000
Environmental Protection Agency	STAG Water and Wastewater Infrastruc- ture Project	SC	Oconee Joint Regional Sewer Authority construction project	\$500,000
Environmental Protection Agency	STAG Water and Wastewater Infrastruc- ture Project	SC	Town of Ehrhardt, Water Infrastructure Improvements	\$500,000
Environmental Protection Agency	STAG Water and Wastewater Infrastruc- ture Project	SD	City of Lake Norden for wastewater infrastructure improvements	\$400,000
Environmental Protection Agency	STAG Water and Wastewater Infrastruc- ture Project	SD	City of Mobridge for water supply infrastructure improvements	\$500,000
Environmental Protection Agency	STAG Water and Wastewater Infrastruc- ture Project	SD	Rapid City Source Water Protection Initiative for sewer system construction project	\$300,000
Environmental Protection Agency	STAG Water and Wastewater Infrastruc- ture Project	SD	Southern Black Hills Water System for drinking water system improvements	\$300,000
Environmental Protection Agency	STAG Water and Wastewater Infrastruc- ture Project	TN	East Tennessee Development District, Anderson (\$275,000) and Union (\$225,000) Counties, Water and Wastewater Infrastructure Improvements	\$500,000
Environmental Protection Agency	STAG Water and Wastewater Infrastruc- ture Project	TN Town of Surgoinsville for sewer line extension project		\$500,000
Environmental Protection Agency	STAG Water and Wastewater Infrastruc- ture Project	TN	Unicoi County for well water treatment plant improvements project	\$1,100,000
Environmental Protection Agency	STAG Water and Wastewater Infrastruc- ture Project	TN	West Knox Utility District and Ball Camp Community for sewer service extension project	\$300,000

Environmental Protection Agency	STAG Water and Wastewater Infrastruc- ture Project	ΤX	City of Alvarado, Sanitary Sewer Improvements	\$250,000
Environmental Protection Agency	STAG Water and Wastewater Infrastruc- ture Project	TX	City of Austin for sewer rehabilitation project	\$300,000
Environmental Protection Agency	STAG Water and Wastewater Infrastruc- ture Project	TX	City of Bryan, West Bryan Wastewater Treatment Plant	\$500,000
Environmental Protection Agency	STAG Water and Wastewater Infrastruc- ture Project	TX	City of Cotulla, Cotulla Wastewater Infrastructure System Repairs	\$500,000
Environmental Protection Agency	STAG Water and Wastewater Infrastruc- ture Project	TX	City of Goliad, Wastewater Treatment Facility Improvements	\$200,000
Environmental Protection Agency	STAG Water and Wastewater Infrastruc- ture Project	TX	City of Hondo, Sanitary Sewer Overflow Initiative	\$253,000
Environmental Protection Agency	STAG Water and Wastewater Infrastruc- ture Project	TX	City of Lubbock for water pipeline project	\$200,000
Environmental Protection Agency	STAG Water and Wastewater Infrastruc- ture Project	TX	City of Temple, Industrial Park Wastewater Line and Interceptor	\$500,000
Environmental Protection Agency	STAG Water and Wastewater Infrastruc- ture Project	TX	East Aldine Management District, District Water and Sanitary Sewer Initiative	\$500,000
Environmental Protection Agency	STAG Water and Wastewater Infrastruc- ture Project	ТХ	Lacy Lakeview, Sewer Collection/Lift Station	\$500,000
Environmental Protection Agency	STAG Water and Wastewater Infrastruc- ture Project	TX	Lufkin, TX for water infrastructure and treatment capacity development project	\$450,000
Environmental Protection Agency	STAG Water and Wastewater Infrastruc- ture Project	TX	Nacogdoches, TX for Lanana Creek Flood Mitigation project	\$1,000,000
Environmental Protection Agency	STAG Water and Wastewater Infrastruc- ture Project	TX	San Antonio Water System, Water and Wastewater Infrastructure Improvements	\$500,000

Agency	Account	State	Project	Amount
Environmental Protection Agency	vironmental Protection Agency STAG Water and Wastewater Infrastruc- ture Project UT Magna, UT for water reuse improvements project		Magna, UT for water reuse improvements project	\$300,000
Environmental Protection Agency	STAG Water and Wastewater Infrastruc- ture Project	UT	Riverton City, Water Pump Station	\$300,000
Environmental Protection Agency	STAG Water and Wastewater Infrastruc- ture Project	UT	Santaquin, UT for wastewater plant improvements project	\$360,000
Environmental Protection Agency	STAG Water and Wastewater Infrastruc- ture Project	UT	Washington Terrace, UT for water and sewer infrastructure replacement project	\$1,240,000
Environmental Protection Agency	STAG Water and Wastewater Infrastruc- ture Project	VA	City of Alexandria and Arlington County, Four Mile Run Water Quality Project	\$500,000
Environmental Protection Agency	STAG Water and Wastewater Infrastruc- ture Project	VA	City of Falls Church, Falls Church Stormwater and Sanitary Sewer Improvements	\$500,000
Environmental Protection Agency	STAG Water and Wastewater Infrastruc- ture Project	VA	City of Lynchburg, Combined Sewer Overflow Infrastructure	\$500,000
Environmental Protection Agency	STAG Water and Wastewater Infrastruc- ture Project	VA	Franklin County, Water System Improvements	\$500,000
Environmental Protection Agency	STAG Water and Wastewater Infrastruc- ture Project	VA	Town of Onancock, Water and Wastewater Treatment Infrastructure	\$500,000
Environmental Protection Agency	STAG Water and Wastewater Infrastruc- ture Project	VT	Ferrisburgh Fire District #1 for water supply upgrades	\$300,000
Environmental Protection Agency	STAG Water and Wastewater Infrastruc- ture Project	VT	Jay-Troy Sewer Authority for wastewater treatment facility improvements	\$925,000
Environmental Protection Agency	STAG Water and Wastewater Infrastruc- ture Project	VT	Town of Elmore for water supply and wastewater system improvements	\$275,000

0	۶	٠	,
		•	•

Environmental Protection Agency	STAG Water and Wastewater Infrastruc- ture Project	WA	City of Des Moines, Downtown Water Infrastructure Improvement Project	\$500,000
Environmental Protection Agency	STAG Water and Wastewater Infrastruc- ture Project	WA	City of Longview, Regional Water Treatment Facility	\$500,000
Environmental Protection Agency	STAG Water and Wastewater Infrastructure Project	WA	City of Mountlake Terrace, Downtown Water Main System Infrastructure	\$500,000
Environmental Protection Agency	STAG Water and Wastewater Infrastruc- ture Project	WA	City of Snohomish, Washington Wastewater Treatment Plant Upgrade	\$500,000
Environmental Protection Agency	STAG Water and Wastewater Infrastruc- ture Project	WA	City of University Place, University Place Sewer Infrastructure	\$500,000
Environmental Protection Agency	STAG Water and Wastewater Infrastruc- ture Project	WA	Mason County, Belfair Wastewater and Water Infrastructure	\$2,000,000
Environmental Protection Agency	STAG Water and Wastewater Infrastruc- ture Project	WA	Pend Oreille County Public Utility District for the Metaline Falls pipeline replacement project	\$400,000
Environmental Protection Agency	STAG Water and Wastewater Infrastruc- ture Project	WA	Town of Cathiamet wastewater treatment improvements	\$500,000
Environmental Protection Agency	STAG Water and Wastewater Infrastruc- ture Project	WA	Whatcom County for the Lake Whatcom stormwater plan implementation project	\$300,000
Environmental Protection Agency	STAG Water and Wastewater Infrastruc- ture Project	WI	City of Madison drinking water system improvements	\$300,000
Environmental Protection Agency	STAG Water and Wastewater Infrastruc- ture Project	WI	City of Nekoosa, Wastewater Treatment Facility	\$1,225,000
Environmental Protection Agency	STAG Water and Wastewater Infrastruc- ture Project	WI	City of Waukesha for drinking water system improvements	\$300,000
Environmental Protection Agency	STAG Water and Wastewater Infrastruc- ture Project	WI	Cumberland Municipal Utility, Water Infrastructure Improvements	\$500,000

ယ္

Agency	Account	State	Project	A <i>m</i> ount
Environmental Protection Agency	STAG Water and Wastewater Infrastruc- ture Project	WI	Heart of the Valley Metropolitan Sewage District for wastewater system improvements	\$300,000
Environmental Protection Agency	STAG Water and Wastewater Infrastruc- ture Project	WI	Metropolitan Milwaukee Sewer District for central sewer system improvements	\$300,000
Environmental Protection Agency	STAG Water and Wastewater Infrastruc- ture Project	WI	Village of Biron, Water and Sanitary Sewer Infrastructure	\$1,225,000
Environmental Protection Agency	STAG Water and Wastewater Infrastruc- ture Project	WV	Central Hampshire PSD, Sewer Interconnector	\$500,000
Environmental Protection Agency	STAG Water and Wastewater Infrastruc- ture Project	wv	City of Glen Dale, Water Line Extension and Improvement Project	\$310,000
Environmental Protection Agency	STAG Water and Wastewater Infrastruc- ture Project	WV	City of Moorefield for wastewater treatment plan improvements	\$3,000,000
Environmental Protection Agency	STAG Water and Wastewater Infrastruc- ture Project	WV	Kanawha County Commission for the Derrick's Creek waterline replacement project	\$184,000
Environmental Protection Agency	STAG Water and Wastewater Infrastruc- ture Project	WV	Mingo County Commission, Mingo County Air Transportation Park Water Project	\$750,000
Environmental Protection Agency	STAG Water and Wastewater Infrastruc- ture Project	wv	Ohio River Sanitation Commission for organic detection system improvements	\$1,000,000
Environmental Protection Agency	STAG Water and Wastewater Infrastruc- ture Project	WV	Taylor County Commission, Sewer Extension	\$1,000,000
Environmental Protection Agency	STAG Water and Wastewater Infrastruc- ture Project	WY	Lincoln County for water treatment plant rehabilitation project	\$300,000
US Forest Service	Research	ME, NH, VT	Northeastern States Research Cooperative	\$2,100,000

US Forest Service	Research	MS	Center for Bottomlands Hardwood Research	\$400,000
US Forest Service	Research	WI	Forest Products Laboratory Equipment	\$1,300,000
US Forest Service	State & Private Forestry	CA	California Small Forest Products Business Assistance	\$1,700,000
US Forest Service	State & Private Forestry	IL	City of Chicago—Greenstreets	\$300,000
US Forest Service	State & Private Forestry	IN	Hardwood Scanning Center, Purdue University	\$500,000
US Forest Service	State & Private Forestry	MI	Tree Replacement, River Rouge	\$50,000
US Forest Service	State & Private Forestry	MO	University of Missouri Woody Biomass Demonstration Project	\$300,000
US Forest Service	State & Private Forestry	NH	Northern Forest Sustainable Economy Initiative	\$200,000
US Forest Service	State & Private Forestry	VT	Vermont Wood Products Collaborative	\$350,000
US Forest Service	State & Private Forestry	WA	Tacoma-Seattle Urban Forest	\$500,000
US Forest Service	State & Private Forestry	wv	Wood Education and Resource Center	\$2,673,000
US Forest Service	Forest Legacy .	СО	Snow Mountain Ranch	\$2,500,000
US Forest Service	Forest Legacy	DE	Green Horizons	\$2,000,000
US Forest Service	Forest Legacy	GA	Southland—Silver Lake	\$3,500,000
US Forest Service	Forest Legacy	ME	Machias River	\$3,450,000
US Forest Service	Forest Legacy	MI	Northern Great Lakes Forest, Kamehameha	\$2,000,000
US Forest Service	Forest Legacy	MN	Koochiching	\$3,500,000
US Forest Service	Forest Legacy	MS	Mississippi Forest Legacy Program	\$500,000
US Forest Service	Forest Legacy	MT	North Swan River Valley	\$2,000,000
US Forest Service	Forest Legacy	NH	Crotched Mountain	\$1,765,000

$\frac{2}{2}$

Agency	Account	State	Project	Amount
US Forest Service	Forest Legacy	PA	Glatfelter Tree Farm	\$3,500,000
US Forest Service	Forest Legacy	UT	Chalk Creek South Fork #2	\$3,100,000
US Forest Service	Forest Legacy	VT	Eden Forest	\$1,800,000
US Forest Service	Forest Legacy	WV	Potomac River Watershed South Branch Project	\$3,670,000
US Forest Service	National Forest System	KY	Daniel Boone National Forest Law Enforcement Operations	\$886,000
US Forest Service	National Forest System	МО	Mark Twain National Forest, Methamphetamine Prevention	\$492,000
US Forest Service	National Forest System	NM	Valles Caldera National Preserve	\$4,000,000
US Forest Service	Capital Improvement and Maintenance (construction)	AK	Tongass National Forest Road Improvements	\$1,000,000
US Forest Service	Capital Improvement and Maintenance (construction)	CA	Keenwild Wildfire Helicopter Base Upgrades	\$600,000
US Forest Service	Capital Improvement and Maintenance (construction)	Н	Hawaii Research Station Construction	\$2,500,000
US Forest Service	Capital Improvement and Maintenance (construction)	NC	Uwharrie National Forest, Campground Electrical Upgrades	\$185,000
US Forest Service	Capital Improvement and Maintenance (construction)	NV	Humboldt-Toiyabe National Forest Reno-to-Tahoe Trail	\$300,000
US Forest Service	Capital Improvement and Maintenance (construction)	OR	Timberline Lodge Facilities Improvements	\$200,000
US Forest Service	Capital Improvement and Maintenance (construction)	PA	Kinzua Dam Marina Repairs	\$300,000

က

US Forest Service	Capital Improvement and Maintenance (construction)	SC	Improving Access to Sumter National Forest Resources in Union County	\$250,000
US Forest Service	Capital Improvement and Maintenance (construction)	TN	Cherokee National Forest Workstation Improvements	\$1,500,000
US Forest Service	Capital Improvement and Maintenance (construction)	WV	Monongahela National Forest Facilities Improvement	\$1,271,000
US Forest Service	Capital Improvement and Maintenance (construction)	WV	Monongahela National Forest Road Improvements	\$825,000
US Forest Service	Capital Improvement and Maintenance (construction)	wv	Monongahela National Forest Trail Improvements	\$350,000
US Forest Service	Land Acquisition	AL	Alabama National Forests	\$1,250,000
US Forest Service	Land Acquisition	CA	Angeles National Forest	\$2,000,000
US Forest Service	Land Acquisition	CA	Cleveland National Forest	\$3,000,000
US Forest Service	Land Acquisition	CA	Los Padres National Forest	\$1,000,000
US Forest Service	Land Acquisition	CA	Pacific Crest National Scenic Trail	\$500,000
US Forest Service	Land Acquisition	CA	Tahoe and El Dorado National Forests	\$2,500,000
US Forest Service	Land Acquisition	CO	Arapaho National Forest	\$3,000,000
US Forest Service	Land Acquisition	CO	Uncompangre National Forest	\$1,250,000
US Forest Service	Land Acquisition	FL	Florida National Forests, Osceola	\$500,000
US Forest Service	Land Acquisition	КҮ	Daniel Boone National Forest	\$250,000
US Forest Service	Land Acquisition	MN	Superior National Forest	\$1,000,000
US Forest Service	Land Acquisition	MT	Gallatin National Forest	\$4,000,000

Agency	Account	State	Project	Amount
US Forest Service	Land Acquisition	NM	Cibola National Forest	\$2,600,000
US Forest Service	Land Acquisition	OR, WA	Columbia River Gorge	\$2,000,000
US Forest Service	Land Acquisition	SD	Black Hills National Forest	\$1,900,000
US Forest Service	Land Acquisition	TN, NC	Cherokee National Forest	\$5,000,000
US Forest Service	Land Acquisition	UT	Wasatch-Cache National Forest	\$2,000,000
US Forest Service	Land Acquisition	VA	George Washington and Jefferson National Forest	\$1,775,000
US Forest Service	Land Acquisition	ντ	Green Mountain National Forest	\$3,000,000
US Forest Service	Land Acquisition	WI	Chequamegon-Nicolet National Forest	\$2,000,000
US Forest Service	Wildland Fire Management	CA	Lake Tahoe Community Fire Protection Project	\$5,000,000

DISCLOSURE OF EARMARKS AND CONGRESSIONALLY DIRECTED SPENDING ITEMS

Following is a list of congressional earmarks and congressionally directed spending items (as defined in clause 9 of rule XXI of the Rules of the House of Representatives and rule XLIV of the Standing Rules of the Senate, respectively) included in the bill or this explanatory statement, along with the name of each Senator, House Member, Delegate, or Resident Commissioner who submitted a request to the Committee of jurisdiction for each item so identified. Reference in the following table to "The President" is a reference to President Bush. Neither the bill nor the explanatory statement contains any limited tax benefits or limited tariff benefits as defined in the applicable House and Senate rules.

INTERIOR/ENVIRONMENT

A	Assessed	State	Project	Amount	Re	quester(s)
Agency	Account	State		Ameunt	Senate	House
Bureau of Land Management	Management of Lands and Resources	CO	Shipment and storage of oil shale core samples	\$1,000,000	Allard	
Bureau of Land Management	Management of Lands and Resources	NM	Galisteo Basin Archaeological Sites Protection	\$500,000		Udall, Tom
Bureau of Land Management	Management of Lands and Resources	UT	GIS Cadastral Mapping in Utah	\$750,000	Bennett	
Bureau of Land Management	Construction	CA	King Range National Conservation Area—Paradise Ridge Mountain Bike Trail	\$600,000	Feinstein	Thompson, Mike
Bureau of Land Management	Construction	NV	California National Historic Trail Inter- pretive Center—exhibits, trails, am- phitheater	\$1,500,000	Reid	
Bureau of Land Management	Land Acquisition	CA	Santa Rosa and San Jacinto Mountains National Monument	\$1,300,000	Feinstein	Bono Mack, Mary
Bureau of Land Management	Land Acquisition	CA	Upper Sacramento River Area of Crit- ical Environmental Concern (ACEC)	\$2,200,000	Feinstein	
Bureau of Land Management	Land Acquisition	CO	Arkansas River Special Recreation Management Area (SRMA)	\$2,200,000	President, Salazar	
Bureau of Land Management	Land Acquisition	1D	Henry's Lake ACEC	\$2,000,000	Craig, Crapo	Simpson, Michael K.
Bureau of Land Management	Land Acquisition	ΙD	Upper Snake/South Fork Snake River ACEC/SRMA	\$500,000	President, Craig, Crapo	Simpson, Michael K.
Bureau of Land Management	Land Acquisition	MT	Meeteetse Spires ACEC	\$1,000,000	President, Baucus, Tester	Rehberg, Dennis R.
Bureau of Land Management	Land Acquisition	OR	Cascade-Siskiyou National Monument	\$875,000	Wyden	DeFazio, Peter A.; Pelosi, Nancy

Bureau of Land Management	Land Acquisition	0R	Sandy River/Oregon National Historic Trail	\$1,350,000	President, Wyden, Smith	Blumenauer, Earl
Fish and Wildlife Service	Resource Management	н	Hawaii Invasive Species Management	\$350,000	Inouye, Akaka	Hirono, Mazie K.; Abercrombie, Neil
Fish and Wildlife Service	Resource Management	ID	Idaho Sage Grouse	\$250,000	Craig	Simpson, Michael K.
Fish and Wildlife Service	Resource Management	MS	Mississippi State Natural Resources Program	\$350,000	Cochran, Wicker	,
Fish and Wildlife Service	Resource Management	NV	Lahontan Cutthroat Trout	\$250,000	Reid	
Fish and Wildlife Service	Resource Management	NV	Nevada Biodiversity Research and Con- servation Project	\$350,000	Reid	
Fish and Wildlife Service	Resource Management	TX	Caddo Lake Ramsar Center	\$150,000	Hutchison	
Fish and Wildlife Service	Construction	AL	Cahaba River National Wildlife Ref- uge—plan and design vistor center	\$300,000	Shelby	Bachus, Spencer
Fish and Wildlife Service	Construction	AR	Mammoth Springs National Fish Hatch- ery—complete visitor center	\$1,750,000	Lincoln, Pryor	
Fish and Wildlife Service	Construction	CA	Don Edwards San Francisco Bay Na- tional Wildlife Refuge Complex—San Francisco Bay salt pond restoration and levee maintenance	\$4,000,000	Feinstein, Boxer	
Fish and Wildlife Service	Construction	н	Kealia Pond National Wildlife Refuge— plan and design replacement office and visitor center	\$750,000	Inouye, Akaka	
Fish and Wildlife Service	Construction	MD	Patuxent Research Refuge—major safety reconstruction	\$3,000,000	Cardin	Hoyer, Steny H.
Fish and Wildlife Service	Construction	MI	Great Lakes Mass Marking	\$1,500,000		Dingell, John D.

ယ

A		State	Durings	Amount	Requester(s)		
Agency	Account	State	Project	AMOUNT	Senate	House	
Fish and Wildlife Service	Construction	MS	Theodore Roosevelt National Wildlife Refuge—plan and design visitor center	\$600,000	Cochran, Wicker		
Fish and Wildlife Service	Construction	NC, WA	Red Wolf Breeding Facility Relocation	\$870,000		Shuler, Heath	
Fish and Wildlife Service	Construction	TN	Tennessee National Wildlife Refuge— plan and design office and visitor center	\$800,000	Alexander	Tanner, John S.	
Fish and Wildlife Service	Construction	WA	Gig Harbor Fish Passage	\$800,000		Dicks, Norman D.	
Fish and Wildlife Service	Construction	WA	Nisqually National Wildlife Refuge	\$750,000		Smith, Adam	
Fish and Wildlife Service	Construction	wv	National Conservation Training Cen- ter—telecommunications infrastruc- ture and roads	\$1,500,000	Byrd		
Fish and Wildlife Service	Construction	wv	Ohio River Islands National Wildlife Refuge—river island erosion mitiga- tion	\$800,000	Byrd		
Fish and Wildlife Service	Construction	wv	White Sulphur Springs NFH—facilities and water supply improvements	\$750,000	Byrd		
Fish and Wildlife Service	Land Acquisition	CA	San Joaquin River National Wildlife Refuge	\$900,000	Feinstein		
Fish and Wildlife Service	Land Acquisition	FL	Crystal River National Wildlife Refuge	\$1,500,000	Bill Nelson	Brown-Waite, Ginny	
Fish and Wildlife Service	Land Acquisition	н	James Campbell National Wildlife Ref- uge	\$7,000,000	Inouye, Akaka	Hirono, Mazie K.; Abercrombie, Neil	

Fish and Wildlife Service	Land Acquisition	IA	Driftless Area National Wildlife Refuge	\$250,000	Harkin	
Fish and Wildlife Service	Land Acquisition	IN	Patoka National Wildlife Refuge	\$500,000	Lugar, Bayh	Ellsworth, Brad
Fish and Wildlife Service	Land Acquisition	ку	Clarks River National Wildlife Refuge	\$750,000	McConnell	
Fish and Wildlife Service	Land Acquisition	MA, VT, NH, CT	Silvio O. Conte National Fish and Wild- life Refuge	\$3,815,000	Leahy, Gregg, Kennedy, Dodd, Lieberman, Kerry, Sununu	DeLauro, Rosa L.; Olver, John W.; Murphy, Christopher S.; Neal, Richard E.; Hodes, Paul W.
Fish and Wildlife Service	Land Acquisition	MD	Blackwater National Wildlife Refuge	\$1,000,000	Cardin	Gilchrest, Wayne T.
Fish and Wildlife Service	Land Acquisition	MN, IA	Northern Tallgrass Prairie National Wildlife Refuge	\$500,000	Harkin, Coleman, Klobuchar	Walz, Timothy J.
Fish and Wildlife Service	Land Acquisition	MT	Rocky Mountain Front Conservation Area	\$1,000,000	Baucus, Tester	
Fish and Wildlife Service	Land Acquisition	NE	Rainwater Basin Wetlands Management District	\$500,000	Ben Nelson	
Fish and Wildlife Service	Land Acquisition	NH	Lake Umbagog National Wildlife Refuge	\$1,000,000	Gregg, Sununu	Hodes, Paul W.
Fish and Wildlife Service	Land Acquisition	NJ	Great Swamp National Wildlife Refuge	\$750,000	Lautenberg, Menendez	Frelinghuysen, Rodney P.; Sires, Albio
Fish and Wildlife Service	Land Acquisition	NJ	Supawna Meadows National Wildlife Refuge	\$1,500,000	Lautenberg, Menendez	LoBiondo, Frank A.; Sires, Albio
Fish and Wildlife Service	Land Acquisition	RI	Rhode Island National Wildlife Refuge Complex	\$700,000	Reed, Whitehouse	Langevin, James R.
Fish and Wildlife Service	Land Acquisition	SD	Dakota Tallgrass Prairie Wildlife Man- agement Area	\$500,000	Johnson, Thune	Herseth Sandlin, Stephanie
Fish and Wildlife Service	Land Acquisition	тх	Lower Rio Grande Valley National Wild- life Refuge	\$500,000	Hutchison	Hinojosa, Rubén; Ortiz, Solomon P.

Agency	Account	State	Project	Amount	R	equester(s)
Agency /	Account	State	riuject	AIIIUUIIL	Senate	House
Fish and Wildlife Service	Land Acquisition	VA	Rappahannock River Valley National Wildlife Refuge	\$1,500,000	Warner, Webb	Wittman, Robert J.; Moran, James P.
Fish and Wildlife Service	Land Acquisition	wv	Canaan Valley National Wildlife Refuge	\$2,250,000	Byrd	
Fish and Wildlife Service	Land Acquisition	wv	Ohio River Islands National Wildlife Refuge	\$500,000	Byrd	
National Park Service	Statutory or Contractual Aid	AL	National Voting Rights Center	\$350,000	,	Davis, Artur
National Park Service	Statutory or Contractual Aid	CA	Angel Island Immigration Station	\$1,250,000	Feinstein, Boxer	Pelosi, Nancy; Woolsey, Lynn C.
National Park Service	Statutory or Contractual Aid	CA	Yosemite schools (P.L. 109-131)	\$400,000	Feinstein	
National Park Service	Statutory or Contractual Aid	DC	National Law Enforcement Memorial	\$500,000	Feinstein, Leahy, Biden	Moran, James P.; Hoyer, Steny H.; Stupak, Bart
National Park Service	Statutory or Contractual Aid	н	Native Hawaiian Culture & Arts pro- gram	\$500,000	mouye, Akaka	,
National Park Service	Statutory or Contractual Aid	MD, VA	Chesapeake Bay Gateways	\$1,000,000	Mikulski, Cardin	Moran, James P.; Hoyer, Steny H.; Sarbanes, John P.; Ruppersberger, C. A. Dutch; Wittman, Robert J.
National Park Service	Statutory or Contractual Aid	МІ	River Raisin War of 1812 Battlefield	\$350,000		Dingell, John D.
National Park Service	Statutory or Contractual Aid	NH	Lamprey Wild & Scenic River	\$200,000	Gregg, Sununu	Shea-Porter, Carol
National Park Service	Statutory or Contractual Aid	NY	Hudson-Fulton-Champlain Quadricentennial	\$750,000	Leahy	Hinchey, Maurice D.; Gillibrand, Kirsten E.; Hall, John J.; Meeks, Gregory W.; Lowey, Nita M.; Towns, Edolphus

တ

_	1

National Park Service	Statutory or Contractual Aid	υτ	Crossroads of the West Historic District	\$300,000	Bennett	Bishop, Rob
National Park Service	Save America's Treasures	AL	Fort Morgan, Gulf Shores	\$150,000	Sessions	
National Park Service	Save America's Treasures	AL	Historic Blakely Park Spanish Fort	\$50,000		Bonner, Jo
National Park Service	Save America's Treasures	AL	Historic Jackson Jefferson Franklin Home	\$100,000		Rogers (AL), Mike
National Park Service	Save America's Treasures	AL	Historic Peterson Hall	\$150,000		Aderholt, Robert B.
National Park Service	Save America's Treasures	AL	Magnolia Grove, Greensboro	\$350,000	Shelby	
National Park Service	Save America's Treasures	AZ	Glendale Historic Entryway	\$200,000		Pastor, Ed
National Park Service	Save America's Treasures	CA	Mission San Carlos, Carmel	\$650,000	Feinstein	
National Park Service	Save America's Treasures	CA	Shipyard 3 Historic District, Richmond	\$150,000		Miller, George
National Park Service	Save America's Treasures	co	Hutchinson Ranch House, Salida	\$260,000	Allard	
National Park Service	Save America's Treasures	GA	1925 Coach Stop, Savannah	\$300,000	Chambliss	
National Park Service	Save America's Treasures	HI	Royal Mausoleum / Mauna Ala, Hono- lulu	\$300,000	Inouye	
National Park Service	Save America's Treasures	IA	Salisbury House, Des Moines	\$400,000	Harkin, Grassley	Boswell, Leonard L.
National Park Service	Save America's Treasures	ID	Rexburg Historic Westwood Theater	\$150,000		Simpson, Michael K.
National Park Service	Save America's Treasures	IL	Loyola University, Mundelein	\$200,000	Durbin	
National Park Service	Save America's Treasures	IN	Bass Mansion, Fort Wayne	\$100,000		Souder, Mark E.
National Park Service	Save America's Treasures	КУ	Liberty Hall National Historic Landmark	\$150,000		Chandler, Ben
National Park Service	Save America's Treasures	LA	Julius Freyhan High School, St. Francisville	\$250,000	Landrieu	
National Park Service	Save America's Treasures	MA	Historic Deerfield, Ashley Barn	\$150,000		Olver, John W.

Agency	Account	State	Project	A	Requester(s)		
Agency	ACCOUNT	State	Project	Amount	Senate	House	
National Park Service	Save America's Treasures	MD	Jefferson Patterson House	\$150,000		Hoyer, Steny H.; Ruppersberger, C. A. Dutch	
National Park Service	Save America's Treasures	MD	Uncle Tom's Cabin Historic Site	\$100,000		Van Hollen, Chris	
National Park Service	Save America's Treasures	MI	Point Betsie Lighthouse, Frankfort	\$225,000	Stabenow, Levin		
National Park Service	Save America's Treasures	MN	Shubert Center, Minneapolis	\$240,000	Coleman	Ellison, Keith	
National Park Service	Save America's Treasures	MS	Hawkins Field, Jackson	\$350,000	Cochran, Wicker		
National Park Service	Save America's Treasures	MS	West Point Historic Post Office, West Point	\$100,000	Cochran		
National Park Service	Save America's Treasures	MT	Historic Havre U.S. Post Office and Federal Courthouse	\$100,000	6	Rehberg, Dennis R.	
National Park Service	Save America's Treasures	NJ	Cape May Point World War II Tower	\$100,000		ŁoBiondo, Frank A.	
National Park Service	Save America's Treasures	NV	St. Augustine Church, Austin	\$150,000	Reid		
National Park Service	Save America's Treasures	NY .	Denison-White Mansion	\$150,000		Serrano, José	
National Park Service	Save America's Treasures	NY	Parish Mansion, Ogdensburg	\$150,000		McHugh, John M.	
National Park Service	Save America's Treasures	NY	Village Hall, Waverly	\$150,000		Hinchey, Maurice D.	
National Park Service	Save America's Treasures	NY	WPA Mural Conservation, Harlem Hos- pital	\$150,000		Rangel, Charles B.	
National Park Service	Save America's Treasures	ОН	Five Oaks Building, Massillon	\$125,000	·	Regula, Ralph	
National Park Service	Save America's Treasures	- OH	Kinsman House, Warren	\$150,000		Ryan, Yim	

National Park Service	Save America's Treasures	ОН	Rankin House State Memorial	\$150,000	l	Schmidt, Jean
National Park Service	Save America's Treasures	PA	African American Art Museum, Historic Archives	\$150,000		Fattah, Chaka
National Park Service	Save America's Treasures	PA	Historic Mishler Theatre	\$150,000		Shuster, Bill
National Park Service	Save America's Treasures	PA	State Theatre Historic Facade	\$175,000		Dent, Charles W.
National Park Service	Save America's Treasures	PA	Titusville Historic District	\$75,000		Peterson, John E.
National Park Service	Save America's Treasures	Ri	Lederer Theater, Providence	\$250,000	Reed	
National Park Service	Save America's Treasures	SC	Georgetown Old Market	\$150,000		Brown, Jr., Henry E.
National Park Service	Save America's Treasures	SC	Williamsburg County Courthouse	\$171,000		Clyburn, James E.
National Park Service	Save America's Treasures	SC	Winnsboro Historic Clock Building	\$175,000		Spratt, Jr., John M.
National Park Service	Save America's Treasures	SD	Days of '76 Museum (artifacts), Dead- wood	\$150,000	Johnson	Herseth Sandlin, Stephanie
National Park Service	Save America's Treasures	TN	Cannon County Courthouse	\$100,000		Gordon, Bart
National Park Service	Save America's Treasures	TN	Tennessee State Museum	\$400,000	Alexander	
National Park Service	Save America's Treasures	ТХ	Comal County Courthouse	\$150,000		Smith, Lamar
National Park Service	Save America's Treasures	TX	Ideson Library, Houston	\$300,000	Hutchison	Jackson-Lee, Sheila
National Park Service	Save America's Treasures	TX	Layland Carnegie Library	\$150,000		Edwards, Chet
National Park Service	Save America's Treasures	VA	Historic Battersea Home	\$150,000		Forbes, J. Randy
National Park Service	Save America's Treasures	VA	Historic Huntley Estate	\$100,000		Moran, James P.
National Park Service	Save America's Treasures	VT	Historic Chafee Arts Center	\$84,000		Welch, Peter
National Park Service	Save America's Treasures	WA	Mason County Courthouse Restoration	\$200,000		Dicks, Norman D.

A	. Account	State	Project	Amount	Requester(s)	
Agency	Account	State	Project	Amount	Senate	House
National Park Service	Save America's Treasures	WI	Medford Carnegie Library	\$45,000		Obey, David R.
National Park Service	Save America's Treasures	wv	Fisherman's Hall, Charles Town	\$125,000	Byrd	
National Park Service	Save America's Treasures	wv	Wheeling B&O Railroad Station	\$150,000		Mollohan, Alan B.
National Park Service	Construction	CA	California Nat'l Parks (mines)	\$680,000	Feinstein	_
National Park Service	Construction	CA	Golden Gate Nat'l Rec Area (Pt Bonita)	\$1,600,000	Feinstein	
National Park Service	Construction	CA	Joshua Tree National Park Visitor Cen- ter	\$300,000		Lewis, Jerry
National Park Service	Construction	CA	Manzanar Nat'l Historic Site (barracks)	\$900,000	Feinstein	
National Park Service	Construction	CA	Yosemite Nat'l Park (tunnel)	\$800,000	Feinstein	
National Park Service	Construction	co	Rocky Mountain Nat'l Park	\$1,270,000	President, Salazar	
National Park Service	Construction	FL	Everglades Nat'l Park	\$60,000,000	President, Bill Nelson, Martinez	
National Park Service	Construction	МА	Boston Harbor Islands NRA (Pavilion)	\$5,000,000	Kennedy, Kerry	
National Park Service	Construction	МО	Jefferson Nat'l Expansion Memorial (riverfront bridge)	\$1,500,000	Bond	
National Park Service	Construction	NC	Blue Ridge Pkwy	\$7,097,000	President, Dole	
National Park Service	Construction	NC	Cape Hatteras Nat'l Seashore	\$3,090,000	President, Dole	Price, David
National Park Service	Construction	NC	Ft Raleigh Nat'l Historical Site	\$7,213,000	President, Dole	
National Park Service	Construction	NM	Bandelier Nat'l Momument	\$3,178,000	President, Bingaman	

_	_
:	_
-	_

National Park Service	Construction	NY	Castle William Gateway NRA	\$1,350,000	_	Nadler, Jerrold
National Park Service	Construction	ОН	Cuyahoga Valley National Park	\$1,000,000	President	Regula, Ralph; Sutton, Betty
National Park Service	Construction	PA	Flt. 93 Nat'l Memorial	\$1,200,000	Specter, Casey	Shuster, Bill
National Park Service	Construction	PA	Valley Forge National Park, Welcome Center	\$1,000,000		Sestak, Joe
National Park Service	Construction	TN	Great Smoky Mts Nat'l Park (p/d storage)	\$90,000	Alexander	
National Park Service	Construction	TN	Moccasin Bend National Archaeological District	\$500,000		Wamp, Zach
National Park Service	Construction	UT	Utah Public Land Artifact Pres. Act	\$1,000,000	Bennett, Hatch	Matheson, Jim
National Park Service	Construction	VA	Booker T Washington NM	\$500,000		Goode, Jr., Virgil H.
National Park Service	Construction	VA	Jones Point Lighthouse Restoration	\$640,000		Moran, James P.
National Park Service	Construction	VA	Roosevelt Island Improvements, GW Parkway	\$250,000		Moran, James P.
National Park Service	Construction	WA	Olympic Nat'l Park (Elwha)	\$20,000,000	President, Murray	
National Park Service	Construction	WI	Apostle Islands National Lakeshore— lighthouse reconstructions	\$5,000,000	,	Obey, David R.
National Park Service	Construction	WI	Ice Age National Scenic Trail	\$125,000		Baldwin, Tammy; Petri, Thomas E.; Obey, David R.
National Park Service	Construction	wv	New River Gorge Nat'l River	\$2,600,000	Byrd	
National Park Service	Land Acquisition	CA	Golden Gate National Recreation Area	\$4,000,000	Feinstein	
National Park Service	Land Acquisition	CA	Whiskeytown National Recreation Area	\$460,000	Feinstein	
National Park Service	Land Acquisition	ID	Minidoka National Historic Site	\$350,000	Craig	

Agency	Account	State	Project	Amount	Requester(s)	
	Account	State	riuject	Alliount	Senate	House
National Park Service	Land Acquisition	KY	Cumberland Gap National Historic Park	\$1,150,000	McConnell	Rogers, Harold
National Park Service	Land Acquisition	MA	Cape Cod National Seashore	\$1,750,000	Kennedy, Kerry	Olver, John W.; Delahunt, Wil- liam D.
National Park Service	Land Acquisition	ME	Acadia National Park	\$750,000	Snowe, Collins	Allen, Thomas H.
National Park Service	Land Acquisition	MI	Sleeping Bear Dunes National Lake- shore	\$500,000	Levin, Stabenow	
National Park Service	Land Acquisition	NC	Guilford Courthouse National Military Park	\$828,000	President, Dole	
National Park Service	Land Acquisition	NH	Appalachian National Scenic Trail	\$1,375,000	Gregg	
National Park Service	Land Acquisition	NM	El Malpais National Monument	\$150,000	President, Bingaman	·
National Park Service	Land Acquisition	PA, NJ	Delaware Water Gap National Recre- ation Area	\$1,000,000	Specter, Lautenberg, Menendez, Casey	Garrett, Scott; Carney, Chris- topher P.
National Park Service	Land Acquisition	SC	Congaree National Park	\$2,690,000	Graham	Clyburn, James E.
National Park Service	Land Acquisition	TX	Big Thicket National Preserve	\$1,000,000	Hutchison	Brady, Kevin
National Park Service	Land Acquisition	VA	Shenandoah Valley Battlefield National Historic District	\$1,985,000	Warner, Webb	,
National Park Service	Land Acquisition	VI	Virgin Islands National Park	\$2,250,000	Feinstein	Christensen, Donna M.
National Park Service	Land Acquisition	WA	Lake Chelan National Recreation Area	\$900,000	Murray	
National Park Service	Land Acquisition	WA	Mt. Rainier National Park	\$1,807,000	President, Murray, Cantwell	Smith, Adam

C	ċ

National Park Service	Land Acquisition	WI	Ice Age National Scenic Trail	\$1,000,000	Koh!	Baldwin, Tammy; Petri, Thomas E.; Obey, David R.
National Park Service	Land Acquisition	w	Gauley River National Recreation Area	\$780,000	Byrd	
National Park Service	Land Acquisition	wv	Harper's Ferry National Historic Park	\$2,000,000	Byrd	
National Park Service	Land Acquisition	wv	New River Gorge National River	\$500,000	Byrd	
U.S. Geological Survey	Surveys, Investigations & Research	AR	Arkansas Seismological Observatory	\$500,000	Lincoln, Pryor	Snyder, Vic
U.S. Geological Survey	Surveys, Investigations & Research	AZ	Upper San Pedro River Monitoring and Reporting	\$295,000		Giffords, Gabrielle
U.S. Geological Survey	Surveys, Investigations & Research	CA	CA seafloor mapping	\$500,000	Feinstein	×,
U.S. Geological Survey	Surveys, Investigations & Research	CA	Salt Ponds restoration	\$500,000	Feinstein, Boxer	Honda, Michael M.; Lofgren, Zoe
U.S. Geological Survey	Surveys, Investigations & Research	CA	San Diego Formation aquifer mapping	\$900,000	Feinstein	Filner, Bob; Davis, Susan A.
U.S. Geological Survey	Surveys, Investigations & Research	HI	Well monitoring and water assess- ments	\$500,000	Inouye, Akaka	
U.S. Geological Survey	Surveys, Investigations & Research	LA	Long Term Estuary Assessments Group	\$400,000	Landrieu, Vitter	Melancon, Charlie; Jefferson, William J.; Alexander, Rodney
U.S. Geological Survey	Surveys, Investigations & Research	NM	US-Mexico Transboundary Aquifer As- sessment	\$500,000	Bingaman	Pastor, Ed; Grijalva, Raúl M.; Pearce, Stevan
U.S. Geological Survey	Surveys, Investigations & Research	NV	Nye County, NV, mineral assessment	\$650,000	Reid, Ensign	
U.S. Geological Survey	Surveys, Investigations & Research	VT	Lake Champlain monitoring	\$497,000	Leahy	
U.S. Geological Survey	Surveys, Investigations & Research	WA	Hood Canal Dissolved Oxygen Study	\$270,000		Dicks, Norman D.
U.S. Geological Survey	Surveys, Investigations & Research	wv	Leetown Science Center, molecular bi- ology	\$800,000	Byrd	

	t	CLL	Decises	A	Requester(s)	
Agency	Account	State	Project	Amount	Senate	House
Minerals Management Service	Minerals Management Service	MS	Center for Marine Resources and Envi- ronmental Technology	\$900,000	Cochran, Wicker	Childers
Bureau of Indian Affairs	Operation of Indian Programs	IL.	National Ironworkers Training Program for American Indians	\$400,000		Lynch, Stephen F.
Bureau of Indian Affairs	Operation of Indian Programs	Multi	Inter-Tribal Bison Cooperative	\$1,000,000	Dorgan, Johnson, Bingaman, Salazar	Herseth Sandlin, Stephanie; Udall, Tom
Bureau of Indian Affairs	Operation of Indian Programs	ND	United Tribes Technical College	\$4,000,000	Dorgan, Conrad	Pomeroy, Earl
Bureau of Indian Affairs	Operation of Indian Programs	NM	Navajo Technical College	\$2,000,000	Bingaman	
Bureau of Indian Affairs	Operation of Indian Programs	NV	Western Shoshone Claims Distribution Act	\$263,000	Reid	
Bureau of Indian Affairs	Operation of Indian Programs	WA	Lake Roosevelt security program	\$345,000	Murray, Cantwell	·
Bureau of Indian Affairs	Operation of Indian Programs	WA	Timber-Fish-Wildlife program	\$1,713,000	Murray, Cantwell	
Environmental Protection Agency	Science & Technology	CA	Southwest Consortium for Environ- mental Research and Policy	\$1,000,000	Feinstein, Bingaman, Boxer	Pastor, Ed
Environmental Protection Agency	Science & Technology	Nat	Water Environment Research Foundation	\$2,000,000	Mikulski, Kohl, Durbin, Lauten- berg, Brown, Cardin, Clinton, Kennedy, Kerry, Salazar, Schumer, Collins, Smith, Snowe	Moran, James P.

7	

Environmental Protection Agency	Science & Technology	Nat	Consortium for Plant Biotechnology	\$750,000	Inouye, Johnson, Ben Nelson, Bond, McConnell, Levin, Stabenow, Brown, Klobuchar, Lugar, Chambliss, Bunning	Price, David E.; Miller, Brad; Rogers (MI), Mike; Conyers, Jr., John; Rogers, Harold; Towns, Edolphus; Lewis, John; Stupak, Bart
Environmental Protection Agency	Science & Technology	Nat	American Water Works Research Foun- dation (Water Research Foundation)	\$1,700,000	Reed, Bennett, Allard, Reid, Salazar, Whitehouse, Ensign, Hatch	Berkley, Shelley; Woolsey, Lynn C.; Jackson-Lee, Sheila; Mur- phy, Christopher S.; Heller, Dean
Environmental Protection Agency	Environmental-Programs and Management	CA	San Francisco Bay Restoration Grants	\$5,000,000	Feinstein	
Environmental Protection Agency	Environmental Programs and Management	Nat	Small Public Water Systems Technology Assistance Program	\$2,000,000	Specter, McConnell, Baucus, Tester, Wicker, Murkowski	
Environmental Protection Agency	Environmental Programs and Management	Nat	Water Systems Council WellCare	\$700,000	Harkin, Durbin, Reed, Baucus, Cardin, Casey, Lincoln, Pryor, Schumer, Tester, Whitehouse, Wyden, Dole, Crapo, Grassley, Lugar, Smith, Thune, Voinovich	Miller, Brad; Langevin, James R.; Murphy, Christopher S.; Walsh, James T.; Loebsack, David; Allen, Thomas H.; Boswell, Leonard L.; Arcuri, Michael A.; Souder, Mark E.
Environmental Protection Agency	Environmental Programs and Manage- ment	Nat	National Biosolids Partnership Program	\$750,000	Kohl, Murray, Allard, Salazar, Collins, Snowe	Allen, Thomas H.; Larsen, Rick; Moran, James P.

Agency	Account	State	Project Project	Amount	Reque	ster(s)
Agency	Account	State	rioject	Amuunt	Senate	House
Environmental Protection Agency	Environmental Programs and Management	Nat	National Rural Water Association	\$11,500,000	Leahy, Harkin, Murray, Dorgan, Durbin, Johnson, Landrieu, Reed, Ben Nelson, Specter, Bond, Shelby, Craig, Brownback, Biden, Bingaman, Brown, Cantwell, Clinton, Conrad, Dodd, Kennedy, Kerry, Levin, Lincoln, Menendez, Pryor, Salazar, Sanders, Schumer, Stabenow, Tester, Webb, Wyden, Barrasso, Bunning, Chambliss, Coleman, Collins, Corryn, Dole, Ensign, Enzi, Grassley, Hagel, Hatch, Inhofe, Lugar, Murkowski, Roberts, Smith, Snowe, Sununu, Thune, Voinovich, Wicker	Etheridge, Bob; Aderholt, Robert B.; LoBiondo, Frank A.; Mur- phy, Christopher S.; McHugh, John M.; Arcuri, Michael A.; Cleaver, Emanuel
Environmental Protection Agency	Environmental Programs and Manage- ment	Nat 	Water Information Sharing and Analysis Center / Association of Metropolitan Water Agencies	\$2,000,000	Reed, Bennett, Akaka, Binga- man, Boxer, Kennedy, Kerry, Lieberman, Stabenow, Cole- man, Snowe	Richardson, Laura; Calvert, Ken
Environmental Protection Agency	Environmental Programs and Manage- ment	Nat	Rural Community Assistance Partner- ship	\$2,500,000	Leahy, Harkin, Mikulski, Landrieu, Bingaman, Brown, Conrad, Lincoln, Pryor, Rockefeller, Tester, Wyden, Coleman, Crapo, Grassley, Smith, Voinovich	Rogers, Harold; Walsh, James T.; Duncan, Jr., John J.
Environmental Protection Agency	STAG—Other	CA	Hunter's Point Naval Shipyard remedi- ation	\$8,000,000	Feinstein	

L	_
	-
	~ 1

Environmental Protection Agency	STAG—Other	CA	California Emission Reduction Grants	\$15,000,000	Feinstein, Boxer	
Environmental Protection Agency	STAG—Other	TX	El Paso/Brownsville Water and Waste- water Infrastructure	\$2,500,000	Cornyn, Hutchison	Reyes, Silvestre; Ortiz, Solomon P.
Environmental Protection Agency	STAG Water and Wastewater Infrastruc- ture Project	AK	City of Craig for water and wastewater improvements project	\$250,000	Murkowski	
Environmental Protection Agency	STAG Water and Wastewater Infrastruc- ture Project	AK	City of Haines for water and waste- water infrastructure project	\$350,000	Murkowski	
Environmental Protection Agency	STAG Water and Wastewater Infrastruc- ture Project	AK	City of Ketchikan for water facilities construction project	\$300,000	Murkowski	
Environmental Protection Agency	STAG Water and Wastewater Infrastruc- ture Project	AK	City of North Pole for wastewater system improvements project	\$1,000,000	Murkowski	
Environmental Protection Agency	STAG Water and Wastewater Infrastruc- ture Project	AL	Butler County for water treatment fa- cility upgrades project	\$300,000	Shelby	Everett, Terry
Environmental Protection Agency	STAG Water and Wastewater Infrastruc- ture Project	AL	City of Alexander City for water trans- mission main extension project	\$550,000	Shelby	Rogers (AL), Mike
Environmental Protection Agency	STAG Water and Wastewater Infrastruc- ture Project	AL	City of Athens for water transmission main extension project	\$1,000,000	Shelby	Cramer, Jr., Robert E. (Bud)
Environmental Protection Agency	STAG Water and Wastewater Infrastruc- ture Project	AL	City of Attalla, N orth Attalla Sewer Project	\$500,000		Aderholt, Robert B.
Environmental Protection Agency	STAG Water and Wastewater Infrastruc- ture Project	AL	City of Jackson, US HWY 43 Main	\$500,000		Bonner, Jo
Environmental Protection Agency	STAG Water and Wastewater Infrastruc- ture Project	AL	City of Opelika for water transmission main extension project	\$450,000	Shelby	Rogers (AL), Mike
Environmental Protection Agency	STAG Water and Wastewater Infrastruc- ture Project	AL	St. Clair County Commission, St. Clair County Water System Improvements	\$224,000		Bachus, Spencer

Agency	Account	State	Project	Amount	Requester(s)	
Agency	Account	State	riuject		Senate	House
Environmental Protection Agency	STAG Water and Wastewater Infrastruc- ture Project	AL	Town of McIntosh for sewer upgrades and expansion project	\$300,000	Sessions	
Environmental Protection Agency	STAG Water and Wastewater Infrastruc- ture Project	AR	City of Fayetteville wastewater system improvements	\$300,000	Lincoln, Pryor	Boozman, John
Environmental Protection Agency	STAG Water and Wastewater Infrastruc- ture Project	AR	City of Heber Springs, West End Sewer Project	\$335,000		Berry, Marion
Environmental Protection Agency	STAG Water and Wastewater Infrastruc- ture Project	AR	City of Warren, Water and Sewer Extension along Northeast Bypass	\$330,000	Lincoln, Pryor	Ross, Mike
Environmental Protection Agency	STAG Water and Wastewater Infrastruc- ture Project	AR	Ozark Mountain Regional Public Water Authority, in Marshall for drinking water system improvements	\$300,000	Lincoln, Pryor	
Environmental Protection Agency	STAG Water and Wastewater Infrastruc- ture Project	AZ	Buckskin Sanitary District, Wastewater Facilities Improvements	\$500,000		Grijalva, Raúl M.
Environmental Protection Agency	STAG Water and Wastewater Infrastruc- ture Project	AZ	City of Surprise, Water Treatment Improvements	\$500,000	Kyl	Pastor, Ed
Environmental Protection Agency	STAG Water and Wastewater Infrastruc- ture Project	AZ	Pascua Yaqui Tribe, Master Drainage Plan	\$700,000		Pastor, Ed
Environmental Protection Agency	STAG Water and Wastewater Infrastruc- ture Project	CA	Big Bear Lake Department of Water and Power, Water System Infrastruc- ture Improvements	\$500,000		Lewis, Jerry
Environmental Protection Agency	STAG Water and Wastewater Infrastruc- ture Project	CA	Borrego Water District, Borrego Springs Pipeline Feasibility Study	\$275,000		Hunter, Duncan

	_	
1	0	

Environmental Protection Agency	STAG Water and Wastewater Infrastructure Project	CA	Cith of Alhambra, Main Line Sewer Re- placement	\$240,000		Schiff, Adam B.
Environmental Protection Agency	STAG Water and Wastewater Infrastruc- ture Project	CA	City of Arcadia, Arcadia and Sierra Madre Joint Water Infrastructure Im- provement	\$500,000		Dreier, David
Environmental Protection Agency	STAG Water and Wastewater Infrastruc- ture Project	CA	City of Barstow, Sewer Master Plan Implementation Phase II	\$500,000		McKeon, Howard P. Buck
Environmental Protection Agency	STAG Water and Wastewater Infrastruc- ture Project	CA	City of Compton, Water Resources Project	\$500,000		Richardson, Laura
Environmental Protection Agency	STAG Water and Wastewater Infrastruc- ture Project	CA	City of East Palo Alto for the East Palo Alto water supply improvement project	\$1,100,000	Feinstein	Eshoo, Anna G.
Environmental Protection Agency	STAG Water and Wastewater Infrastruc- ture Project	CA	City of El Monte, Garvey Storm Drain Reconstruction Project	\$500,000		Solis, Hilda L.
Environmental Protection Agency	STAG Water and Wastewater Infrastruc- ture Project	CA	City of Eureka for the Martin Slough interceptor project	\$900,000	Feinstein, Boxer	Thompson, Mike
Environmental Protection Agency	STAG Water and Wastewater Infrastruc- ture Project	CA	City of Galt, Wastewater Treatment Plant Upgrade	\$275,000		Lungren, Daniel E.
Environmental Protection Agency	STAG Water and Wastewater Infrastruc- ture Project	CA	City of Garden Grove, Yockey/Newland Storm Drain (Phase 1)	\$500,000		Sanchez, Loretta
Environmental Protection Agency	STAG Water and Wastewater Infrastruc- ture Project	CA	City of Hemet, Hemet/San Jacinto Basin Groundwater Management Plan	\$275,000		Bono Mack, Mary
Environmental Protection Agency	STAG Water and Wastewater Infrastruc- ture Project	CA	City of Lawndale, Firmona Avenue Storm Drain Construction	\$350,000		Waters, Maxine
Environmental Protection Agency	STAG Water and Wastewater Infrastruc- ture Project	CA	City of Maywood, Maywood Neighbor- hood Sewer Improvement Project	\$400,000		Roybal-Allard, Lucille

A	Account	State	l	•	Requester(s)		
Agency	Account	State	Project	Amount	Senate	House	
Environmental Protection Agency	STAG Water and Wastewater Infrastruc- ture Project	CA	City of Norco, Norco Water Treatment Plant Improvements	\$500,000		Calvert, Ken	
Environmental Protection Agency	STAG Water and Wastewater Infrastruc- ture Project	CA	City of Pomona, Pomona Groundwater Cleanup in Chino Basin Wells	\$400,000		Napolitano, Grace F.	
Environmental Protection Agency	STAG Water and Wastewater Infrastruc- ture Project	CA	City of Sacramento, Combined Sewer System Improvement	\$500,000	Boxer	Matsui, Doris O.	
Environmental Protection Agency	STAG Water and Wastewater Infrastruc- ture Project	CA	City of San Diego for the La Jolla Eco- logical Reserve storm drain overflow control project	\$900,000	Feinstein, Boxer	Davis, Susan A.	
Environmental Protection Agency	STAG Water and Wastewater Infrastruc- ture Project	CA	City of San Joaquin, Wastewater Treat- ment Facility	\$500,000	Boxer	Costa, Jim	
Environmental Protection Agency	STAG Water and Wastewater Infrastruc- ture Project	CA	City of San Jose, Japantown Sewer In- frastructure	\$500,000		Honda, Michael M.	
Environmental Protection Agency	STAG Water and Wastewater Infrastructure Project	CA	City of Vallejo, Mare Island Sanitary Sewer and Storm Drain	\$500,000		Miller, George	
Environmental Protection Agency	STAG Water and Wastewater Infrastruc- ture Project	CA	Joshua Basin Water District, Joshua Basin Water District Recharge Sys- tem	\$300,000		Lewis, Jerry	
Environmental Protection Agency	STAG Water and Wastewater Infrastruc- ture Project	CA	Los Angeles County Department of Public Works for the Antelope Valley recycled water improvement project	\$900,000	Feinstein, Boxer	McKeon, Howard P. Buck	
Environmental Protection Agency	STAG Water and Wastewater Infrastruc- ture Project	CA	Orange County Sanitation District, OCSD Secondary Treatment Up- grades	\$300,000	Boxer	Calvert, Ken; Sanchez, Loretta; Miller, Gary G.	

D	•
_	4
_	_

Environmental Protection Agency	STAG Water and Wastewater Infrastruc- ture Project	CA	San Bernardino Municipal Water Dis- trict for the Inland Empire alter- native water supply project	\$500,000	Feinstein	
Environmental Protection Agency	STAG Water and Wastewater Infrastruc- ture Project	CA	San Francisco Public Utilities Commis- sion, Civic Center Sustainable Dis- trict Water Related Projects	\$1,000,000		Pelosi, Nancy
Environmental Protection Agency	STAG Water and Wastewater Infrastruc- ture Project	CA	Smith River Rancheria for wastewater infrastructure	\$900,000	Feinstein, Boxer	Thompson, Mike
Environmental Protection Agency	STAG Water and Wastewater Infrastruc- ture Project	CA	Ventura County Public Works Agency for the El Rio Forebay project	\$900,000	Feinstein, Boxer	Capps, Lois
Environmental Protection Agency	STAG Water and Wastewater Infrastruc- ture Project	CO	City of Alamosa for drinking water system improvements	\$300,000	Salazar	
Environmental Protection Agency	STAG Water and Wastewater Infrastruc- ture Project	CO	City of Pueblo, Wastewater Infrastructure	\$500,000	Allard, Salazar	Salazar, John T.
Environmental Protection Agency	STAG Water and Wastewater Infrastruc- ture Project	co	Eagle County in Red Cliff water quality protection project	\$800,000	Allard, Salazar	
Environmental Protection Agency	STAG Water and Wastewater Infrastruc- ture Project	CO	Powderhorn Metropolitan District in Mesa County for wastewater im- provements project	\$850,000	Allard	
Environmental Protection Agency	STAG Water and Wastewater Infrastruc- ture Project	CT	City of Bristol, East Bristol Sanitary Sewer Overflow Reduction Project	\$500,000	Dodd, Lieberman	Larson, John B.
Environmental Protection Agency	STAG Water and Wastewater Infrastructure Project	СТ	City of Stamford, Harbor Point Water and Wastewater Infrastructure Im- provement Initiative	\$500,000	Dodd, Lieberman	Shays, Christopher
Environmental Protection Agency	STAG Water and Wastewater Infrastruc- ture Project	СТ	Norwich Public Utilities for the Norwich wastewater facility improvements	\$300,000	Dodd, Lieberman	

A	A	State			Requester(s)		
Agency	Account	state	. Project	Amount	Senate	House	
Environmental Protection Agency	STAG Water and Wastewater Infrastruc- ture Project	СТ	Town of North Haven, Wharton Brook Industrial Park and Todd Drive Area Sewer Project	\$500,000		DeLauro, Rosa L.	
Environmental Protection Agency	STAG Water and Wastewater Infrastruc- ture Project	DE	City of Wilmington wastewater treat- ment plant headworks upgrade	\$300,000	Biden, Carper	Castle, Michael N.	
Environmental Protection Agency	STAG Water and Wastewater Infrastruc- ture Project	DE	New Castle County for Old Shelipot In- terceptor improvements	\$698,000	Biden, Carper	Castle, Michael N.	
Environmental Protection Agency	STAG Water and Wastewater Infrastruc- ture Project	FL	Brevard County, South Mainland Re- gional Water Treatment Plant Project	\$500,000		Weldon, Dave	
Environmental Protection Agency	STAG Water and Wastewater Infrastruc- ture Project	FL	City of Coral Gables, Wastewater Infra- structure Improvements	\$500,000	Bill Nelson	Ros-Lehtinen, Ileana	
Environmental Protection Agency	STAG Water and Wastewater Infrastruc- ture Project	FL.	City of Crescent City, Potable Water System Improvement Project	\$500,000		Mica, John L.	
Environmental Protection Agency	STAG Water and Wastewater Infrastruc- ture Project	FL	City of Gainesville for Depot Avenue stormwater and sewer improvements	\$300,000	Bill Nelson		
Environmental Protection Agency	STAG Water and Wastewater Infrastruc- ture Project	FL	City of Jacksonville Beach, Wastewater Treatment Plant Upgrade	\$500,000	Bill Nelson	Crenshaw, Ander	
Environmental Protection Agency	STAG Water and Wastewater Infrastruc- ture Project	FL	City of Oakland Park, Garden Acres Sanitary Sewers (Part B)	\$500,000		Wasserman Schultz, Debbie	
Environmental Protection Agency	STAG Water and Wastewater Infrastruc- ture Project	FL	City of Opa Locka, Wastewater Infra- structure Improvements	\$500,000		Meek, Kendrick B.	
Environmental Protection Agency	STAG Water and Wastewater Infrastruc- ture Project	FL	City of Orlando for stormwater im- provements project	\$300,000	Martinez		

i	
വ	

Environmental Protection Agency	STAG Water and Wastewater Infrastruc- ture Project	FL	City of Treasure Island, Wastewater and Sewer System Upgrade	\$500,000		Young, C. W. Bill
Environmental Protection Agency	STAG Water and Wastewater Infrastruc- ture Project	FL	Lee County, Wastewater Infrastructure	\$275,000		Mack, Connie
Environmental Protection Agency	STAG Water and Wastewater Infrastruc- ture Project	FL	Palm Beach County, Lake Region Water Treatment Plant	\$500,000	,	Hastings, Alcee L.
Environmental Protection Agency	STAG Water and Wastewater Infrastruc- ture Project	FL	Sarasota County, Phillippi Creek Septic System Replacement Program	\$500,000	Bill Nelson, Martinez	Buchanan, Vern
Environmental Protection Agency	STAG Water and Wastewater Infrastruc- ture Project	FL	Southwest Florida Water Management District, Upper Peace River Restora- tion of the West-Central Florida Water Restoration Action Plan	\$500,000		Putnam, Adam H.
Environmental Protection Agency	STAG Water and Wastewater Infrastruc- ture Project	FL	St. Johns River Water Management Dis- trict, Volusia County Integrated Water Resources	\$500,000		Feeney, Tom; Mica, John L.
Environmental Protection Agency	STAG Water and Wastewater Infrastruc- ture Project	FL	Taylor County Water and Sewer District, Phase II of Taylor County Water and Sewer Upgrades	\$300,000		Boyd, Allen
Environmental Protection Agency	STAG Water and Wastewater Infrastruc- ture Project	FL	Town of Havana, Havana Water Main Loop	\$200,000		Boyd, Allen
Environmental Protection Agency	STAG Water and Wastewater Infrastruc- ture Project	GA	Chattahoochee County, Water and Wastewater Infrastructure Improve- ments	\$250,000		Bishop, Jr., Sanford D.
Environmental Protection Agency	STAG Water and Wastewater Infrastruc- ture Project	GA	City of Atlanta for sewer system reha- bilitation project	\$300,000	Chambliss, Isakson	Lewis, John; Bishop, Jr., Sanford D.; Gingrey, Phil; Scott, David; Johnson, Jr., Henry C. Hank
Environmental Protection Agency	STAG Water and Wastewater Infrastruc- ture Project	GA	City of Crawfordville, Taliaferro County Sewer Infrastructure	\$350,000		Barrow, John

		State	h	Amount	Requester(s)		
Agency	Account	State	Project		Senate	House	
Environmental Protection Agency	STAG Water and Wastewater Infrastruc- ture Project	GA	City of East Point, Flood Control and Environmental Infrastructure Project	\$500,000	Chambliss, Isakson	Lewis, John	
Environmental Protection Agency	STAG Water and Wastewater Infrastruc- ture Project	н	County of Kauai Department of Public Works for Wailua wastewater treat- ment plant upgrades	\$1,000,000	Inouye	Hirono, Mazie K.	
Environmental Protection Agency	STAG Water and Wastewater Infrastruc- ture Project	IA	City of Clinton for regional wastewater treatment improvements project	\$300,000	Harkin, Grassley	Braley, Bruce L.	
Environmental Protection Agency	STAG Water and Wastewater Infrastruc- ture Project	IA	City of Fort Madison for drinking water system improvements	\$350,000	Harkin, Grassley	Loebsack, David	
Environmental Protection Agency	STAG Water and Wastewater Infrastruc- ture Project	IA	City of Ottumwa for sewer system im- provements	\$400,000	Harkin, Grassley	Loebsack, David	
Environmental Protection Agency	STAG Water and Wastewater Infrastruc- ture Project	IA	City of Spencer for combined sewer separation upgrades	\$150,000	Harkin, Grassley	King, Steve	
Environmental Protection Agency	STAG Water and Wastewater Infrastruc- ture Project	IA	Mason City, lowa Self Chlorination Sys- tem	\$220,000	Harkin, Grassley	Latham, Tom	
Environmental Protection Agency	STAG Water and Wastewater Infrastruc- ture Project	ID	City of Buhl for drinking water and ar- senic removal project	\$300,000	Craig, Crapo		
Environmental Protection Agency	STAG Water and Wastewater Infrastruc- ture Project	ID	City of Filer for wastewater system im- provements project	\$662,000	Craig		
Environmental Protection Agency	STAG Water and Wastewater Infrastruc- ture Project	ID	City of Greenleaf for wastewater system improvements project	\$600,000	Craig, Crapo		
Environmental Protection Agency	STAG Water and Wastewater Infrastruc- ture Project	ID	City of Lava Hot Springs, Wastewater Improvement Project	\$250,000	Crapo	Simpson, Michael K.	

Environmental Protection Agency	STAG Water and Wastewater Infrastruc- ture Project	ID	City of Lewiston for wastewater system improvements project	\$338,000	Craig, Crapo	
Environmental Protection Agency	STAG Water and Wastewater Infrastruc- ture Project	IL	City of Chicago Heights, Water and Sewer Improvements	\$280,000		Jackson, Jr., Jesse L.
Environmental Protection Agency	STAG Water and Wastewater Infrastruc- ture Project	IL	City of Lexington for wastewater treat- ment system improvements	\$300,000	Durbin	Johnson, Timothy V.
Environmental Protection Agency	STAG Water and Wastewater Infrastruc- ture Project	IL .	County of Peoria, Regional Storm Water Plan Implementation	\$500,000		LaHood, Ray
Environmental Protection Agency	STAG Water and Wastewater Infrastruc- ture Project	IL	Long Creek Township for water storage improvements	\$300,000	Durbin	
Environmental Protection Agency	STAG Water and Wastewater Infrastructure Project	IL.	RE Rural Water System, RE Water Ex- pansion, Richland County	\$350,000		Shimkus, John
Environmental Protection Agency	STAG Water and Wastewater Infrastruc- ture Project	IL	Village of Bartlett, Public Well Project	\$500,000		Roskam, Peter J.
Environmental Protection Agency	STAG Water and Wastewater Infrastruc- ture Project	IL	Village of Crestwood for water storage improvements	\$300,000	Durbin	
Environmental Protection Agency	STAG Water and Wastewater Infrastruc- ture Project	IL	Village of Mt. Morris, Wastewater Treatment Plant	\$500,000		Manzullo, Donald A.
Environmental Protection Agency	STAG Water and Wastewater Infrastruc- ture Project	IL	Village of South Holland, Water and Sewer Improvements	\$220,000		Jackson, Jr., Jesse L.
Environmental Protection Agency	STAG Water and Wastewater Infrastruc- ture Project	IN	City of Anderson for a combined sewer outfall elimination project	\$300,000	Lugar, Bayh	
Environmental Protection Agency	STAG Water and Wastewater Infrastruc- ture Project	IN	City of North Vernon, Water Infrastruc- ture Improvements	\$500,000	Lugar	Hill, Baron P.
Environmental Protection Agency	STAG Water and Wastewater Infrastruc- ture Project	IN	City of Rensselaer, Water and Waste- water Infrastructure Improvements	\$500,000		Visclosky, Peter J.

A	Account	State	l		Requester(s)		
Agency	Account	State	Project	Amount	Senate	House	
Environmental Protection Agency	STAG Water and Wastewater Infrastruc- ture Project	IN	Newton County Board of Commis- sioners, Newton County Water and Wastewater Infrastructure Improve- ments	\$750,000		Visclosky, Peter J.	
Environmental Protection Agency	STAG Water and Wastewater Infrastruc- ture Project	IN	Town of Fishers for wastewater infra- structure expansion project	\$300,000	Lugar		
Environmental Protection Agency	STAG Water and Wastewater Infrastruc- ture Project	IN	Warrick County Board of Commis- sioners, Stonehaven Sewer Project	\$500,000		Ellsworth, Brad	
Environmental Protection Agency	STAG Water and Wastewater Infrastruc- ture Project	KS	City of Augusta for water supply infra- structure project	\$185,000	Brownback		
Environmental Protection Agency	STAG Water and Wastewater Infrastruc- ture Project	KS	City of Derby, Water and Wastewater System Improvements	\$1,000,000		Tiahrt, Todd	
Environmental Protection Agency	STAG Water and Wastewater Infrastruc- ture Project	KS	City of Great Bend for sewer rehabilita- tion project	\$300,000	Roberts		
Environmental Protection Agency	STAG Water and Wastewater Infrastruc- ture Project	KS	City of Lindsborg for wastewater treat- ment plant upgrades project	\$500,000	Brownback, Roberts	Moran, Jerry	
Environmental Protection Agency	STAG Water and Wastewater Infrastruc- ture Project	KS	City of Manhattan for sewer mainline extension project	\$185,000	Brownback		
Environmental Protection Agency	STAG Water and Wastewater Infrastruc- ture Project	KS	City of Salina, Kansas Sewer and Water Line Extension Project	\$250,000	Brownback	Moran, Jerry	
Environmental Protection Agency	STAG Water and Wastewater Infrastruc- ture Project	KS	City of Topeka for water and sewer in- frastructure upgrades project	\$500,000	Brownback	Boyda, Nancy E.	

Environmental Protection Agency	STAG Water and Wastewater Infrastruc- ture Project	KS	Riley County Board of Commissioners, Konza Sewer Main Extension	\$290,000		Boyda, Nancy E.
Environmental Protection Agency	STAG Water and Wastewater Infrastruc- ture Project	KS	Unitied Government of Kansas City, Drinking Water Infrastructure Re- placement	\$500,000	Brownback, Roberts	Moore, Dennis
Environmental Protection Agency	STAG Water and Wastewater Infrastruc- ture Project	KY .	Breathitt County Water District, Breathitt County Waterline Expansion Project	\$500,000	· · ·	Rogers, Harold
Environmental Protection Agency	STAG Water and Wastewater Infrastruc- ture Project	КҮ	Caveland Environmental Authority for water storage tank construction project	\$1,200,000	McConnell	
Environmental Protection Agency	STAG Water and Wastewater Infrastruc- ture Project	КҮ	City of Harrodsburg, Wastewater Treat- ment Plant Technology Replacement	\$1,300,000		Chandler, Ben
Environmental Protection Agency	STAG Water and Wastewater Infrastruc- ture Project	кү	City of Vanceburg for combined sewer renovations project	\$300,000	Bunning	
Environmental Protection Agency	STAG Water and Wastewater Infrastruc- ture Project	КҮ	City of Warsaw, Wastewater Improve- ment Project	\$500,000		Davis, Geoff
Environmental Protection Agency	STAG Water and Wastewater Infrastruc- ture Project	KY	Estill County for wastewater treatment plant extension project	\$1,350,000	McConnell	
Environmental Protection Agency	STAG Water and Wastewater Infrastruc- ture Project	LA	City of East Baton Rouge for sewer system improvements	\$300,000	Landrieu, Vitter	Alexander, Rodney
Environmental Protection Agency	STAG Water and Wastewater Infrastruc- ture Project	LA	City of Houma for construction of water distribution system	\$300,000	Vitter	
Environmental Protection Agency	STAG Water and Wastewater Infrastructure Project	LA	City of Leesville for a sewer system ex- pansion project	\$400,000	Landrieu, Vitter	McCrery, Jim
Environmental Protection Agency	STAG Water and Wastewater Infrastruc- ture Project	LA	City of Monroe, Monroe Wastewater Treatment System	\$500,000	Landrieu, Vitter	Alexander, Rodney

22

Agency	Account	State	Project	Amount	Requester(s)		
Agency	Account	State	riuject	Aniount	Senate	House	
Environmental Protection Agency	STAG Water and Wastewater Infrastruc- ture Project	LΑ	Town of Golden Meadow for storm water system improvements	\$400,000	Landrieu, Vitter	Melancon, Charlie	
Environmental Protection Agency	STAG Water and Wastewater Infrastruc- ture Project	MA	Cities of Fall River and New Bedford and the Town of Acushnet, Bristol County CSO and Sewer Infrastruc- ture	\$750,000	Kennedy, Kerry	Frank, Barney; Olver, John, McGovern, James P.	
Environmental Protection Agency	STAG Water and Wastewater Infrastruc- ture Project	MA	City of Brockton for wastewater system improvements	\$300,000	Kennedy, Kerry		
Environmental Protection Agency	STAG Water and Wastewater Infrastruc- ture Project	MA	City of Malden Redevelopment Author- ity, Lead Water Pipe Replacement Program	\$500,000		Markey, Edward J.; Olver, John W.	
Environmental Protection Agency	STAG Water and Wastewater Infrastruc- ture Project	MA	City of Marlborough, Westerly Waste- water Treatment Facility Upgrades	\$500,000	Kennedy, Kerry	McGovern, James P.; Olver, John W.	
Environmental Protection Agency	STAG Water and Wastewater Infrastruc- ture Project	MA	Pioneer Valley Planning Commission, Connecticut River Combined Sewer Overflow Projects	\$1,000,000	Kennedy, Kerry	Olver, John W.; Neal, Richard E.	
Environmental Protection Agency	STAG Water and Wastewater Infrastruc- ture Project	MA	Town of Montague, Combined Sewer Overflow Reduction and Water Pollu- tion Control Facility Improvements Project	\$1,000,000		Olver, John W.	
Environmental Protection Agency	STAG Water and Wastewater Infrastruc- ture Project	MD	Allegany County Commission for George's Creek wastewater treat- ment plant improvements	\$300,000	Mikulski, Cardin		
Environmental Protection Agency	STAG Water and Wastewater Infrastruc- ture Project	MD	Charles County, Closed Loop Effluent Reuse System	\$750,000		Hoyer, Steny H.	

Ξ
7

Environmental Protection Agency	STAG Water and Wastewater Infrastruc- ture Project	MD	City of Cumberland Department of Public Works for wastewater system improvements	\$300,000	Mikulski; Cardin	
Environmental Protection Agency	STAG Water and Wastewater Infrastruc- ture Project	MD	City of Frostburg, MD Department of Public Works for combined sewer overflow improvements	\$300,000	Mikulski, Cardin	
Environmental Protection Agency	STAG Water and Wastewater Infrastruc- ture Project	MD	City of Hagerstown for drinking water system improvements	\$300,000	Mikulski, Cardin	Bartlett, Roscoe G.
Environmental Protection Agency	STAG Water and Wastewater Infrastruc- ture Project	MD	City of Rockville, Sanitary Sewer Reha- bilitation Project	\$500,000	Cardin	Van Hollen, Chris
Environmental Protection Agency	STAG Water and Wastewater Infrastruc- ture Project	MD	Harford County, Wastewater Reuse Pipeline at Aberdeen Proving Ground	\$500,000		Ruppersberger, C. A. Dutch
Environmental Protection Agency	STAG Water and Wastewater Infrastruc- ture Project	MD	Washington, D.C. Water and Sewer Au- thority for nutrient removal upgrades at the Blue Plains facility	\$300,000	Cardin	
Environmental Protection Agency	STAG Water and Wastewater Infrastruc- ture Project	ME	City of Ellsworth for construction of a wastewater treatment plant	\$375,000	Snowe, Collins	
Environmental Protection Agency	STAG Water and Wastewater Infrastruc- ture Project	ME	Monson Utility District for existing wells and distribution mains improvements project	\$425,000	Snowe, Collins	
Environmental Protection Agency	STAG Water and Wastewater Infrastruc- ture Project	ME	Town of Bingham, South End Sewer and Pump Station Infrastructure Im- provements	\$500,000		Michaud, Michael H.
Environmental Protection Agency	STAG Water and Wastewater Infrastruc- ture Project	MI	City of Detroit, DEGC, East Riverfront Wastewater Infrastructure Improve- ments	\$500,000	Levin, Stabenow	Kilpatrick, Carolyn C.
Environmental Protection Agency	STAG Water and Wastewater Infrastruc- ture Project	MI	City of Grand Rapids, East Side CSO Separation Improvements	\$500,000	Levin, Stabenow	Ehlers, Vernon J.

		State	Desires	A	Requester(s)		
Agency	Account	State	Project	Amount	Senate	House	
Environmental Protection Agency	STAG Water and Wastewater Infrastruc- ture Project	MI	City of Mason, Water Treatment Plant	\$500,000	Levin, Stabenow	Rogers (MI), Mike	
Environmental Protection Agency	STAG Water and Wastewater Infrastruc- ture Project	MI	City of Port Huron for a combined sewer overflow control project	\$300,000	Levin, Stabenow		
Environmental Protection Agency	STAG Water and Wastewater Infrastruc- ture Project	MI	Office of the Oakland County Drain Commissioner, Evergreen-Farmington Sanitary Sewer Improvements	\$500,000	Levin, Stabenow	Knollenberg, Joe	
Environmental Protection Agency	STAG Water and Wastewater Infrastruc- ture Project	Mi	Wayne County, Rouge River National Wet Weather Demonstration Project	\$500,000	Levin, Stabenow	Dingell, John D.; Knollenberg, Joe	
Environmental Protection Agency	STAG Water and Wastewater Infrastruc- ture Project	MN	City of Minneapolis for combined sewer overflow improvements	\$300,000	Coleman, Klobuchar	Ellison, Keith	
Environmental Protection Agency	STAG Water and Wastewater Infrastruc- ture Project	MN	City of Willmar for wastewater treat- ment plant relocation project	\$300,000	Coleman, Klobuchar		
Environmental Protection Agency	STAG Water and Wastewater Infrastruc- ture Project	MN	Grand Rapids Public Utilities Commis- sion, Grand Rapids Wastewater Treatment Plant	\$750,000	Coleman, Klobuchar	Oberstar, James L.	
Environmental Protection Agency	STAG Water and Wastewater Infrastruc- ture Project	МО	City of East Prairie, Stormwater and Sewer Infrastructure	\$200,000		Emerson, Jo Ann	
Environmental Protection Agency	STAG Water and Wastewater Infrastruc- ture Project	MO	City of Gravois Mills for wastewater in- frastructure project	\$1,000,000	Bond		
Environmental Protection Agency	STAG Water and Wastewater Infrastruc- ture Project	МО	City of Hartville, Water and Wastewater Treatment Repairs	\$138,000		Emerson, Jo Ann	

Environmental Protection Agency	STAG Water and Wastewater Infrastruc- ture Project	MO	City of Plattsburg, Water Transmission Line Construction	\$375,000		Graves, Sam
Environmental Protection Agency	STAG Water and Wastewater Infrastruc- ture Project	MO	City of Warrensburg for drinking water and wastewater infrastructure project	\$1,300,000	Bond	
Environmental Protection Agency	STAG Water and Wastewater Infrastruc- ture Project	МО	McDonald County, Wastewater Infra- structure Expansion	\$500,000		Blunt, Roy
Environmental Protection Agency	STAG Water and Wastewater Infrastructure Project	MS	City of Batesville for drinking water and wastewater infrastructure project	\$550,000	Cochran	
Environmental Protection Agency	STAG Water and Wastewater Infrastruc- ture Project	MS	City of Brookhaven for sewer improve- ments project	\$260,000	Cochran, Wicker	
Environmental Protection Agency	STAG Water and Wastewater Infrastruc- ture Project	MS	City of Farmington for wastewater in- frastructure project	\$260,000	Cochran	
Environmental Protection Agency	STAG Water and Wastewater Infrastruc- ture Project	MS	City of Greenville for drinking water and wastewater rehabilitation project	\$260,000	Cochran, Wicker	
Environmental Protection Agency	STAG Water and Wastewater Infrastruc- ture Project	MS	City of Pascagoula for water and wastewater system improvements project	\$300,000	Wicker	
Environmental Protection Agency	STAG Water and Wastewater Infrastruc- ture Project	MS	City of Pelahatchie for wastewater in- frastructure project	\$260,000	Cochran, Wicker	Pickering, Charles W. Chip
Environmental Protection Agency	STAG Water and Wastewater Infrastruc- ture Project	- MS	City of Ridgeland for water and waste- water system improvements project	\$200,000	Wicker	Pickering, Charles W. Chip
Environmental Protection Agency	STAG Water and Wastewater Infrastruc- ture Project	MS	Town of Seminary for the drinking water rehabilitation project	\$200,000	Cochran	Pickering, Charles W. Chip
Environmental Protection Agency	STAG Water and Wastewater Infrastruc- ture Project	MS	West Lowndes County for wastewater infrastructure project	\$260,000	Cochran, Wicker	

32

	Account	State	Project	Amount		Requester(s)
Agency	Account	State		Allount	Senate	House
Environmental Protection Agency	STAG Water and Wastewater Infrastruc- ture Project	MS	West Madison Utility District, Drinking Water Improvements	\$500,000		Thompson, Bennie G.
Environmental Protection Agency	STAG Water and Wastewater Infrastruc- ture Project	MT	City of Hamilton, Wastewater Treatment Plant Upgrades, Phase I	\$500,000	Baucus	Rehberg, Dennis R.
Environmental Protection Agency	STAG Water and Wastewater Infrastruc- ture Project	MT	City of Helena for water treatment plant reconstruction	\$300,000	Baucus, Tester	
Environmental Protection Agency	STAG Water and Wastewater Infrastruc- ture Project	MT	Crow Tribe in Crow Agency for a wastewater lagoon replacement	\$300,000	Baucus, Tester	
Environmental Protection Agency	STAG Water and Wastewater Infrastruc- ture Project	NC	Bladen County for regional surface water project	\$300,000	Burr, Dole	McIntyre, Mike
Environmental Protection Agency	STAG Water and Wastewater Infrastruc- ture Project	NC	City of Durham, Water and Wastewater Infrastructure Improvements	\$500,000		Price, David E.
Environmental Protection Agency	STAG Water and Wastewater Infrastruc- ture Project	NC	Montgomery County, Wadeville Tank Improvement Project	\$500,000		Hayes, Robin
Environmental Protection Agency	STAG Water and Wastewater Infrastruc- ture Project	NC	Town of Cary, Western Wake Regional Wastewater Management facility	\$500,000	Burr, Dole	Price, David E.
Environmental Protection Agency	STAG Water and Wastewater Infrastruc- ture Project	ND	BDW Water System Association water system upgrades for the commu- nities of Fortuna, Noonan and Co- lumbus	\$500,000	Dorgan, Conrad	Pomeroy, Earl
Environmental Protection Agency	STAG Water and Wastewater Infrastruc- ture Project	ND	City of Valley City for drinking water system improvements	\$400,000	Dorgan, Conrad	Pomeroy, Earl

Environmental Protection Agency	STAG Water and Wastewater Infrastruc- ture Project	ND	City of Washburn for water treatment plant improvements	\$500,000	Dorgan, Conrad	Pomeroy, Earl
Environmental Protection Agency	STAG Water and Wastewater Infrastruc- ture Project	NE	City of Lincoln wastewater treatment upgrades	\$550,000	Ben Neison	Fortenberry, Jeff
Environmental Protection Agency	STAG Water and Wastewater Infrastruc- ture Project	NE	City of Omaha combined sewer separa- tion project	\$650,000	Ben Nelson, Hagel	Terry, Lee
Environmental Protection Agency	STAG Water and Wastewater Infrastruc- ture Project	NH	City of Berlin for water systems im- provements project	\$400,000	Gregg, Sununu	
Environmental Protection Agency	STAG Water and Wastewater Infrastruc- ture Project	NH	City of Franklin for wastewater treat- ment facility improvements project	\$200,000	Gregg	Shea-Porter, Carol
Environmental Protection Agency	STAG Water and Wastewater Infrastruc- ture Project	NH	City of Goffstown for municipal sewer water project	\$200,000	Gregg	
Environmental Protection Agency	STAG Water and Wastewater Infrastruc- ture Project	NH	City of Manchester for combined sewer overflow improvements project	\$400,000	Gregg	
Environmental Protection Agency	STAG Water and Wastewater Infrastruc- ture Project	NH	City of Nashua for combined sewer overflow improvements project	\$400,000	Gregg	
Environmental Protection Agency	STAG Water and Wastewater Infrastruc- ture Project	NJ	Borough of Hopatcong, Elba Point Water Infrastructure	\$500,000	Lautenberg, Menendez	Frelinghuysen, Rodney P.
Environmental Protection Agency	STAG Water and Wastewater Infrastruc- ture Project	NJ	Borough of Jamesburg for wastewater system upgrades	\$150,000	Lautenberg, Menendez	
Environmental Protection Agency	STAG Water and Wastewater Infrastruc- ture Project	NJ	Borough of Merchantville for stormwater management system im- provements	\$300,000	Lautenberg, Menendez	
Environmental Protection Agency	STAG Water and Wastewater Infrastruc- ture Project	NJ	City of Engelwood, Sanitary Sewer Lat- eral Replacement Project	\$500,000		Rothman, Steven R.
Environmental Protection Agency	STAG Water and Wastewater Infrastruc- ture Project	NJ	City of Newark for a water system se- curity initiative	\$300,000	Lautenberg, Menendez	

		01-1-	D. ()		Requester(s)		
Agency	Cy Account	State	Project	Amount	Senate	House	
Environmental Protection Agency	STAG Water and Wastewater Infrastruc- ture Project	NJ	Cooper's Ferry Development Association for the Pyne Poynt Park Storm Water Management project in Camden	\$300,000	Lautenberg, Menendez		
Environmental Protection Agency	STAG Water and Wastewater Infrastruc- ture Project	NJ	Passaic Valley Sewerage Authority for wastewater system improvements	\$300,000	Lautenberg, Menendez	Pascrell, Jr., Bill; Sires, Albio	
Environmental Protection Agency	STAG Water and Wastewater Infrastruc- ture Project	NM	Bernalillo County for the Valley Utilities wastewater project	\$1,100,000	Domenici, Bingaman		
Environmental Protection Agency	STAG Water and Wastewater Infrastruc- ture Project	NM	City of Aztec for wastewater treatment plant improvements project	\$500,000	Domenici, Bingaman	Udàll, Tom	
Environmental Protection Agency	STAG Water and Wastewater Infrastruc- ture Project	NM	City of Bloomfield for water system im- provements	\$300,000	Bingaman	Udall, Tom	
Environmental Protection Agency	STAG Water and Wastewater Infrastruc- ture Project	NM	City of Espanola, Drinking Water Improvements	\$700,000	Bingaman	Udali, Tom	
Environmental Protection Agency	STAG Water and Wastewater Infrastruc- ture Project	NV	Boulder City, Third Water Intake	\$500,000	Reid	Porter, Jon C.	
Environmental Protection Agency	STAG Water and Wastewater Infrastruc- ture Project	NV	City of Goldfield for water treatment facility improvements	\$300,000	Reid		
Environmental Protection · Agency	STAG Water and Wastewater Infrastruc- ture Project	NV	City of Henderson for wastewater system improvements	\$400,000	Reid	Heller, Dean	
Environmental Protection Agency	STAG Water and Wastewater Infrastruc- ture Project	NV	City of Reno, Reno Sewer Improvements	\$500,000	Reid	Heller, Dean	

Environmental Protection Agency	STAG Water and Wastewater Infrastruc- ture Project	NY	Cayuga County Water and Sewer Au- thority, Fairhaven Wastewater Infra- structure Improvements	\$500,000		Walsh, James T.
Environmental Protection Agency	STAG Water and Wastewater Infrastruc- ture Project	NY	City of Middletown, Water and Waste- water Infrastructure Improvements	\$800,000		Hinchey, Maurice D.
Environmental Protection Agency	STAG Water and Wastewater Infrastruc- ture Project	NY	City of New York, Twin Lakes Restora- tion Project	\$500,000		Serrano, José
Environmental Protection Agency	STAG Water and Wastewater Infrastruc- ture Project	NY	City of Norwich, Replacement and Ren- ovation of the Norwich Wastewater Treatment Plant	\$500,000	Schumer	Arcuri, Michael A.
Environmental Protection Agency	STAG Water and Wastewater Infrastruc- ture Project	NY	City of Rochester, Durand Eastman Beach Water Quality Improvement Project	\$750,000	Schumer	Slaughter, Louise McIntosh; Walsh, James T.
Environmental Protection Agency	STAG Water and Wastewater Infrastruc- ture Project	NY	Monroe County Water Authority, Town of Pittsford Disinfection By-Product Treatment Project	\$495,000		Kuhl, Jr., John R. Randy
Environmental Protection Agency	STAG Water and Wastewater Infrastruc- ture Project	NY	Suffolk County Department of Public Works, Suffolk County Sewer District No. 3, Southwest Ocean Outfall Re- placement	\$500,000	Schumer	Israel, Steve; King, Peter T.; Bishop, Timothy H.
Environmental Protection Agency	STAG Water and Wastewater Infrastruc- ture Project	NY	Village of Canastota, Combined Sewer Overflow Infrastructure	\$500,000	Schumer	McHugh, John M.
Environmental Protection Agency	STAG Water and Wastewater Infrastruc- ture Project	NY	Village of Mamaroneck, Drainage Im- provement Projects	\$500,000		Lowey, Nita M.
Environmental Protection Agency	STAG Water and Wastewater Infrastruc- ture Project	NY	Village of Massena for drinking and wastewater system line improve- ments	\$300,000	Schumer	
Environmental Protection Agency	STAG Water and Wastewater Infrastruc- ture Project	NY	Village of Pelham, Stormwater Infra- structure	\$350,000		Lowey, Nita M.

ψ

	A	State Project		Amount	Requester(s)		
Agency	Account	State	Project	Amount	Senate	House	
Environmental Protection Agency	STAG Water and Wastewater Infrastruc- ture Project	OH	City of Barberton, Wolf Creek Dam In- take Valve and Enclosure Replace- ment	\$400,000		Sutton, Betty	
Environmental Protection Agency	STAG Water and Wastewater Infrastruc- ture Project	OH	City of Defiance for a combined sewer overflow elimination project	\$300,000	Brown, Voinovich	Latta, Robert E.	
Environmental Protection Agency	STAG Water and Wastewater Infrastruc- ture Project	ОH	Erie County, Wastewater Improvements	\$500,000		Kaptur, Marcy	
Environmental Protection Agency	STAG Water and Wastewater Infrastruc- ture Project	ОН	Metropolitan Sewer District of Greater Cincinnati, Eastern/Delta Sewer Sep- aration Project	\$500,000		Schmidt, Jean	
Environmental Protection Agency	STAG Water and Wastewater Infrastruc- ture Project	ОН	Northeast Ohio Regional Sewer District for a wastewater improvements project	\$300,000	Brown, Voinovich	Jones, Stephanie Tubbs	
Environmental Protection Agency	STAG Water and Wastewater Infrastruc- ture Project	он	The Community Improvement Corpora- tion of Springfield and Clark County, PrimeOhio II Industrial Park	\$500,000		Hobson, David L.	
Environmental Protection Agency	STAG Water and Wastewater Infrastruc- ture Project	ОН	Village of Cadiz, Wastewater Infra- structure Improvements	\$350,000		Space, Zachary T.	
Environmental Protection Agency	STAG Water and Wastewater Infrastruc- ture Project	OK	Ada Public Works Authority, Wastewater Lift Station	\$500,000	Inhofe	Cole, Tom	
Environmental Protection Agency	STAG Water and Wastewater Infrastruc- ture Project	OK	City of McAlester for water treatment plant rehabilitation project	\$300,000	Inhofe	Boren, Dan	

w
-7

Environmental Protection Agency	STAG Water and Wastewater Infrastruc- ture Project	OR	City of Portland for decentralized wastewater and stormwater man- agement	\$300,000	Wyden, Smith	
Environmental Protection Agency	STAG Water and Wastewater Infrastruc- ture Project	OR	City of Riddle for wastewater system upgrade project	\$200,000	Wyden, Smith	
Environmental Protection Agency	STAG Water and Wastewater Infrastruc- ture Project	0R	Milton-Freewater for stormwater treat- ment plant construction project	\$300,000	Wyden, Smith	Walden, Greg
Environmental Protection Agency	STAG Water and Wastewater Infrastruc- ture Project	PA	Allegheny County Sanitary Authority, Three Rivers Wet Weather Dem- onstration Program, Overflow Control Demonstration Facilities	\$600,000	Specter	Doyle, Michael F.
Environmental Protection Agency	STAG Water and Wastewater Infrastruc- ture Project	PA	Borough of Dormont, Mattern Avenue Storm Sewer Project	\$138,000		Murphy, Tim
Environmental Protection Agency	STAG Water and Wastewater Infrastruc- ture Project	PA	Bridgeport Borough in Montgomery County for combined sewer separa- tion and sewer construction project	\$200,000	Specter	Sestak, Joe
Environmental Protection Agency	STAG Water and Wastewater Infrastruc- ture Project	PA	Bristol Township, Wastewater Infra- structure Improvements	\$500,000		Murphy, Patrick J.
Environmental Protection Agency	STAG Water and Wastewater Infrastruc- ture Project	PA	Centre County, Philipsburg Borough Storm and Wastewater Infrastructure	\$500,000	Specter, Casey	Peterson, John E.
Environmental Protection Agency	STAG Water and Wastewater Infrastruc- ture Project	PA	City of Reading, Wastewater Treatment Plant	\$500,000	Specter, Casey	Gerlach, Jim
Environmental Protection Agency	STAG Water and Wastewater Infrastruc- ture Project	PA	Cochranton Borough, Sewage Infra- structure	\$500,000		English, Phil
Environmental Protection Agency	STAG Water and Wastewater Infrastruc- ture Project	PA	Fayette County Redevelopment Author- ity, Dunbar Township Municipal Au- thority Sewer Project	\$1,000,000		Murtha, John P.

38

A	A	State	Project	Amount		Requester(s)
Agency	Account	State	e Fiojest Amount	Allount	Senate	House
Environmental Protection Agency	STAG Water and Wastewater Infrastruc- ture Project	PA	Lower Milford Township in Lehigh County for wastewater treatment plant construction project	\$200,000	Specter	Dent, Charles W.
Environmental Protection Agency	STAG Water and Wastewater Infrastruc- ture Project	PA	Redbank Valley Municipal Authority for wastewater and water quality pro- tection project	\$200,000	Specter	
Environmental Protection Agency	STAG Water and Wastewater Infrastruc- ture Project	PA	Salford Township, Tylersport Sewer Im- provements	\$350,000		Dent, Charles W.
Environmental Protection Agency	STAG Water and Wastewater Infrastruc- ture Project	PA	Somerset County Board of Commis- sioners for the Bakersville water line extension	\$300,000	Casey	
Environmental Protection Agency	STAG Water and Wastewater Infrastruc- ture Project	PA	Somerset County, Raiphton Water Infra- structure	\$200,000		Murtha, John P.
Environmental Protection Agency	STAG Water and Wastewater Infrastruc- ture Project	PA	South Creek Township in Bradford County for wastewater and water quality protection project	\$200,000	Specter, Casey	
Environmental Protection Agency	STAG Water and Wastewater Infrastruc- ture Project	PA	Washington County, Vestaburg-New Hill Sanitary Sewer System	\$1,000,000		Murtha, John P.
Environmental Protection Agency	STAG Water and Wastewater Infrastruc- ture Project	RI	City of East Providence, East Providence Sewer Project	\$200,000	Reed, Whitehouse	Kennedy, Patrick J.
Environmental Protection Agency	STAG Water and Wastewater Infrastruc- ture Project	RI	Lincoln Water Commission for drinking water system improvements	\$300,000	Reed	

Environmental Protection Agency	STAG Water and Wastewater Infrastruc- ture Project	RI	Newport Chamber of Commerce, Aquid- neck Wastewater Treatment Facility Planning	\$500,000	Reed, Whitehouse	Kennedy, Patrick J.
Environmental Protection Agency	STAG Water and Wastewater Infrastruc- ture Project	RI	Town of Bristol for wastewater system improvements	\$300,000	Reed	
Environmental Protection Agency	STAG Water and Wastewater Infrastruc- ture Project	RI	Town of North Providence for stormwater system improvements	\$600,000	Reed, Whitehouse	
Environmental Protection Agency	STAG Water and Wastewater Infrastruc- ture Project	RI	Town of Warren for Touisset Point sep- tic system upgrades and replace- ment	\$300,000	Reed, Whitehouse	
Environmental Protection Agency	STAG Water and Wastewater Infrastruc- ture Project	sc	City of Newberry, Wastewater Treatment Plant Upgrade & Expansion Project	\$500,000		Spratt, Jr., John M.
Environmental Protection Agency	STAG Water and Wastewater Infrastruc- ture Project	SC	Oconee Joint Regional Sewer Authority construction project	\$500,000	Graham	Barrett, J. Gresham
Environmental Protection Agency	STAG Water and Wastewater Infrastruc- ture Project	SC	Town of Ehrhardt, Water Infrastructure Improvements	\$500,000		Clyburn, James E.
Environmental Protection Agency	STAG Water and Wastewater Infrastruc- ture Project	SD	City of Lake Norden for wastewater in- frastructure improvements	\$400,000	Johnson	
Environmental Protection Agency	STAG Water and Wastewater Infrastruc- ture Project	SD	City of Mobridge for water supply in- frastructure improvements	\$500,000	Johnson	
Environmental Protection Agency	STAG Water and Wastewater Infrastruc- ture Project	SD	Rapid City Source Water Protection Ini- tiative for sewer system construction project	\$300,000	Johnson, Thune	Herseth Sandlin, Stephanie
Environmental Protection Agency	STAG Water and Wastewater Infrastruc- ture Project	SD	Southern Black Hills Water System for drinking water system improvements	\$300,000	Johnson	

	Account	State	Protect	A	,	Requester(s)
Agency	Account	State	Project	Amount	Senate	House
Environmental Protection Agency	STAG Water and Wastewater Infrastruc- ture Project	TN	East Tennessee Development District, Anderson (\$275,000) and Union (\$225,000) Counties, Water and Wastewater Infrastructure Improve- ments	\$500,000		Wamp, Zach
Environmental Protection Agency	STAG Water and Wastewater Infrastruc- ture Project	TN	Town of Surgoinsville for sewer line ex- tension project	\$500,000	Alexander, Corker	
Environmental Protection Agency	STAG Water and Wastewater Infrastruc- ture Project	TN	Unicoi County for well water treatment plant improvements project	\$1,100,000	Alexander, Corker	
Environmental Protection Agency	STAG Water and Wastewater Infrastruc- ture Project	TN	West Knox Utility District and Ball Camp Community for sewer service extension project	\$300,000	Alexander, Corker	Duncan, Jr., John J.
Environmental Protection Agency	STAG Water and Wastewater Infrastruc- ture Project	TX	City of Alvarado, Sanitary Sewer Im- provements	\$250,000		Edwards, Chet
Environmental Protection Agency	STAG Water and Wastewater Infrastruc- ture Project	TX	City of Austin for sewer rehabilitation project	\$300,000	Cornyn	Smith, Lamar
Environmental Protection Agency	STAG Water and Wastewater Infrastruc- ture Project	TX	City of Bryan, West Bryan Wastewater Treatment Plant	\$500,000		Edwards, Chet
Environmental Protection Agency	STAG Water and Wastewater Infrastruc- ture Project	TX	City of Cotulla, Cotulla Wastewater In- frastructure System Repairs	\$500,000		Cuellar, Henry
Environmental Protection Agency	STAG Water and Wastewater Infrastruc- ture Project	TX	City of Goliad, Wastewater Treatment Facility Improvements	\$200,000		Hinojosa, Rubén
Environmental Protection Agency	STAG Water and Wastewater Infrastruc- ture Project	ТХ	City of Hondo, Sanitary Sewer Overflow Initiative	\$253,000		Rodriguez, Ciro D.

	_
,	_
L	_

•						
Environmental Protection Agency	STAG Water and Wastewater Infrastruc- ture Project	TX	City of Lubbock for water pipeline project	\$200,000	Hutchison	Neugebauer, Randy
Environmental Protection Agency	STAG Water and Wastewater Infrastruc- ture Project	TΧ	City of Temple, Industrial Park Waste- water Line and Interceptor	\$500,000	Hutchison	Carter, John R.
Environmental Protection Agency	STAG Water and Wastewater Infrastruc- ture Project	TX	East Aldine Management District, Dis- trict Water and Sanitary Sewer Ini- tiative	\$500,000		Green, Gene
Environmental Protection Agency	STAG Water and Wastewater Infrastruc- ture Project	TX	Lacy Lakeview, Sewer Collection/Lift Station	\$500,000		Edwards, Chet
Environmental Protection Agency	STAG Water and Wastewater Infrastruc- ture Project	TX	Lufkin, TX for water infrastructure and treatment capacity development project	\$450,000	Hutchison	
Environmental Protection Agency	STAG Water and Wastewater Infrastruc- ture Project	TX	Nacogdoches, TX for Lanana Creek Flood Mitigation project	\$1,000,000	Hutchison, Cornyn	
Environmental Protection Agency	STAG Water and Wastewater Infrastruc- ture Project	TX	San Antonio Water System, Water and Wastewater Infrastructure Improve- ments	\$500,000	Hutchison, Cornyn	Gonzalez, Charles A.; Rodriguez, Ciro D.; Smith, Lamar
Environmental Protection Agency	STAG Water and Wastewater Infrastruc- ture Project	UT	Magna, UT for water reuse improve- ments project	\$300,000	Bennett, Hatch	
Environmental Protection Agency	STAG Water and Wastewater Infrastruc- ture Project	UT	Riverton City, Water Pump Station	\$300,000		Cannon, Chris
Environmental Protection Agency	STAG Water and Wastewater Infrastruc- ture Project	ut	Santaquin, UT for wastewater plant improvements project	\$360,000	Bennett	Cannon, Chris
Environmental Protection Agency	STAG Water and Wastewater Infrastruc- ture Project	UT	Washington Terrace, UT for water and sewer infrastructure replacement project	\$1,240,000	Bennett	Bishop, Rob

42

		Dt. t.	P. 3. 4	A	Requester(s)		
Agency	Account	State	Project	Amount	Senate	House	
Environmental Protection Agency	STAG Water and Wastewater Infrastruc- ture Project	VA	City of Alexandria and Arlington Coun- ty, Four Mile Run Water Quality Project	\$500,000		Moran, James P.	
Environmental Protection Agency	STAG Water and Wastewater Infrastruc- ture Project	VA	City of Falls Church, Falls Church Stormwater and Sanitary Sewer Im- provements	\$500,000		Moran, James P.	
Environmental Protection Agency	STAG Water and Wastewater Infrastruc- ture Project	VA	City of Lynchburg, Combined Sewer Overflow Infrastructure	\$500,000	Warner, Webb	Goodlatte, Bob	
Environmental Protection Agency	STAG Water and Wastewater Infrastruc- ture Project	VA	Franklin County, Water System Improvements	\$500,000		Goode, Jr., Virgil H.	
Environmental Protection Agency	STAG Water and Wastewater Infrastruc- ture Project	VA	Town of Onancock, Water and Waste- water Treatment Infrastructure	\$500,000	Warner, Webb	Drake, Thelma D.	
Environmental Protection Agency	STAG Water and Wastewater Infrastruc- ture Project	VT	Ferrisburgh Fire District #1 for water supply upgrades	\$300,000	Leahy, Sanders		
Environmental Protection Agency	STAG Water and Wastewater Infrastruc- ture Project	VΤ	Jay-Troy Sewer Authority for wastewater treatment facility improvements	\$925,000	Leahy, Sanders		
Environmental Protection Agency	STAG Water and Wastewater Infrastruc- ture Project	УT	Town of Elmore for water supply and wastewater system improvements	\$275,000	Leahy, Sanders		
Environmental Protection Agency	STAG Water and Wastewater Infrastructure Project	WA	City of Des Moines, Downtown Water Infrastructure Improvement Project	\$500,000		Smith, Adam	
Environmental Protection Agency	STAG Water and Wastewater Infrastruc- ture Project	WA	City of Longview, Regional Water Treat- ment Facility	\$500,000		Baird, Brian	

Environmental Protection Agency	STAG Water and Wastewater Infrastruc- ture Project	WA	City of Mountlake Terrace, Downtown Water Main System Infrastructure	\$500,000	Cantwell	Inslee, Jay
Environmental Protection Agency	STAG Water and Wastewater Infrastruc- ture Project	WA	City of Snohomish, Washington Waste- water Treatment Plant Upgrade	\$500,000	Cantwell	Larsen, Rick
Environmental Protection Agency	STAG Water and Wastewater Infrastruc- ture Project	WA	City of University Place, University Place Sewer Infrastructure	\$500,000	_	Dicks, Norman D.
Environmental Protection Agency	STAG Water and Wastewater Infrastruc- ture Project	WA	Mason County, Belfair Wastewater and Water Infrastructure	\$2,000,000		Dicks, Norman D.
Environmental Protection Agency	STAG Water and Wastewater Infrastruc- ture Project	WA	Pend Oreille County Public Utility Dis- trict for the Metaline Falls pipeline replacement project	\$400,000	Murray	
Environmental Protection Agency	STAG Water and Wastewater Infrastruc- ture Project	WA	Town of Cathlamet wastewater treat- ment improvements	\$500,000	Murray	Baird, Brian
Environmental Protection Agency	STAG Water and Wastewater Infrastruc- ture Project	WA	Whatcom County for the Lake Whatcom stormwater plan implementation project	\$300,000	Murray, Cantwell	Larsen, Rick
Environmental Protection Agency	STAG Water and Wastewater Infrastruc- ture Project	WI	City of Madison drinking water system improvements	\$300,000	Kohl	Baldwin, Tammy
Environmental Protection Agency	STAG Water and Wastewater Infrastruc- ture Project	WI	City of Nekoosa, Wastewater Treatment Facility	\$1,225,000		Obey, David R.
Environmental Protection Agency	STAG Water and Wastewater Infrastruc- ture Project	WI	City of Waukesha for drinking water system improvements	\$300,000	Kohl	
Environmental Protection Agency	STAG Water and Wastewater Infrastruc- ture Project	WI	Cumberland Municipal Utility, Water In- frastructure Improvements	\$500,000		Obey, David R.
Environmental Protection Agency	STAG Water and Wastewater Infrastruc- ture Project	WI	Heart of the Valley Metropolitan Sew- age District for wastewater system improvements	\$300,000	Kohl .	Petri, Thomas E.

4	Account	State	Project	A		Requester(s)
Agency	Account	State	Fluject	Amount .	Senate	House
Environmental Protection Agency	STAG Water and Wastewater Infrastruc- ture Project	WI	Metropolitan Milwaukee Sewer District for central sewer system improve- ments	\$300,000	Kohl	Moore, Gwen
Environmental Protection Agency	STAG Water and Wastewater Infrastruc- ture Project	WI	Village of Biron, Water and Sanitary Sewer Infrastructure	\$1,225,000		Obey, David R.
Environmental Protection Agency	STAG Water and Wastewater Infrastruc- ture Project	wv	Central Hampshire PSD, Sewer Inter- connector	\$500,000		Capito, Shelley Moore
Environmental Protection Agency	STAG Water and Wastewater Infrastruc- ture Project	wv	City of Glen Dale, Water Line Extension and Improvement Project	\$310,000		Mollohan, Alan B.
Environmental Protection Agency	STAG Water and Wastewater Infrastruc- ture Project	wv	City of Moorefield for wastewater treat- ment plan improvements	\$3,000,000	Byrd	
Environmental Protection Agency	STAG Water and Wastewater Infrastruc- ture Project	WV	Kanawha County Commission for the Derrick's Creek waterline replace- ment project	\$184,000	Byrd	Capito, Shelley Moore
Environmental Protection Agency	STAG Water and Wastewater Infrastruc- ture Project	wv	Mingo County Commission, Mingo County Air Transportation Park Water Project	\$750,000		Rahall, II, Nick J.
Environmental Protection Agency	STAG Water and Wastewater Infrastruc- ture Project	WV	Ohio River Sanitation Commission for organic detection system improve- ments	\$1,000,000	Byrd, Brown	
Environmental Protection Agency	STAG Water and Wastewater Infrastruc- ture Project	WV	Taylor County Commission, Sewer Extension	\$1,000,000		Mollohan, Alan B.
Environmental Protection Agency	STAG Water and Wastewater Infrastruc- ture Project	WY	Lincoln County for water treatment plant rehabilitation project	\$300,000	Enzi	

US Forest Service	Research	ME, NH, VT	Northeastern States Research Coopera- tive	\$2,100,000	Leahy, Snowe, Collins	Allen, Thomas H.
US Forest Service	Research	MS	Center for Bottomlands Hardwood Re- search	\$400,000	President, Cochran	
US Forest Service	Research	WI	Forest Products Laboratory Equipment	\$1,300,000	Kohl	
US Forest Service	State & Private Forestry	CA	California Small Forest Products Busi- ness Assistance	\$1,700,000	Feinstein	
US Forest Service	State & Private Forestry	IL	City of Chicago—Greenstreets	\$300,000	Durbin	
US Forest Service	State & Private Forestry	IN	Hardwood Scanning Center, Purdue University	\$500,000	Lugar	
US Forest Service	State & Private Forestry	MI	Tree Replacement, River Rouge	\$50,000		Kilpatrick, Carolyn C.
US Forest Service	State & Private Forestry	МО	University of Missouri Woody Biomass Demonstration Project	\$300,000	Bond	
US Forest Service	State & Private Forestry	NH	Northern Forest Sustainable Economy Initiative	\$200,000	Gregg	
US Forest Service	State & Private Forestry	VT	Vermont Wood Products Collaborative	\$350,000	Leahy	
US Forest Service	State & Private Forestry	WA	Tacoma-Seattle Urban Forest	\$500,000		Dicks, Norman D.
US Forest Service	State & Private Forestry	w	Wood Education and Resource Center	\$2,673,000	President, Byrd	
US Forest Service	Forest Legacy	CO	Snow Mountain Ranch	\$2,500,000	Allard, Salazar	
US Forest Service	Forest Legacy	DE	Green Horizons	\$2,000,000	Biden, Carper	Castle, Michael N.
US Forest Service	Forest Legacy	GA	Southland—Silver Lake	\$3,500,000	Chambliss, Isakson	Bishop, Jr., Sanford D.
US Forest Service	Forest Legacy	ME	Machias River	\$3,450,000	President, Snowe, Collins	Michaud, Michael H.; Allen, Thomas H.

Agency	Account	State	Project	Amount	Reque	ester(s)
Agency	Account	Siate	rioject	Ailiúdire	Senate	House
JS Forest Service	Forest Legacy	MI	Northern Great Lakes Forest, Kameha- meha	\$2,000,000	Levin, Stabenow	Stupak, Bart
US Forest Service	Forest Legacy	MN	Koochiching	\$3,500,000	President, Coleman, Klobuchar	Oberstar, James L.
US Forest Service	Forest Legacy	MS	Mississippi Forest Legacy Program	\$500,000	Cochran	
US Forest Service	Forest Legacy	MT	North Swan River Valley	\$2,000,000	Baucus, Tester	
US Forest Service	Forest Legacy	NH	Crotched Mountain	\$1,765,000	Gregg, Sununu	Hodes, Paul W.
US Forest Service	Forest Legacy	PA	Glatfelter Tree Farm	\$3,500,000	Specter, Casey	
US Forest Service	Forest Legacy	UT	Chalk Creek South Fork #2	\$3,100,000	Bennett, Hatch	
US Forest Service	Forest Legacy	VT	Eden Forest	\$1,800,000	Leahy, Sanders	Welch, Peter
JS Forest Service	Forest Legacy	wv	Potomac River Watershed South Branch Project	\$3,670,000	Byrd	Moliohan, Alan B.
US Forest Service	National Forest System	КҮ	Daniel Boone National Forest Law En- forcement Operations	\$886,000	McConnell	Rogers, Harold
US Forest Service	National Forest System	МО	Mark Twain National Forest, Meth- amphetamine Prevention	\$492,000		Emerson, Jo Ann
US Forest Service	National Forest System	NM	Valles Caldera National Preserve	\$4,000,000	Domenici, Bingaman	Udall, Tom
US Forest Service	Capital Improvement and Maintenance (construction)	AK	Tongass National Forest Road Improve- ments	\$1,000,000	Murkowski	
JS Forest Service	Capital Improvement and Maintenance (construction)	CA	Keenwild Wildfire Helicopter Base Up- grades	\$600,000	· · · · · · · · · · · · · · · · · · ·	Bono Mack, Mary
				4000,000	,	Dono Mack, 1

US Forest Service	Capital Improvement and Maintenance (construction)	HI	Hawaii Research Station Construction	\$2,500,000	lnouye, Akaka	Hirono, Mazie K.
US Forest Service	Capital Improvement and Maintenance (construction)	NC	Uwharrie National Forest, Campground Electrical Upgrades	\$185,000		Hayes, Robin
US Forest Service	Capital Improvement and Maintenance (construction)	NV	Humboldt-Toiyabe National Forest Reno-to-Tahoe Trail	\$300,000	Reid	
US Forest Service	Capital Improvement and Maintenance (construction)	OR	Timberline Lodge Facilities Improve- ments	\$200,000	Wyden, Smith	Blumenauer, Earl
US Forest Service	Capital Improvement and Maintenance (construction)	PA	Kinzua Dam Marina Repairs	\$300,000		Peterson, John E.
US Forest Service	Capital Improvement and Maintenance (construction)	SC	Improving Access to Sumter National Forest Resources in Union County	\$250,000		Inglis, Bob
US Forest Service	Capital Improvement and Maintenance (construction)	TN	Cherokee National Forest Workstation Improvements	\$1,500,000	Alexander	
US Forest Service	Capital Improvement and Maintenance (construction)	WV	Monongahela National Forest Facilities Improvement	\$1,271,000	Byrd	
US Forest Service	Capital Improvement and Maintenance (construction)	wv	Monongahela National Forest Road Im- provements	\$825,000	Byrd	
US Forest Service	Capital Improvement and Maintenance (construction)	WV	Monongahela National Forest Trail Im- provements	\$350,000	Byrd	
US Forest Service	Land Acquisition	AL	Alabama National Forests	\$1,250,000	Shelby	
US Forest Service	Land Acquisition	CA	Angeles National Forest	\$2,000,000	Feinstein	
US Forest Service	Land Acquisition	CA	Cleveland National Forest	\$3,000,000	Feinstein	
US Forest Service	Land Acquisition	CA	Los Padres National Forest	\$1,000,000		Farr, Sam
US Forest Service	Land Acquisition	CA	Pacific Crest National Scenic Trail	\$500,000	Boxer	McKeon, Howard P. Buck

A	Assourt	State	Project	Amount	Requ	ester(s)
Agency	Account	State	Project	ANIOUNT	Senate	House
US Forest Service	Land Acquisition	CA	Tahoe and El Dorado National Forests	\$2,500,000	Feinstein, Boxer	<u> </u>
US Forest Service	Land Acquisition	co	Arapaho National Forest	\$3,000,000	Allard	
US Forest Service	Land Acquisition	CO	Uncompangre National Forest	\$1,250,000	Allard, Salazar	Salazar, John T.
US Forest Service	Land Acquisition	FL	Florida National Forests, Osceola	\$500,000		Crenshaw, Ander
US Forest Service	Land Acquisition	КҮ	Daniel Boone National Forest	\$250,000	McConnell	
US Forest Service	Land Acquisition	MN	Superior National Forest	\$1,000,000	Coleman, Klobuchar	
US Forest Service	Land Acquisition	MT	Gallatin National Forest	\$4,000,000	Baucus, Tester	
US Forest Service	Land Acquisition	NM	Cibola National Forest	\$2,600,000	Bingaman	
US Forest Service	Land Acquisition	OR, WA	Columbia River Gorge	\$2,000,000	Wyden, Smith	Walden, Greg; Blumenauer, Earl; Wu, David
US Forest Service	Land Acquisition	SD	Black Hills National Forest	\$1,900,000	Johnson, Thune	Herseth Sandlin, Stephanie
US Forest Service	Land Acquisition	TN, NC	Cherokee National Forest	\$5,000,000	Alexander, Dole, Burr, Corker	Price, David E.; Shuler, Heath
US Forest Service	Land Acquisition	UT	Wasatch-Cache National Forest	\$2,000,000	Bennett, Hatch	
US Forest Service	Land Acquisition	VA	George Washington and Jefferson Na- tional Forest	\$1,775,000	Warner, Webb	
US Forest Service	Land Acquisition	ντ	Green Mountain National Forest	\$3,000,000	Leahy	
US Forest Service	Land Acquisition	WI	Chequamegon-Nicolet National Forest	\$2,000,000	Kohi	Obey, David R.
US Forest Service	Wildland Fire Management	CA	Lake Tahoe Community Fire Protection Project	\$5,000,000	Feinstein, Boxer	Doolittle, John T.

	FY 2008 Enacted	FY 2009 Request	This Bill	This Bill vs. Enacted	This Bill
TITLE I - DEPARTMENT OF THE INTERIOR					
BUREAU OF LAND MANAGEMENT	•				
Management of Lands and Resources					•
Land Resources Soil, water and air management. Range management Forestry management Riparian management Cultural resources management Wild horse and burro management	34,293 73,036 10,608 22,887 16,120 36,201	34,029 70,726 9,545 22,730 13,518 36,961	40,568 71,881 10,242 22,127 15,766 40,613	+6,275 -1,155 -366 -760 -354 +4,412	+6,539 +1,155 +697 -603 +2,248 +3,652
Subtotal, Land Resources	193,145	187,509	201,197	+8,052	+13,688
Wildlife and Fisheries Wildlife managementFisheries management	30,724 13,596	31,443 12,316	35,074 13,415	+4,350 -181	+3,631 +1,099
Subtotal, Wildlife and Fisheries	44,320	43,759	48,489	+4,169	+4,730
Threatened and endangered species	22,302	20,582	21,713	- 589	+1,131
Recreation Management: Wilderness managementRecreation resources management	17,366 50,543	16,545 42,576	17,881 45,857	+515 -4,686	+1,336 +3,281
Subtotal, Recreation Management	67,909	59,121	63,738	-4,171	+4,617
Energy and Minerals Oil and gas Oil and gas permit processing fund (Legislative proposal on APD cost recovery)* (Pilot offices, Sec. 365, permit processing fund)	90,200 25,500 (21,000)	112,138 (34,000)	79,478 36,400 (21,000)	-10,722 +10,900 	-32,660 +36,400 (-34,000) (+21,000)
Subtotal, Oil and gas, including permit processing fund	115,700	112,138	115,878	+178	+3,740
Oil and gas offsetting permit processing fees (Legislative proposal on APD cost recovery)* Coal management Other mineral resources	-25,500 9,372 10,301	(-34,000) 9,478 10,352	-36,400 9,533 10,402	-10,900 +161 +101	-36,400 (+34,000) +55 +50
Subtotal, Energy and Minerals	109,873	131,968	99,413	-10,460	-32,555
*Includes APD cost recovery requested in Service Charges, Deposits, and Forfeitures					
Realty and Ownership Management Alaska conveyance	36,346 12,255 33,649 	33,382 11,061 32,863 77,306	33,382 12,904 33,779 	-2,964 +649 +130	+1,843 +916
	62,230	. 77,300	60,065	-2,105	+2,759
Resource Protection and Maintenance Resource management planning Resource protection and law enforcement Hazardous materials management	47,486 22,633 15,859	43,392 22,268 16,824	48;132 27,525 16,894	+646 +4,892 +1,035	+4,740 +5,257 +70
Subtotal, Resource Protection and Maintenance	85,978	82,484	92,551	+6,573	+10,067
Transportation and Facilities Maintenance Operations Annual maintenance Deferred maintenance	6,392 31,913 36,485	5,885 29,894 26,330	5,984 31,388 36,485	-408 -525 	+99 +1,494 +10,155
Subtotal, Transportation/Facilities Maintenance.	74,790	62,109	73,857	-933	+11,748
Land and resources information systems	16,447	16,447	16,581	+134	+134
Mining Law Administration Administration Offsetting fees	34,696 -34,696	34,696 -34,696	34,696 -34,696		
Workforce and Organizational Support Information systems operationsAdministrative supportBureauwide fixed costs	15,047 50,007 82,554	14,899 49,547 88,072	15,204 50,118 89,572	+157 +111 +7,018	+305 +571 +1,500
Subtotal, Workforce and Organizational Support	147,608	152,518	154,894	+7,286	+2,376

		•		•	
·	FY 2008 Enacted	FY 2009 Request	This Bill	This Bill vs. Enacted	This Bill
Challenge cost share	9,309	9,199	9,500	+191	+301
(Healthy Lands Initiative)	(4,922)	(14,922)	(7,797)	(+2,875)	(-7,125)
National Monuments and Conservation Areas	(4,022)	21,825	28,196	+28,196	+6,371
(National Landscape Conservation System, total program)	(54,244)	(49,874)	(60,827)	(+6,583)	(+10,953)
Total, Management of Lands and Resources	853,931	864,827	890,194	+36,263	+25,367
Construction					
Construction	6,375	4,476	6,590	+215	+2,114
Land Acquisition					
Land Acquisition					•
Acquisitions	5,789	2,000	11,425	+5,636	+9,425
Emergencies, hardships and inholdings	1,477	944	1,500	+23	+556
Acquisition management	1,673	1,531	1,850	+177	+319
Inholdings					
Total, Land Acquisition	8,939	4,475	14,775	+5,836	+10,300
Oregon and California Grant Lands			•	•	
Western Oregon resources management	95,140	94,369	95,611	+471	+1,242
Western Oregon information and resource data systems	2,152	2,152	2,152		-1,242
Western Oregon transportation & facilities maintenance	10,919	10,933	11,053	+134	+120
Western Oregon construction and acquisition	311	313	313	. +2	
Western Oregon National Monument		486	820	. +820	+334
Total, Oregon and California Grant Lands	108,522	108,253	109,949	+1,427	+1,696
Range Improvements					
Improvements to public lands	7,873	7,873	7,873		
Farm Tenant Act lands	1,527	1,527	1,527		
Administrative expenses	600	600	600		
	,				
Total, Range Improvements	10,000	10,000	10,000		
Service Charges, Deposits, and Forfeitures					•
Rights-of-way processing	12,840	12,340	12,340	-500	
Energy and minerals cost recovery	5,000	5,000	5,000		
APD oil and gas cost recovery*		34,000			-34,000
Recreation cost recovery	1,200	1,200	1,200		
Adopt-a-horse program	650	650	650		
Repair of damaged lands	4,000 840	4,000 840	4,000 840		
Timber purchaser expenses	100	100	. 100		
Commercial film and photography fees	860	860	860		
Copy fees	3,000	3,000	3,000		
Subtotal (gross)	28,490	61,990	27,990	-500	-34,000
Offsetting fees	-28,490	-61,990	-27,990	+500	+34,000
Total, Service Charges, Deposits & Forfeitures					
	7.7				
*Request included APD cost recovery here, not in Oil & Gas Management as recommended by the Committee.		•			•
Miscellaneous Trust Funds and					1.11
Permanent Operating Funds		. ***		•	
Current appropriations	20,130	20,130	20,130		
Payment from proceeds, sale of water		-46	-46	-46	
Naval oil shale reserves, mineral leasing receipts Naval oil shale reserves, transfer of unobligated		-24,700	-12,996	-12,996	+11,704
balances (budget amendment)		11,704			-11,704
Abandoned Mine Reclamation Fund					
Cancellation of balances (budget amendment)		-11,704			+11,704
		•		-20.000	
TOTAL, BUREAU OF LAND MANAGEMENT		987,415	1,038,596	+30,699	+51,181

	FY 2008 Enacted	FY 2009 Request	This Bill	This Bill vs. Enacted	This Bill vs. Request
UNITED STATES FISH AND WILDLIFE SERVICE					
Resource Management	·				
Resource Hanagement	•				
Ecological Services					:
Endangered species Candidate conservation	9,731	8,659	10,670	+939	+2,011
Listing	17,978	18,188	19,266	+1,288	+1,078
Consultation	51,758	51,577	53,462	+1,704	+1,885
Recovery	71,041	68,417	74,575	+3,534	+6,158
Subtotal, Endangered species	150,508	146,841	157,973	+7,465	+11,132
Habitat conservation	100,906	97,199	105,055	+4,149	+7.856
Environmental contaminants	11,982	11,540	13,242	+1,260	+1,702
Subtotal, Ecological Services	263,396	255,580	276,270	+12,874	+20,690
National Wildlife Refuge System Refuge operations					
Wildlife and habitat management	180,536	181,979	199,859	+19,323	+17,880
Refuge visitor services	72,906	72,338	75,571	+2,665	+3,233
Refuge law enforcement	31,637	32,878	36,089	+4,452	+3,211
Conservation planning	11,555	10,762	11,789	+234	+1,027
Subtotal	296,634	297,957	323,308	+26,674	+25,351
Refuge maintenance	137,490	136,167	139,551	+2,061	+3,384
Subtotal, National Wildlife Refuge System	434,124	434,124	462,859	+28,735	+28,735
Migratory Birds, Law Enforcement & International					
Conservation: Migratory bird management	40,441	48,273	45,924	+5,483	-2,349
Highly Pathogenic Avian Flu Strategy	7,283	4,922	4,922	-2,361	
Law enforcement operations and maintenance	59,640	57,377	62,667	+3,027	+5,290
International affairs	11,555	10,334	: 13,204	+1,649	+2,870
Subtotal, Migratory Birds, Law Enforcement & International Conservation	118,919	120,906	. 126,717	+7,798	+5,811
	110,010	120,000		1,,,,,	10,011
Fisheries	45.040	10 507	10.010		.5.440
National fish hatchery system operations Maintenance and equipment	45,919 18,561	43,507 17,925	48,649 19,048	+2,730 +487	+5,142 +1,123
Aquatic habitat and species conservation	53,720	47,342	55,411	+1,691	+8,069
Aquatic invasive species	5,323	5,344	5,352	+29	+8
Marine mammals	2,976	2,517	3,371	+395	+854
Subtotal, Fisheries	126,499	116,635	131,831	+5,332	+15,196
<u> </u>	, 23, 400	,	,0.,001		
General Administration					
Central office administration	38,977	39,630 42,059	39,852	+875	+222
Regional office administrationServicewide operational support	41,480 32,941	42,059 34,502	42,305 34,620	+825 +1,679	+246 +118
National Fish and Wildlife Foundation	7,537	6,552	7,537		+985
National Conservation Training Center	18,743	18,898	18,971	+228	+73
Subtotal, General Administration	139,678	141,641	143,285	+3,607	+1,644
· · · · · · · · · · · · · · · · · · ·					
Total, Resource Management	1,082,616	1,068,886	1,140,962	+58,346	+72,076
Construction					
Construction and rehabilitation		=.	05		.00
Line item construction	22,185 1,230	1,978 1,286	25,267 1,350	+3,082 +120	+23,289 +64
Bridge and dam safety	9.747	8,970	8,970	+120 -777	
Subtotal		12,234	35,587	+2,425	+23,353
Anadromous fish program (cancellation of balances) Emergency appropriations (P.L. 110-329)	75,000	-54 	- 54 	-54 -75,000	
Total, Construction	108,162	12,180	35,533	-72,629	+23,353

·	FY 2008 Enacted		This Bill	This Bill vs. Enacted	This Bill vs. Request
Land Acquisition					
Figh and Wildlife Corvins			•		
Fish and Wildlife Service Acquisitions - Federal refuge lands	20,676	900	28,315	+7,639	+27,415
Inholdings/emergencies and hardships	2,953	1.500	3,000	+47	+1,500
Emergencies and hardships		1,500			1,500
Exchanges	1,477	1,537	1,500	+23	-37
Acquisition management	8,013	3,240	8,140	+127	+4,900
Cost Allocation Methodology	1,477	1,494	1,500	+23	+6
Total, Land Acquisition	34,596	10,171	42,455	+7,859	+32,284
Cooperative Endangered Species Conservation Fund					e de
Grants to States	9,845	10,001	10,001	+156	
HCP planning grants	7,523	7,642	7,642	+119	
Species recovery land acquisition	13,965	14,186	14,186	+221	
HCP land acquisition	35,031	40,508	40,508	+5,477	
Snake River Water Rights Act of 2004	4,988	5,146	5,146	+158	
Administration	2,479	. 2,518	2,518	+39	
Subtotal	73,831	80,001	80,001	+6,170	
Cancellation of prior-year balances		-4,500	-4,500	-4,500	
Total, Cooperative Endangered Species Fund	73,831	75,501	7 5 ,501	+1,670	
		75,501	73,501	+1,670	
National Wildlife Refuge Fund			•		
Payments in lieu of taxes	13,980	10,811	14,100	+120	+3,289
North American Wetlands Conservation Fund				• •	
Wetlands conservation	40,341 1,640	40,940 1,707	40,941 1,706	+600 +66	+1 -1
Total, North American Wetlands Conservation Fund	41,981	42,647	42,647	+666	
Neotropical Migratory Bird Conservation Fund					,
Migratory bird grants	4,430	3,960	4,750	+320	+790
Multinational Species Conservation Fund			•		
African elephant conservation	1,477	990	2,000	+523	+1,010
Rhinoceros and tiger conservation	1,969	990	2,500	+531	+1,510
Asian elephant conservation	1,477	990	2,000	+523	+1,010
Great ape conservation	1,969	990	2,000	+31 ·	+1,010
Marine turtle conservation	983	296	1,500	+517	+1,204
Total, Multinational Species Conservation Fund	7,875	4,256	10,000	+2,125	+5,744
State and tribal wildlife grants	73,830	73,830	75,000	+1,170	+1,170
Wildlife Conservation and Appreciation Fund			, , , , , ,	.,	
(Cancellation of prior-year funds)		-497	-497 =======	-497 =========	
TOTAL, U.S. FISH AND WILDLIFE SERVICE	1,441,301	1,301,745	1,440,451	-850	+138,706
NATIONAL PARK SERVICE		****		***************************************	
Operation of the National Park System					
Park Management			444 144		
Resource stewardship	373,039	410,421	410,421	+37,382	10 200
Visitor services	397,974	432,936	436,236	+38,262	+3,300
Maintenance Park support	656,692 316,748	712,184 333,543	712,384 335,733	+55,692 +18,985	+200 +2,190
Subtotal, Park Management	1,744,453	1,889,084	1,894,774	+150,321	+5,690
U.S. Park Police	. 86,747	94,390	96,555	+9,808	+2,165
Inaugural security, USPP	. 00,747	94,390	2,000	+2,000	+2,165
External administrative costs	139,381	148,055	148,055	+8,674	+2,000
Savings, delayed hiring and contracting	139,301	140,033	-9,855	-9,855	-9,855
Total, Operation of the National Park System	1,970,581	2,131,529	2,131,529	+160,948	
		•	2,101,029	. 100,340	.000
U.S. Park Police (cancellation of prior-year funds)		-808			+808

	FY 2008 Enacted	FY 2009 Request	This Bill	This Bill vs. Enacted	This Bill vs. Request
Centenn1al Challenge					
Signature projects matching program*	24,610	-:-		-24,610	
*President's FY 09 budget requests \$100 million in mandatory funding not yet authorized.					
National Recreation and Preservation		•			
Recreation programs	565	575	575	+10	
Natural programs	10,304	10,008	10,008	-296	
Cultural programs International park affairs	21,403 1,593	22,655 1,625	22,655 1,625	+1,252 +32	
Environmental and compliance review	414	423	423	+9	
Grant administration	3,011	3,096	3,096	+85	
Heritage Partnership Programs	15,258 7,383	7,106	15,702	+444	+8,596
Preserve America Statutory or Contractual Aid	7,363		5,600	-7,383 -1,882	+5,600
Total, National Recreation and Preservation	67,413	45,488	59,684	-7,729	+14,196
Historic Preservation Fund			•		
State historic preservation offices	39,376	35,717	42,500	+3,124	+6,783
Grants-National Inventory of Historic Properties	6,399	2,000	7.,000	+601	-2,000
Tribal grants Save America's Treasures	24,610	3,941 15,000	20,000	-4,610	+3,059 +5,000
Preserve America		10,000		4,0.0	-10,000
Subtotal	70,385	66,658	69,500	-885	+2,842
Cancellation of prior-year balances		-516	-516	-516	
Total, Historic Preservation Fund	70,385	66,142	68,984	-1,401	+2,842
Construction					
General Program: Line item construction and maintenance	122,538	90,161	149,223	+26,685	+59,062
Emergency and unscheduled	3,239	2,975	2,975	-264	755,002
Housing	4,996	5,000	6,000	+1,004	+1,000
Dam safety	2,585 14,584	2,500 14,516	2,500	-85 -68	
Equipment replacement	17,084	10,100	14,516 10,100	-6,984	
Construction program management	40,215	34,552	34,552	-5,663	
General management plans	13,281	13,292	13,292	+11	
Subtotal	218,522	173,096	233,158	+14,636	+60,062
Cancellation of Federal infrastructure improvement			007	007	
balances	 	-637	-637	-637	
Total, Construction	218,522	172,459	232,521	+13,999	+60,062
Land and Water Conservation Fund (rescission of contract authority)	-30,000	-30,000	-30.000		
Land Acquisition and State Assistance	,	,	,		
Assistance to States State conservation grants	23 133		19,000	-4,133	+19,000
Administrative expenses			1,000	-477	+1,000
Subtotal			20,000	-4,610	+20,000
Cancellation of prior-year state assistance balances		-1,000	-1,000	-1,000	
Total, Assistance to States	24,610	-1,000	19,000	-5,610	+20,000
National Park Service					
Acquisitions	30,093	9,000	30,940	+847	+21,940
Emergencies and hardships	2,461 9,352	2,000 8,832	2,500 9,250	+39 -102	+500 +418
Inholdings	2;461	2,000	2,500	+39	+500
Total, National Park Service	44,367	21,832	45,190	+823	+23,358
Total, Land Acquisition and State Assistance	68,977	20,832	64,190	-4,787	+43,358
. , ,	• •				

	FY 2008	FY 2009	This	This Bill	This Bill
•	. Enacted	Request	Bi11	vs. Enacted	vs. Request
Urban Parks and Recreation					
Commandation of major worm belonger		4 200		4 000	
Cancellation of prior-year balances		-1,300	-1,300	-1,300	
•			•		
TOTAL, NATIONAL PARK SERVICE	2,390,488	2,404,342	2,525,608	+135,120	+121,266
		========= :		=======================================	
UNITED STATES GEOLOGICAL SURVEY					
· · · · · · · · · · · · · · · · · · ·				,	
Surveys, Investigations, and Research					
Geographic Research, Investigations, & Remote Sensing					
Land remote sensing	61,457	. 62,562	61,718	+261	-844 .
Geographic analysis and monitoring	16,266	10,556	. 10,598	-5,668	+42
Subtotal, Geographic Research & Remote Sensing	77,723	73,118	. 72,316	-5,407	-802
Geologic Hazards, Resource and Processes	05 651	00 257	00 505	. +4 024	*40 220
Geologic hazards assessments	85,651 80,614	80,257 74,838	90,585 72,381	+4,934 -8,233	+10,328 -2,457
Geologic resource assessments	77,211	52,920	79,176	+1,965	+26,256
Subtotal, Geologic Hazards, Resource & Processes	243,476	208,015	242,142	-1,334	+34,127
Water Resources Investigations					
Hydrologic monitoring, assessments and research					
Ground water resources program	7,853	10,571	9,008	+1,155	-1,563
National water quality assessment	63,912	54,113	65,056	+1,144	+10,943
Toxic substances hydrology	13,516	10,704	10,767	-2,749	+63
Hydrologic research and development	15,423	11,895	13,421	-2,002	+1,526
National streamflow information program	.20,126	23,812	22,406	+2,280	-1,406
Hydrologic networks and analysis	30,537	29,647	30,128	- 409	+481
Subtotal, Hydrologic monitoring, assessments				***************************************	,
and research	151,367	140,742	150,786	-581	+10,044
	,	,	100,100		10,011
Federal-State program	62,849	62,285	64,078	+1,229	+1,793
Water resources research institutes	6,304		6,500	+196	+6,500
Subtotal, Water Resources Investigations	220,520	203,027	221,364	+844	+18,337
	220,020	200,021	221,504		. 10,001
Biological Research				•	
Biological research and monitoring	141,275	145,340	146,416	+5,141	+1,076
Biological information management and delivery	22,422	19,579	21,965	-457	+2,386
Cooperative research units	16,174	15,410	16,949	+775	+1,539
Subtotal, Biological Research	179,871	180,329	185,330	+5,459	+5,001
		,.	,		
Enterprise Information	0	05.004			
Enterprise information security and technology Enterprise information resources	24,514	25,031	25,176 17,478	+662	+145 +50
National geospatial program	16,775 69,082	17,428 69,662	69,816	+703 +734	+50 +154
nacronar goodpactar programm					
Subtotal, Enterprise Information	110,371	112,121	. 112,470	+2,099	+349
Cadanas august	67 467	. 67 200	67 400		
Facilities	67,167 99,969	67,200 98,123	67,430 102,123	+263 +2,154	+230 +4,000
Global climate change research	7,383	26,583	40,628	+33,245	+14,000
(National Global Warming & Wildlife Science Center)	(1,500)	(1,500)	(10,000)	(+8,500)	(+8,500)
(Climate Change Science, total program)	(33,498)	(31,407)	(45,452)	(+11,954)	(+14,045)
	=======================================				
TOTAL UNITED STATES OF STORE SUBJECT	1 000 100	. 060 540	1 042 000	197 000	75 007
TOTAL, UNITED STATES GEOLOGICAL SURVEY	1,006,480	968,516	1,043,803	+37,323	+75,287
•	-				-
MINERALS MANAGEMENT SERVICE					
Royalty and Offshore Minerals Management	•.				
Advanty and dissible fillerals fiallagement					
Offshore Energy and Minerals Management					
Leasing and environmental program	46,403	53,886	54,963	+8,560	+1,077
Resource evaluation	30,407	32,728	33,698	+3,291	+970
Regulatory program	55,769	57,163	57,268	+1,499	+105
Information management program	28,757	20,249	20,270	-8,487	+21
Subtotal, Offshore Energy and Minerals Mgmt	161,336	164,026	166,199	+4,863	+2,173
	,	,	,	,	-1

	FY 2008 Enacted	FY 2009 Request	This Bill	This Bill vs. Enacted	This Bill
Royalty Management Compliance and asset management Revenue and operations	45,055 36,632	47,347 38,663	47,965 38,719	+2,910 +2,087	+618 +56
Subtotal, Royalty Management	81,687	86,010	86,684	+4,997	+674
General Administration					
Executive direction	2,590	2,641	2,741	+151	+100
Policy and management improvement Administrative operations	4,165 17,310	4,226 17,606	4,236 17,654	+71 +344	+10 +48
General support services	23,392	26,491	26,589	+3,197	+98
Subtotal, General Administration	47,457	50,964	51,220	+3,763	+256
Total (gross)	290,480	301,000	304,103	+13,623	+3,103
Use of receipts and cost recovery fees	-135,730	-146,730	-146,730	-11,000	
Total, Royalty and Offshore Minerals Management.	154,750	154,270	157,373	+2,623	+3,103
011 Spill Research					
0il spill research	6,303	6,123	6,303		+180
	0,505	0,123	0,303		, 100
Administrative Provisions					
State royalty administrative cost deduction	-43,000		· -47,000	-4,000	-47,000
TOTAL, MINERALS MANAGEMENT SERVICE	118,053	160,393	116,676	-1,377	-43,717
	=======================================		=======================================	=========	**********
OFFICE OF SURFACE MINING RECLAMATION AND ENFORCEMENT		• .			
Regulation and Technology				•	
Environmental renteration	158	159	159	• +1	
Environmental restoration	87,425	86,862	88,425	+1,000	+1,563
Technology development and transfer	15,176	15,266	15,386	+210	+120
Financial management Executive direction	483 15,120	489 15,576	510 15,676	+27 +556	+21 . +100
Subtotal, Regulation and Technology	118,362	118,352	120,156	+1,794	+1,804
Civil penalties	98	100	100	+2	
Total, Regulation and Technology	118,460	118,452	120,256	+1,796	+1,804
Abandoned Mine Reclamation Fund				•	
Environmental restoration	33,945	12,018	34,123	+178	+22,105
Use of prior-year funds					
Technology development and transfer	3,921 6,308	3,940 6,836	3,970 6,836	+49 +528	+30
Executive direction	7,777	8,017	8,017	+240	
Subtotal	51,951	30,811	52,946	+995	+22,135
		00,011	•		
Rescission of prior year balances		 	-8,500	-8,500	-8,500
Total, Abandoned Mine Reclamation Fund	51,951	30,811	44,446	-7,505	+13,635
TOTAL, OFFICE OF SURFACE MINING RECLAMATION					
AND ENFORCEMENT	170,411 ===================================	149,263 ====================================	164,702	-5,7.09	+15,439
BUREAU OF INDIAN AFFAIRS	•				
Operation of Indian Programs	-	÷			.*
Tribal Budget System					
Tribal Government Aid to tribal government	33,146	33,596	33,596	+450	
Consolidated tribal government program	68;160	67,938	68,933	+773	+995
Self governance compacts	143,452	132,827	144,397	+945	+11,570
Contract support	147,294 311	147,294 311	147,294 311		
Tribal government program oversight	7,500	7,737	8,000	+500	+263
Subtotal, Tribal Government	399,863	389,703	402,531	+2,668	+12,828
· · · · · · · · · · · · · · · · · · ·					

FY 2009 Request 33,538 64,491 9,814 444 4,139 112,426 4,454 10,936 16,537 4,334	33,538 74,915 10,798 13,614 444 4,139 137,448	This Bill vs. Enacted +1,630 -4,013 -5 +2 +495 -1,891 +187	+10,424 +984 +13,614
64,491 9,814 	74,915 10,798 13,614 444 4,139 137,448	-4,013 -5 -1 +2 +495	+984 +13,614
64,491 9,814 	74,915 10,798 13,614 444 4,139 137,448	-4,013 -5 -1 +2 +495	+984 +13,614
64,491 9,814 	74,915 10,798 13,614 444 4,139 137,448	-4,013 -5 -1 +2 +495	+984 +13,614
9,814 444 4,139 112,426 4,454 10,936 16,537 4,334	10,798 13,614 444 4,139 137,448	-5 +2 +495	+984 +13,614
4,44 4,139 112,426 4,454 10,936 16,537 4,334	13,614 444 4,139 137,448 4,454 11,922	+2 +495 -1,891	+13,614
4,139 112,426 4,454 10,936 16,537 4,334	4,44 4,139 137,448 4,454 11,922	+495 -1,891	
112,426 4,454 10,936 16,537 4,334	137,448 4,454 11,922	-1,891	+25,022
4,454 10,936 16,537 4,334	137,448 4,454 11,922	•	+25,022
4,454 10,936 16,537 4,334	4,454 11,922	•	
10,936 16,537 4,334	11,922	+187	
10,936 16,537 4,334	11,922	1107	
16,537 4,334		+48	+986
4,334	18,250	-1,591	+1,713
0.0	5,679	-855	+1,345
250	1,234	+6	+984
2,130	2,130	+900	
24,363	24,363	+348	` ·
43,203	43,203	. +475	
10,018	10,018	+259	· · ·
6,569	7,429	+941	+860
12,474	12,474	+978	
6,554	6,554	-1,144	
141,822	147,710	+552	+5,888
150,087	150,087	+1,717	
475,594	499,470	+19,575	+23,876
61,329	75,126	+505	+13,797
100,772	115,272	+3,523	+14,500
26,285	26,285	+2,938	+14,500
	20,203	+2,930	
663,980	716,153	+26,541	+52,173
200 577	055 077	100,040	.05 500
229,577	255,077	+26,940	+25,500
12,047	14,508	+170	+2,461
1,150	1,200	+19	+50
242,774	270,785	+27,129	+28,011
27,171	43,589	+4,153	+16,418
260,327	260,327	+19,952	
1,988,290	2,128,630	+80,821	+140,340
115,376	128,837	-14,098	+13,461
11,433	39,399	+25,006	+27,966
37,306	40,306	+1,997	+3,000
2,060	2,060	-21	
7,086	7,086	+1,050	
173,261	217,688	+13,934	+44,427
625	625		
250	250		
142	142	252	
2,400	2,400		
		-158	
21,627	21,627	-11,911	
•			
0.400			
	8,186 ========	+2,008	
0,.100		+84.852	+184,767
	15,210 3,000 2,400 	15,210 15,210 3,000 3,000 2,400 2,400 21,627 21,627	15,210 15,210 -253 3,000 3,000 -4,000 2,400 2,4007,500 158 21,627 21,627 -11,911

·	ouncs in chousund				
}	FY 2008 Enacted	FY 2009 Request	This Bill	This Bill vs. Enacted	This Bil vs. Reques
DEPARTMENTAL OFFICES	•	. *			
Office of the Secretary					
Donartmontal direction	14.396	14,697	14 707	·. +401	+100
Departmental direction	31,001	31,752	14,797 32,021	+1,020	+100
Hearings and appeals	7,493	7,658	7,658	+165	
Central services	37,205	41,976	41,976	+4,771	
Bureau of Mines workers compensation/unemployment	637	. 623	623	-14	
Indian Arts and Crafts Board	1,171	1,177	1,177	+6	
Appraisal services	7,670	8,012	8,012 1,000	+342 +1,000	+1,000
	99,573				
Total, Office of the Secretary	99,573	105,895	107,264	+7,691	+1,369
Federal Subsistence Management Account (cancellation of balances)	'	-108	-108	-108	
Insular Affairs					
Assistance to Territories		•			
Ferritorial Assistance					
Office of Insular Affairs	8,344	8,433	8,850	+506	+417
Technical assistance	10,952	8,098	11,018	+66	+2,920
Maintenance assistance fund	2,241	2,241	2,241		
Brown tree snake Insular management controls	2,631 1,453	2,631 1,453	2,631 1,453		
Coral reef initiative	979	750	1,455	+21	+250
Water and wastewater projects	976	976	1,000	+24	+24
Subtotal, Territorial Assistance	27,576	24,582	28,193	+617	+3,611
merican Samoa Operations grants	22,523	22,752	22,752	+229	
lorthern Marianas Covenant grants	27,720	27,720	27,720	·.	
				+220	
Subtotal, discretionary(mandatory)	22,523 (27,720)	22,752 (27,720)	22,752 (27,720)	+229	
Total, Assistance to Territories	77,819	75,054	78,665	+846	+3,611
Compact of Free Association					
Compact of Free Association - Federal services	2,818	2,818	2,818		1
Mandatory payments - program grant assistance	2,000	2,000	2,000		
newetak support	492		500	. +8	+500
Total Compact of Free Association	E 240	4 040	E: 040		. 500
Total, Compact of Free Association	5,310	4,818	5,318	+8	+500
Total, Insular Affairs	83,129	79,872	83,983	+854	+4,111
Office of the Solicitor					•
egal services	44,351	45,938	45,938	+1,587	
General administration	12,864	14,966	14,966	+2,102	
thics	1,111	1,146	1,146	+35	
Total, Office of the Solicitor	58,326	62,050	62,050	+3,724	
Office of Inspector General	·		•		
Audit and investigations	35,172	35,755	36,773.	+1,601	+1,018
dministrative services and information management	8,705	9,068	9,180	+475	+112
Total, Office of Inspector General	43,877	44,823	45,953	+2,076	+1,130
Office of Special Trustee for American Indians				•	-
Federal Trust Programs	•		•		
Program operations, support, and improvements	177,331	179,485	179,485	+2,154	
(Office of Historical Accounting)xecutive direction	(55,504) 2,156	(56,445) 2,163	(56,445) 2,163	(+941) +7	
Total, Federal Trust programs	179,487	181,648	181,648	+2,161	
iviai, i euciai ii ust pivyi ams	119,401	101,040	101,040	. *2,101	

					1000
	FY 2008 Enacted	FY 2009 Request	This Bill	This Bill vs. Enacted	This Bill vs. Request
Indian Land Consolidation Program				••••••	
Indian land consolidation	9,844			-9,844	
Total, Office of Special Trustee for American					
Indians	189,331	181,648	181,648	-7,683 ·	
TOTAL, DEPARTMENTAL OFFICES	474,236	474,180	480,790	+6,554	+6,610
DEPARTMENT-WIDE PROGRAMS				; .	· · · · ·
Wildland Fire Management					
Fire Operations: Preparedness	276,483	277,718	281,767	+5,284	+4,049
Fire suppression operations		335,191	. 335,191	+45,386	
Subtotal, Fire Operations	566,288	612,909	616,958	+50,670	+4,049
Other Operations:	-		· .		•
Hazardous fuels reduction	199,628	202.792	203,053	+3.425	+261
Burned area rehabilitation		24,305	20,305	-3,902	-4,000
Fire facilities		6,137	6,137		. :::
Joint fire science	5,906	4,000	6,000	+94 +1,094	+2,000
Rural Tire assistance	. 5,906		7,000	+1,094	+7,000 ·
Subtotal, Other Operations	241,784	237,234	242,495	+711	+5,261
Emergency appropriations (P.L. 110-116, Div. B)				-171,000	
Emergency appropriations (P.L. 110-161, Title V)	78,000			-78,000	7.77
Emergency appropriations (P.L. 110-329)	135,000			-135,000	
Total, Wildland Fire Management	1,192,072	850.143	859,453	-332,619	+9.310
(Appropriations)	(808,072)	(850,143)	(859, 453)	(+51,381)	(+9,310)
(Emergency appropriations)	(384,000)			(-384,000)	
Payments in Lieu of Taxes			•	•	
Payments to local governments	228,901	195,000		-228,901	-195,000
Central Hazardous Materials Fund				•	
Central hazardous materials fund	9,799	10,148	10,148	+349	
Natural Resource Damage Assessment Fund	•				
	1 020	. 2.070	2 070	. 44	
Damage assessments	3,938 1,673	3,979 1,755	3,979 1,755	+41 +82	
Restoration support	591	604	604	+13	,
Total, Natural Resource Damage Assessment Fund	6,202	6,338	6,338	+136	
Working Capital Fund	-,				
Financial and Business Management System (FBMS)	40,092	73.435	73,435	+33,343	
r mancial and business hamagement system (rons)	40,032	13,433	=======================================	+33,343	*****
TOTAL, DEPARTMENT-WIDE PROGRAMS	1,477,066	1,135,064	949,374	-527,692	-185,690
(Appropriations)	(1,093,066)	(1,135,064)	(949, 374)	(-143,692)	(-185,690)
(Emergency appropriations)	(384,000)			(-384,000)	
TOTAL TITLE I DEDADTHELY OF THE INTERIOR		0 770 000		32222222222	
TOTAL, TITLE I, DEPARTMENT OF THE INTERIOR	10,377,211 (9,948,211)	9,772,282 (9,811,702)	10,136,131 (10,183,243)	-241,080 (+235,032)	+363,849 (+371,541)
Appropriations(Mandatory)	(59,850)	(59,850)	(59,850)	(+235,032)	(+3/1,541)
(Discretionary)	(9,888,361)	(9,751,852)	(10,123,393)	(+235,032)	(+371,541)
Emergency appropriations	(459,000)			(-459,000)	
Rescissions	(-30,000)	(-39,420)	(-47,112)	(-17,112)	(-7,692)

	FY 2008 Enacted	FY 2009 Request	This Bill	This Bill vs. Enacted	This Bill
TITLE II - ENVIRONMENTAL PROTECTION AGENCY					•
ENVIRONMENTAL PROTECTION AGENCY					• •
Science and Technology					,
•					
Air toxics and quality. (EISA/Renewable Fuels Rule)	96,858 	97,316 	106,316 (8,000)	+9,458 (+8,000)	+9,000 (+8,000)
Climate protection program	18,499	11,402	16,881	-1,618	+5,479
Enforcement	14,516	15,557	15,557	+1,041	
Homeland security. (Water Security Initiative). (Decontamination). (Laboratory preparedness & response). (Safe buildings).	54,465 (11,794) (20,754) (590) (1,965)	73,935 (22,637) (28,805) (500) (2,000)	64,430 (15,137) (26,800) (500) (2,000)	+9,965 (+3,343) (+6,046) (-90) (+35)	-9,505 (-7,500) (-2,005)
Indoor air	1,193	1,231	1,231	+38	
IT / Data management / Security	3,638	3,859	3,859	+221	
Operations and administration. (Rent). (Utilities). (Security).	71,497 (34,453) (18,105) (11,005)	74,884 (35,521) (18,547) (11,989)	73,884 (34,521) (18,547) (11,989)	+2,387 (+68) (+442) (+984)	-1,000 (-1,000)
Pesticide licensing	5,929	6,164	6,164	+235	
Research: Clean air(Research: Global change)	97,067 (18,127)	96,953 (16,365)	98,953 (18,365)	+1,886 (+238)	+2,000 (+2,000)
Research: Clean water	103,585	101,462	105,462	+1,877	+4,000
Research: Special priorities	5,316		5,450	+134	+5,450
Research: Human health and ecosystems	224,347 (11,545) (10,196) (9,683)	217,317 (14,863) (9,502) (8,887)	228,417 (14,863) (11,002) (9,887)	+4.070 (+3,318) (+806) (+204)	+11,100 (+1,500) (+1,000)
Research: Land protection	10,826	13,350	13,350	+2,524	
Research: Sustainability	23,372	19,970	19,970	-3,402	
Research: Pesticides and toxics	25,548	26,568	26,568	+1,020	***
Water: Human health protection	3,428	3,559	3,559	+131	
Budget amendment request (no Interior bill offset)		10,600			-10,600
Total, Science and Technology	760,084	774,127	790,051	. +29,967	+15,924
Environmental Programs and Management					
Air toxics and quality	186,928	192,951	193,951	+7,023	+1,000
Brownfields	23,447	22,732	23,218	-229	+486
Climate protection program	90,592 (48,063) (4,355) (3,435)	87,008 (44,221) (4,547) (5,000)	94,286 (50,000) (4,547) (6,500)	+3,694 (+1,937) (+192) (+3,065)	+7,278 (+5,779) (-5,000) (+6,500)
Compliance	127,043	132,723	128,860	+1,817	-3,863
Enforcement(Environmental justice)	196,159 (6,123)	200;550 (3,811)	207,838 (7,000)	+11,679 (+877)	+7,288 (+3,189)
Environmental protection / special priorities	13,437		17,450	+4,013	+17,450

	FY 2008 Enacted	FY 2009 Request	This Bill	This Bill vs. Enacted	This Bill vs. Request
Geographic programs:	20 565	20, 004	24 004	1426	+2 000
Chesapeake BayGreat Lakes	30,565 21,744	29,001 22,261	31,001 23,000	+436 · +1,256	+2,000 +739
San Franciso Bay	4,922		5,000	+78	+5,000
Puget Sound	19,685	1,000	20,000	+315	+19,000
Long Island Sound	4,909 5,678	467 4,578	3,000 4,578	-1,909 -1,100	+2,533
Lake Champlain	2,699	934	3,000	+301	+2,066
Lake Pontchartrain	960	. 978	978	+18	440
CARE(Community action for a renewed environment) Other geographic activities	3,385 3,179	2,448 3,289	2,000 3,289	-1,385 +110	-448
Regional administrators' geographic initiatives	1,000	4,844	,	-1,000	-4,844
Subtotal, Geographic programs	98,726	69,800	95,846	-2;880	+26,046
Homeland security	22,667	23,526	23,526	+859	
(Decontamination)	(3,437)	(3,511)	(3,511)	(+74)	
Indoor a1r	26,932	24,668	25,668	-1,264	+1,000
Information exchange / Outreach(Children and other sensitive populations:	122,753	119,868	125,909	+3,156	+6,041
Agency coordination) (Environmental education)	(5,997) (8,836)	(6,309)	(6,309) (9,000)	(+312) (+164)	(+9,000)
International programs(Mex1co Border)	18,412 (5,590)	18,624 (4,902)	19,312 (5,590)	+900	+688 (+688)
IT / Data management / Security	97,758	100,150	98,150	+392	-2,000
Legal/Science/Regulatory/Economic review	114,936	125,071	115,936	+1,000	-9,135
Operations and administration	462,371	492,509	481,009	+18,638	-11,500
(Rent)	(161,261)	(164,866)	(160,366)	(-895)	(-4,500)
(Utilities)(Security)	(8,082) (23,820)	(11,333) (25,676 <u>)</u>	(11,333) (25,676)	(+3,251) (+1,856)	
Pesticide licensing	118,369	116,366	116,366	-2,003	
Resource Conservation and Recovery Act (RCRA)	118,695	120,526	118,526	-169	-2,000
(E-manifest)		(2,000)			(-2,000)
Toxics risk review and prevention(Endocrine disruptors)	89,556 (8,555)	90,401 (5,847)	93,980 (8,560)	+4,424 (+5)	+3,579 (+2,713)
Underground storage tanks (LUST / UST)	11,577	12,256	12,256	+679	
Water: Ecosystems	·				
Great Lakes Legacy Act	34,356 26,533	35,000 17,239	37,000 26,607	+2,644 +74	+2,000 +9,368
Wetlands	21,158	22,223	22,223	+1,065	
Subtotal, Water: Ecosystems	82,047	74,462	85,830	+3,783	+11,368
Water: Human health protection	99,927	102,271	102,271	+2,344	•
Water quality protection	205,630	211,891	211,891	+6,261	
Total, Environmental Programs and Management	2,327,962	.2,338,353	2,392,079	+64,117	+53,726
Office of Inspector General			•		•
Audits, evaluations, and investigations	41,099	39,483	44,791	+3,692	+5,308
Buildings and Facilities					
Homeland security: Protection of EPA personnel					
and infrastructureOperations and administration	7,747 26,511	8,070 26,931	8,070 26,931	+323 +420	
Total, Buildings and Facilities	34,258	35,001	35,001	+743	
Hazardous Substance Superfund					
Air toxics and quality	2,209	2,414	2,414	+205	
Audits, evaluations, and investigations	11,486	7,164	9,975	-1,511	+2,811
Compliance	1,356	1,360	1,360	+4	

	FY 2008 Enacted	FY 2009 Request	This Bill	This Bill vs. Enacted	This Bill
•				•	•
Enforcement	188,000	. 185,789	188,889	+889	+3,100
(Environmental justice)(Superfund: Enforcement)	(745) (164,581)	(757) (163,678)	(757) (166,778)	(+12) (+2,197)	(+3,100)
(Superfund: Federal facilities enforcement)	(9,815)	(10, 225)	(10,225)	(+410)	(-5,100)
Homeland security	46,839	59,549	56,549	+9,710	-3,000
(Laboratory preparedness and response)	(5,965)	(9,589)	(9,589)	(+3,624)	-5,000
(Decontamination)	(10,539)	(10,818)	(10,818)	(+279)	
Information exchange / Outreach	1,557	1,433	1,433	-124	
IT / Data management / Security	16,843	17,673	17,673	+830	
Legal/Science/Regulatory/Economic review	1,430	1,477	1,477	+47	·
Operations and administration	130,320	135,536	134,536	+4,216	-1,000
(Rent)	(45,809)	(45,353)	(44,353)	(-1,456)	(-1,000)
(Utilities)	(2,428)	(3,042)	(3,042)	(+614)	
(Security)	(6,235)	(6,524)	(6,524)	(+289)	
Research: Human health and ecosystems	3,917	3,325	3,325	-592	
Research: Land protection	19,684	21,021	21,021	. +1,337	
Research: Sustainability	96			-96	
Superfund cleanup	406 555	400 000	400 277		
Superfund: Emergency response and removal Superfund: EPA emergency preparedness	189,696 9,101	193,853 9,504	193,853 9,504	+4,157 +403	·
Superfund: Federal facilities	31,247	31,440	31.440	+193	
Superfund: Rémedial	593,745	586,120	605,000	+11,255	+18,880
Superfund: Support to other Federal agencies	6,472	6,575	6,575	+103	
Subtotal, Superfund cleanup	830,261	827,492	846,372	+16,111	+18,880
Budget amendment request (no Interior bill offset)		24,165			-24,165
Total, Hazardous Substance Superfund	1,253,998	1,288,398	1,285,024	+31,026	-3,374
(Superfund transfer to Inspector General) (Superfund transfer to Science and Technology)	(-11,486) (-25,718)	(-7,164) (-26,417)	(-9,975) (-26,417)	(+1,511) (-699)	(-2,811)
Leaking Underground Storage Tank Trust Fund (LUST)					
			7.0		
Compliance IT / Data management / Security	689 174	753 162	753 162	+64 -12	
Operations and administration	2,018	2,201	2,201	+183	
(Rent)	(685)	(696)	(696)	(+11)	
Research: Land protection	602	413	413	-189	
Underground storage tanks (LUST / UST)	102,333	89,055	109,048	+6,715	+19,993
(LUST/UST)(LUST Cooperative agreements)	(10,580) (61,237)	(10,548) (58,207)	(10,548) (63,000)	(-32) (+1,763)	(+4,793)
(Energy Policy Act grants)	(30,516)	(20,300)	(35,500)	(+4,984)	(+15,200)
(<u></u>				(-1,001)	
Total, Leaking Underground Storage Tank Trust Fund	105,816	92,584	112,577	+6,761	+19,993
0il Spill Response	•				
Compliance	287	303	303	+16	
Enforcement	2,020	2,233	2,233	+213	
IT / Data management / Security	33	24	24	-9	
OilOperations and administration	13,354 487	13,927 496	13,927 496	+573 +9	
(Rent)	(431)	(438)	(438)	(+7)	
Research: Land protection	. `875´.	`704 [′]	`704´	-171	
Total, Oil Spill Response	17,056	17,687	17,687	+631	
State and Tribal Assistance Grants (STAG)					
Clean water state revolving fund (SRF)	689,080	555,000	689,080		+134,080
Drinking water state revolving fund (SRF)	829,029	842,167	829,029		-13,138
STAG infrastructure grants	132,895		145,000	+12,105	+145,000
Alaska Native villages	. 24,610	15,500	18,500	-6,110	+3,000
Brownfields projects	93,518	93,558	97,000	+3,482	+3,442
Diesel emissions grants (Energy Policy Act) CA emission reduction project grants	49,220 9,844	49,220	60,000 15,000	+10,780 +5,156	+10,780 +15,000
Mexico border	19,688	10,000	20,000	+312	+10,000
Subtotal, Infrastructure Assistance Grants	1,847,884	1,565,445	1,873,609	+25,725	+308,164
		•	•	•	•

	FY 2008 Enacted	FY 2009 Request	This Bill	This Bill vs. Enacted	This Bill vs. Request
·					
Categorical grants Beaches protection	9,746	9,900	9,900	+154	
Brownfields	48,723	49,495	49,495	+772	
Environmental information	9,844	11,000	10,000	+156	-1,000
Hazardous waste financial assistance	101,734	103,346	101,346	-388	-2,000
Homeland security	4,873	4,950	4,950	+77	
Lead	13,352	13,564	13,564	+212	
Local government climate change grants			10,000	+10,000	+10,000
Nonpoint source (Sec. 319)	200,857	184,540	200,857	+292	+16,317
Pesticides program implementation	18,419 12,768	18,711 12,970	18,711 12,970	+292	
Pollution control (Sec. 106)	218,206	221,664	218,495	+289	-3,169
(Water quality monitoring)	(18,211)	(18,500)	(18,500)	(+289)	
Pollution prevention	4,863	4,940	4,940	+77	
Public water system supervision	97,554	99,100	99,100	+1,546	
Radon	7,948	8,074	8,074	+126	
Sector program	1,209	1,828	1,828	+619	
State and local air quality management	216,825	185,580	224,080	+7,255	+38,500
Targeted watersheds/green infrastructure Toxics substances compliance	9,844 5,019	5.099	5,099	-9,844 +80	
Tribal air quality management	10,769	13,300	13,300	+2,531	
Tribal general assistance program	56,037	57,925	57,925	+1,888	
Underground injection control (UIC)	10,721	10,891	10,891	+170	
Underground storage tanks	2,461	2,500	2,500	+39	
Wastewater operator training				555	
Wetlands program development	16,567	16,830	16,830	+263	
Subtotal, Categorical grants	1,078,339	1,036,207	1,094,855	+16,516	+58,648
Total, State and Tribal Assistance Grants	2,926,223	2,601,652	2,968,464	+42,241	+366,812
•		-10,000 =======		-5,000	
TOTAL, TITLE II, ENVIRONMENTAL PROTECTION AGENCY	7,461,496	7,177,285	7,635,674	+174,178	+458,389
Appropriations	(7,466,496)	(7,187,285)	(7,645,674)	(+179,178)	(+458,389)
Rescissions	(-5,000)	(-10,000)	(-10,000)	(-5,000)	
		•			
TITLE III - RELATED AGENCIES					
DEPARTMENT OF AGRICULTURE			•	•	
FOREST SERVICE					
Forest and Rangeland Research		•			
Forest inventory and analysis	60,372	62,300	60,770	+398	-1,530
Research and development programs	225,554	200,700	235,610	+10,056	+34,910
(Global Climate Change Science)	(21,857)	(19,396)	(26,857)	(+5,000)	(+7,461)
Total Forest and rengeland research	285,926	262 000	206 200	+10,454	T33 300
Total, Forest and rangeland research	205,920	263,000	296,380	+10,454	+33,380
State and Private Forestry					
Forest Health Management	54 440	45 000			.0.440
Federal lands forest health management	54,110	45,000	54,110 46,292	+1 750	+9,110 +36,202
Cooperative lands forest health management	44,542	10,000	46,292	+1,750	+36,292
Subtotal, Forest Health Management	98,652	. 55,000	100,402	+1,750	+45,402
	•		,		
Cooperative Fire Protection					•
State fire assistance	32,605	25,000	35,000	+2,395	+10,000
Volunteer fire assistance	5,906	5,000	6,000	+94	+1,000
Subtotal, Cooperative Fire Protection	38,511	30,000	41,000	+2,489	+11,000
,		ŕ	. ,		,
Cooperative Forestry			•		
Forest stewardship	29,532	5,000	27,000	-2,532	+22,000
Forest Legacy	52,317	12,500	. 57,445	+5,128	+44,945
Use of prior year balances			-8,000	-8,000	-8,000
Subtotal, Forest Legacy	52,317	12,500	49,445	-2,872	+36,945
•	. 07 001	5 000	00 5		
Urban and Community Forestry	27,691	5,000	29,541	+1,850	+24,541
Economic action programs	4;206 4,516		4,973 5,000	+767 +484	+4,973 +5,000
Forest resource information and analysis	4,010		3,000	7707	
Subtotal, Cooperative Forestry	118,262	22,500	115,959	-2,303	+93,459
International program	7,383	2,000	8,500	+1,117	+6,500
· - ·					
Total, State and Private Forestry	262,808	109,500	265,861	+3,053	+156,361

(and				•	
	FY 2008 Enacted	FY 2009 Request	This Bill	This Bill	This Bill
National Forest System					•
Land management planning	48,833 166,580	52,607 146,462	48,833 167,580	+1,000	-3,774 +21,118
Recreation, heritage and wilderness	262,635	237,000	277,635	+15,000	+40,835
Wildlife and fish habitat management	132,385	117,633	139,385	+7,000	+21,752
Grazing management Forest products	48,163 322,503	47,025 322,666	50,000 332,666	+1,837 +10,163	+2,975 +10,000
Vegetation and watershed management	177,437	165,309	180,437	+3,000	+15,128
Minerals and geology management	84,143	70,835	85,470	+1,327	+14,835
Law enforcement operations	91,299 131,910	75,000 115,000	· 93,299 135,500	+2,000 +3,590	+18,299 +20,500
Valles Caldera National Preserve	3,691		4,000	+309	+4,000
Rescission			-5,000	-5,000	-5,000
Total, National Forest System	1,469,579	1,349,537	1,509,805	+40,226	+180,288
(Sec. 415 Rescission of unobligated balances)		(-5,000)			(+5,000)
Capital Improvement and Maintenance					
Facilities		70.00	76.051		
Maintenance Construction	63,307 58,448	70,851 48,796	70,851 55,602	+7,544 -2,846	+6,808
Subtotal, Facilities	121,755	119,647	126,453	+4,698	+6,806
Roads Maintenance	134.406	117,345	162,500	+28,094	+45,155
Construction	93,518	109,655	66,325	-27,193	-43,330
Subtotal Roads	227,924	227,000	228,825	+901	±1 925
Subtotal, Roads	. 221,524	227,000	220,023	+901	+1,825
Trails Maintenance	45 400	. 24 456	40, 400	.4.000	
Construction.	. 45,100 31,265	34,156 15,885	49,100 31,915	+4,000 +650	+14,944 +16,030
Subtotal, Trails	76,365	50,041	81,015	+4,650	+30,974
Deferred Maintenance	8,958	9,100	9,100	+142	
Legacy road remediation	39,766		50,000	+10,234	+50,000
Subtotal, Capital improvement and maintenance	474,768	405,788	495,393	+20,625	+89,605
Excess purchaser elect road funds	-25,000			+25,000	
Deferral of road and trail fund payment	-15,000		-13,000	+2,000	-13,000
Emergency appropriations (P.L. 110-329)	30,000			-30,000	
Total, Capital improvement and maintenance	464,768	405,788	482,393	+17,625	+76,605
Land Acquisition					
Forest Service					
Acquisitions	29,522		39,275	+9,753	+39,275
Acquisition management	9,844	5,000	8,000 1,000	-1,844 +16	+3,000 +1,000
Critical inholdings/wilderness protection	1,477		1,500	+23	+1,500
Total, Land Acquisition	41,827	5,000	49,775	+7,948	+44,775
Acquisition of lands for national forests,					+ 1
special acts	1,037	1,050	1,050	+13	
Acquisition of lands to complete land exchanges	227	250	250	+23	
Range betterment fund	3,750	3,600	3,600	-150	
research tanagement of national forest lands for subsistence	55	50	50	-5	•
uses	4,974		5,000	+26	+5,000
Wildland Fire Management	. •				
Fire Operațions:					
PreparednessFire suppression operations	665,819 845,620	588,375 993,947	675,000 993,947	+9,181 +148,327	+86,625
Subtotal, Fire Operations	1,511,439	1,582,322	1,668,947	+157,508	+86,625
	. , ,	.,	.,,	,	,

	FY 2008 Enacted	FY 2009 Request	This Bill	This Bill vs. Enacted	This Bill vs. Request
Other Operations: Hazardous fuels		297,000	328,086	+18,000	+31,086
Rehabilitation Fire plan research and development		22.000	11,500 23,917	+672 +398	+11,500 +1,917
Joint fire sciences program		8,000	8,000	+125	T1,917
Forest health management (federal lands)	14,030	14,252	17,252	+3,222	+3,000
Forest health management (co-op lands)		10,014	9,928	+70	-86
State fire assistance Volunteer fire assistance		35,004 8,000	55,000 9,000	+7,033 +1,125	+19,996 +1,000
Subtotal, Other Operations		394,270	462,683	+30,645	+68,413
Emergency appropriations (P.L. 110-116, Div. B) Emergency appropriations (P.L. 110-161, Title V)				-329,0 00 -22 2 ,000	-
Emergency appropriations (P.L. 110-329)				-775,000°	
Total, Wildland Fire Management	3,269,477	1,976,592	2,131,630	-1,137,847	+155,038
(Appropriations)		(1,976,592)	(2,131,630)	(+188, 153)	(+155,038)
(Emergency appropriations)	(1,326,000)			(-1,326,000)	3,
Total, Forest Service without Wildland Fire Mgmt		2,137,775	2,614,164	+79,213	+476,389
TOTAL, FOREST SERVICE		4,114,367	4,745,794	-1;058,634	+631,427
(Appropriations)(Emergency appropriations)		(4,114,367)	(4,750,794)	(+302,366) (-1.356,000)	(+636,427)
(4.10, 30.10) - 444. 144. 144. 144. 144. 144. 144. 14			==========	==========	========
DEPARTMENT OF HEALTH AND HUMAN SERVICES					
	٠.			•	
INDIAN HEALTH SERVICE				•	
Indian Health Services					
Clinical Services		·			
IHS and tribal health delivery Hospital and health clinic programs	1,484,016	1,521,934	1,597,777	+113,761	+75,843
(Indian Healthcare Improvement Fund)		(10,000)	(15,000)	(+1,218)	(+5,000)
(Domestic Violence Prevention Initiative)			(7,500)	(+7,500)	(+7,500)
(Health Information Technology) Dental health program	133,637	137,944	(2,500)	(+2,500)	(+2,500)
Mental health program		65,824	141,936 67,748	+8,299 +4,217	+3,992 +1,924
Alcohol and substance abuse program		161,988	183,769	+10,526	+21,781
(Methamphetamine treatment and prevention)		500 404	(16,391)	(+2,609)	(+16,391)
Contract care	579,334 (26,579)	588,161 (25,000)	634,477 (31,000)	+55,143 (+4,421)	+46,316 (+6,000)
Subtotal, Clinical Services	2,433,761	2,475,851	2,625,707	+191,946	+149,856
	2,400,701	2,470,001	2,025,707	.131,840	.143,630
Preventive Health Public health nursing	55,939	58,307	59,885	+3,946	+1,578
Health education		15,229	15,723	+732	+494
Community health representatives program	54,925	55,795	57,796	+2,871	+2,001
Immunization (Alaska)	1,733	1,760	1,823	+90	+63
Subtotal, Preventive Health	127,588	131,091	135,227	+7,639	+4,136
Urban health program	34,547		36,189	+1,642	+36,189
Indian health professions	36,291	21,866	37,500	+1,209	+15,634
Tribal management	2,490 63,624	2,529 62,632	2,586 65,345	+96 +1,721	+57 +2,713
Self-governance	5,836	5,928	6,004	+168	+76
Contract support costs		271,636	282,398	+15,000	+10,762
Total, Indian Health Services	2,971,535	2,971,533	3,190,956	+219,421	+219,423
(Non-contract services)		(2,383,372)	(2,556,479)	(+164,278)	(+173,107)
(Contract care)	(579,334)	(588,161)	(634,477)	(+55,143)	(+46,316)
Indian Health Facilities	,				
Maintenance and improvement	52.889	52,889	53,915	+1,026	+1,026
Sanitation facilities		94,253	95,857	+1,604	+1,604
Construction facilities	36,584	15,800	40,000	+3,416	+24,200
Facilities and environmental health support	169,638	169,105	178,329	+8,691 +78 5	+9,224 +785
Equipment	21,282	21,282	22,067	T/00	7/00
Total, Indian Health Facilities		353,329	390 ⁻ ,168	+15,522	+36,839
TOTAL, INDIAN HEALTH SERVICE	3,346,181	3,324,862	3,581,124	+234,943 =========	+256,262
					*

(.	,				
	FY 2008 Enacted	FY 2009 Request	This Bill	This Bill vs. Enacted	This Bill
NATIONAL INSTITUTES OF HEALTH					
National Institute of Environmental Health Sciences	77,546	77,546	78,074	+528	+528
AGENCY FOR TOXIC SUBSTANCES AND DISEASE REGISTRY	,	,	,.,		
oxic substances and environmental public health	74,039	72,882	74,039		+1 . 157
		=======================================		=======================================	
TOTAL, DEPARTMENT OF HEALTH AND HUMAN SERVICES	3,497,766	3,475,290	3,733,237	+235,471	+257,947
OTHER RELATED AGENCIES					
EXECUTIVE OFFICE OF THE PRESIDENT					
Council on Environmental Quality and Office of Environmental Quality	2,661	2,703	2,703	+42	
CHEMICAL SAFETY AND HAZARD INVESTIGATION BOARD					•
Calaries and expenses(Transfer to EPA, IG)	9,263	9,499	10,199 (300)	+936 (+300)	+700 (+300)
OFFICE OF NAVAJO AND HOPI INDIAN RELOCATION		4			
alaries and expenses	8,860	7,530	7,530	-1,330	
INSTITUTE OF AMERICAN INDIAN AND ALASKA NATIVE CULTURE AND ARTS DEVELOPMENT					
ayment to the Institute	7,183	7,900	7,900	+717	
SMITHSONIAN INSTITUTION					
Salaries and Expenses					
useums and Research Institutesrogram Support and Outreach:	227,995	224,052	234,052	+6,057	+10,000
Outreach	9,539 2,106	9,720 2,161	9,720 2,161	+181 +55	
Institution-wide programs	6,839	7,839	7,839	+1,000	
Office of Exhibits Central	2,793 3,822	2,872 3,822	2,872 3,822	+79	
Museum Support Center		1,800	1,800	+42	
Smithsonian Institution Archives	1,899	1,968	1,968	+69	
Smithsonian Institution Libraries	9,413	9,624	9,624	+211	
Subtotal, Program Support and Outreach	38,169	39,806	39,806	+1,637	
dministration	65,509	69,229	69,229	+3,720	
acilities Services: Facilities maintenance	51,419	69,146	67,646	+16,227	-1.500
Facilities operations, security and support	177,290	183,745	180,245	+2,955	-3,500
Subtotal, Facilities Services	228,709	252,891	247,891	+19,182	-5,000
nspector GeneralUnallocated reductions	2,052	2,422	2,422	+370	
Total, Salaries and Expenses	562,434	588,400	593,400	+30,966	+5,000
Facilities Capital	•				
evitalizationacilities planning and design	90,900 14,529	104,500 23,500	104,500 18,500	+13,600 +3,971	-5,000
Total, Facilities capital	105,429	128,000	123,000	+17,571	-5,000
Legacy Fund			•		
egacy Fund			15,000	+234	+15,000
	=======================================	=======================================		==========	

· · · · · · · · · · · · · · · · · · ·	FY 2008 Enacted	FY 2009 Request	This Bill	This Bill vs. Enacted	This Bill
NATIONAL GALLERY OF ART					• .
Salaries and Expenses		•	•		
Care and utilization of art collections Operation and maintenance of buildings and grounds Protection of buildings, grounds and contents General administration	20,482	32,544 27,531 22,116 19,550	34,734 28,643 22,252 19,759	+1,194 +1,435 +1,770 +859	+2,190 +1,112 +136 +209
Total, Salaries and Expenses	100,130	101,741	105,388	+5,258	+3,647
Repair, Restoration and Renovation of Buildings			•		
Base program	17,736		17,368	-368	+1,109
TOTAL, NATIONAL GALLERY OF ART		118,000	122,756	+4,890	+4,756 =======
JOHN F. KENNEDY CENTER FOR THE PERFORMING ARTS					
Operations and maintenance	22,789	21,300 12,000	21,300 15,064	+1,415 -7,725	+3,064
TOTAL, JOHN F. KENNEDY CENTER FOR THE PERFORMING ARTS		33,300	36,364 ========	-6,310	+3,064
WOODROW WILSON INTERNATIONAL CENTER FOR SCHOLARS					•
Salaries and expenses	9,844	8,857	10,000	+156	+1,143
NATIONAL FOUNDATION ON THE ARTS AND THE HUMANITIES		•	*		
National Endowment for the Arts				•	
Grants and Administration				•	
Grants Direct grants	49,220 9,253 13,289	39,232 8,458 13,289	54,100 9,800 13,300	+4,880 +547 +11	+14,868 +1,342 +11
State partnerships State and regional Underserved set-aside		31,994 8,659	42,000 9,000	+2,624 +534	+10,006 +341
Subtotal, State partnerships	47,842	40,653	51,000	+3,158	+10,347
Subtotal, Grants	119,604	101,632	128,200	+8,596	+26,568
Program support		1,700 25,080	1,750 25,050	+77 +1,621	+50 -30
Total, Arts	144,706	128,412	155,000	+10,294	+26,588
National Endowment for the Humanities					
Grants and Administration					
Grants Federal/State partnership Preservation and access Public programs Research programs Education programs Program development We The People Initiative grants Digital Humanities Initiatives	31,712 18,380 12,709 13,003 12,601 356 15,001 1,969	31,712 13,861 12,709 13,003 12,601 356 20,000 2,000	35,000 16,000 14,500 14,500 400 15,800 4,000	+3,288 -2,380 +1,791 +1,497 +1,899 +44 +799	+3,288 +2,139 +1,791 +1,497 +1,899 +44 -4,200 +2,000
Subtotal, Grants	105,731	106,242	114,700	+8,969	+8,458
Administration	24,692	26,000	26,000	+1,308	
Total, Grants and Administration	130,423	132,242	140,700	+10,277	+8,458

	EV 2000	EV 2000	The	Th. 4 - D411	This Dill
	FY 2008 Enacted	FY 2009 Request	This Bill	This Bill vs. Enacted	This Bill vs. Request
Matching Grants					
Treasury funds		5,031 7,082	5,000 9,300	+47 -31	-31 +2,218
Total, Matching Grants	14,284	. 12,113	14,300	+16	+2,187
Total, Humanities	144,707	144,355	155,000	+10,293	+10,645
TOTAL, NATIONAL FOUNDATION ON THE ARTS AND THE HUMANITIES	- ,	272,767	310,000	+20,587	+37,233
COMMISSION OF FINE ARTS					
Salaries and expenses	2,.059	2,234	2,234	+175	
NATIONAL CAPITAL ARTS AND CULTURAL AFFAIRS				*	
Grants	8,367		9,500	+1,133	+9,500
ADVISORY COUNCIL ON HISTORIC PRESERVATION		•			
Salaries and expenses	5,265	5,498	5,498	+233	
NATIONAL CAPITAL PLANNING COMMISSION					
Salaries and expenses	8,136	8,328	8,328	+192	
UNITED STATES HOLOCAUST MEMORIAL MUSEUM					•
Holocaust Memorial Museum	44,786	46,839	47, 260	+2,474	+421
PRESIDIO TRUST				•	
Operations	22,051	17,450	17,450	-4,601	
WHITE HOUSE COMMISSION ON THE NATIONAL MOMENT OF REMEMBRANCE	•				
Operations	197			-197	•••
DWIGHT D. EISENHOWER MEMORIAL COMMISSION					
Salaries and expenses (amendment)		3,000 16,000	2,000	, +31 	-1,000 -16,000
Total, DWIGHT D. EISENHOWER MEMORIAL COMMISSION.	1,969	19,000	2,000	+31	-17,000
TOTAL, TITLE III, RELATED AGENCIES Appropriations	10,565,417 (9,209,417) (9,209,417) (1,356,000)	8,865,962	9,810,153 (9,815,153) (9,815,153)	-755,264 (+605,736) (+605,736) (-1,356,000)	+944,191 (+949,191) (+949,191)
TITLE IV - GENERAL PROVISIONS				•	
Forest Svc prior-year balances (rescission)	900 1,000 7,875 2,953	-5,000 	1,000 8,000	+100 -1,000 +125 -2,953	+5,000 +1,000 +8,000
TOTAL, TITLE IV, GENERAL PROVISIONS	12,728	-5,000	9,000	-3,728	+14,000
GRAND TOTAL	28,416,852	25,810,529 25,864,949 -54,420	27,590,958 27,653,070 -62,112	-825,894 +1,016,218 -1,815,000 -27,112	+1,780,429 +1,788,121 -7,692
Discretionary total	26,555,000	25,798,679	27,579,108	+1,024,108	+1,780,429