President's Budget Omits Major Costs

The President's Budget Understates the True Costs of His Policies

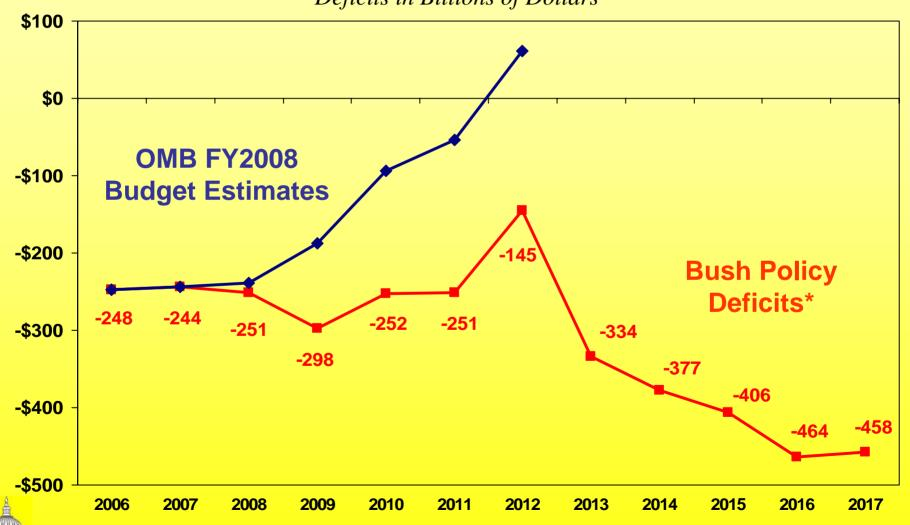
Omitted Costs

- Likely War Costs
- Fix the Alternative Minimum Tax
- Realistic Revenue Growth



Bush Policy Deficit Shows That The Budget Never Reaches Balance

Deficits in Billions of Dollars

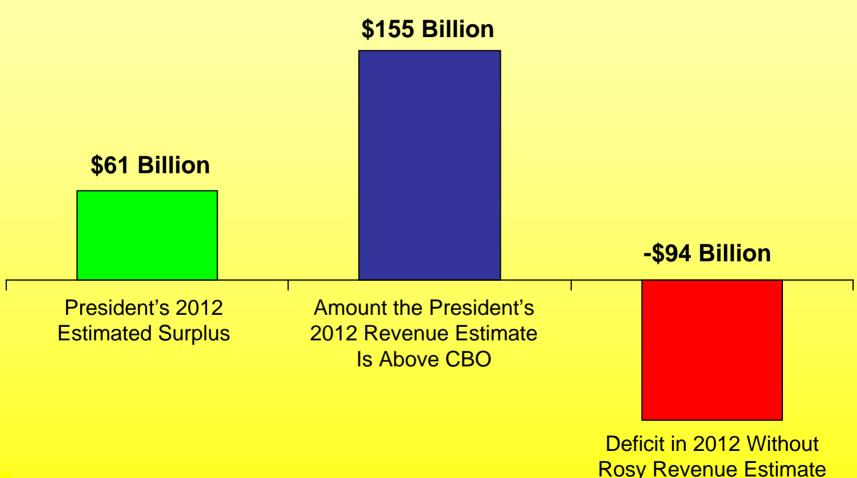


* Bush Policy Deficits include omitted costs

Source: OMB & CBO

Bush Budget in Deficit in 2012

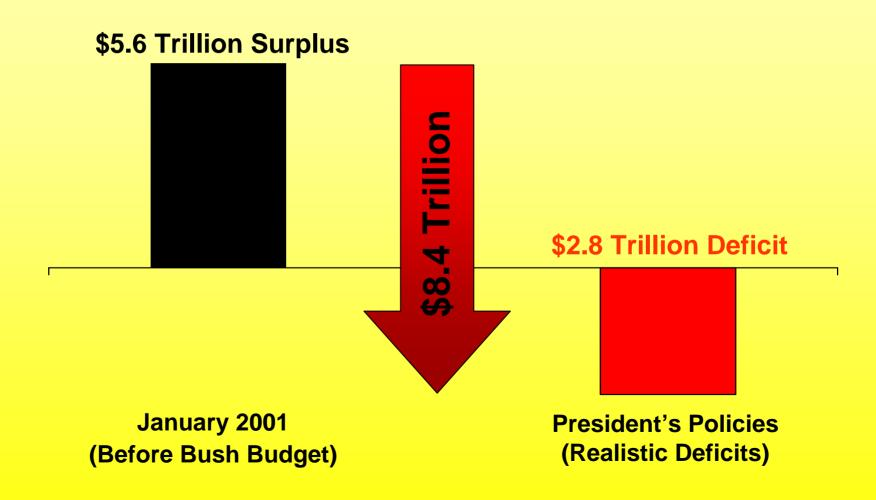
Without Rosy Revenue Assumptions, Bush Budget Never Reaches Balance





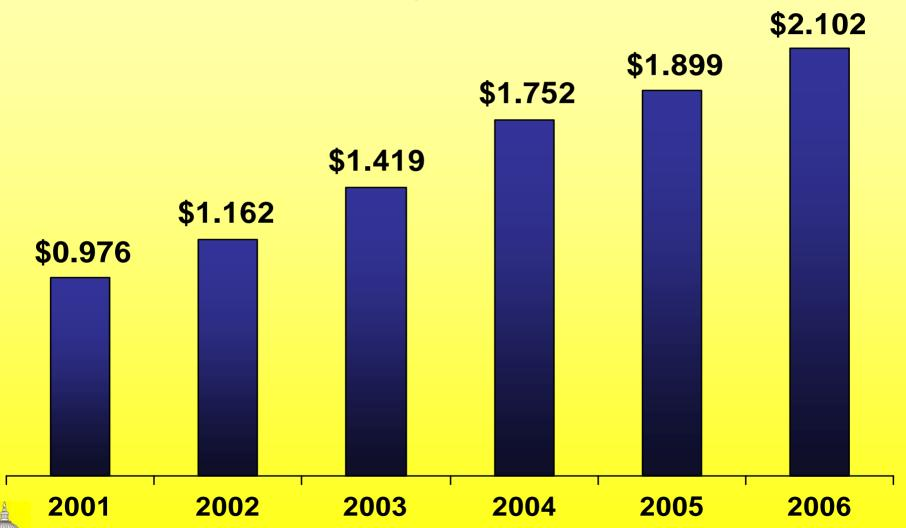
Surplus Declines \$8.4 Trillion Under President's Policies

Total Surplus/Deficit 2002-2011



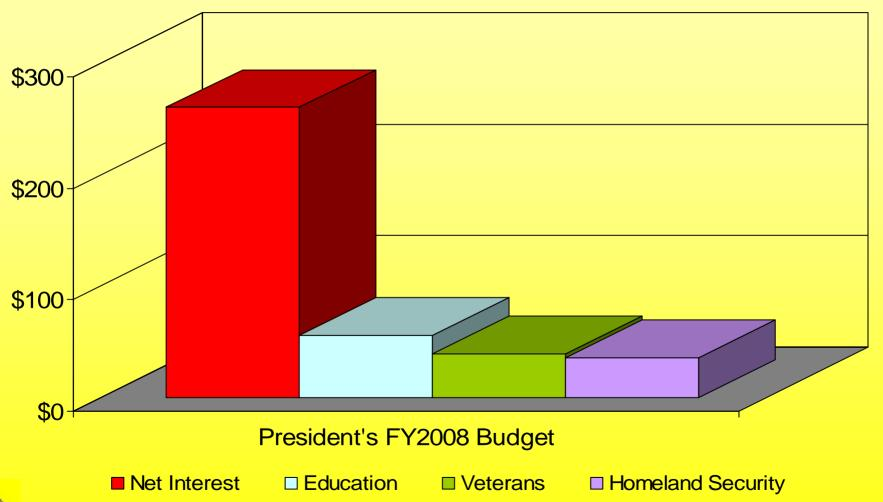
Amount of Foreign-Held Debt More Than Doubles Under Bush Administration

Trillions of Nominal Dollars



Interest Payments on Debt Dwarf Other Priorities

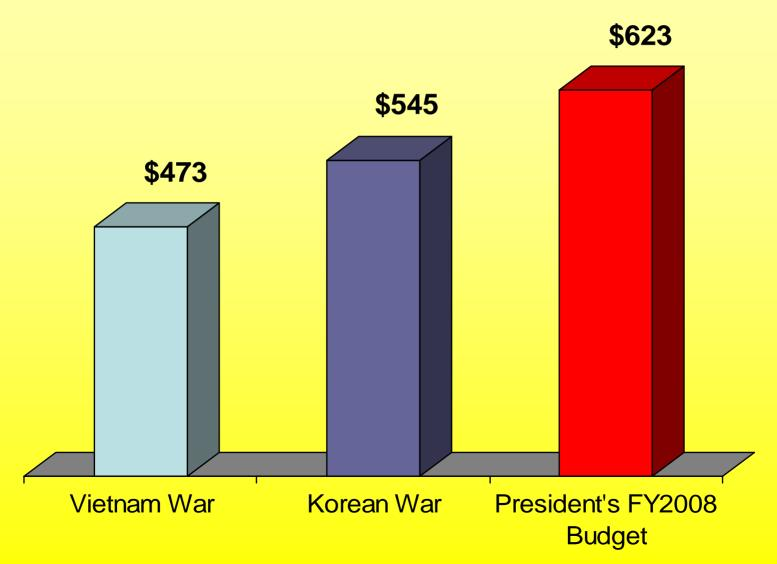
2008 Budget Authority in Billions





2008 Budget Includes More Money for Defense Than at the Height of the Vietnam and Korean Wars

Billions of Constant 2007 Dollars





Statutory Debt						
Debt When Bush Took Office	\$5.7 Trillion					
Debt Today	\$8.7 Trillion					
Debt Added So Far	\$3.0 Trillion					
Debt Projected At The End of Bush Presidency	\$9.5 Trillion					
Total Bush Increases To The Debt	\$3.9 Trillion					

Deficits Without Social Security Surplus								
On-Budget Deficit, 2007	\$427 Billion							
On-Budget Deficit, 2008	\$451 Billion							

Cost of Debt Service							
Net Interest, 2002	\$171 Billion						
Net Interest, 2008	\$261 Billion						



The President's 2008 Budget													
Billions of Dollars	2007	2008	2009	2010	<u>2011</u>	2012	2013	2014	<u>2015</u>	<u>2016</u>	2017	Total 2008-2017	<u>Total</u> 2013-2017
CBO Baseline	-172	-98	-116	-137	-12	170	159	185	208	192	249	800	
Remove Repeating Supplemental		43	65	78	86	92	98	104	111	118	125	920	
CBO Baseline w/o repeating supp	-172	-55	-51	-59	73	262	257	289	319	309	374	1720	
The President's Budget	-244	-239	-187	-94	-54	61							
Omitted Items and the Second Five Year	rs												
Tax Policies*							-269	-273	-273	-267	-259		-1342
Entitlement Programs							31	35	41	48	55		210
Defense Appropriations							-50	-50	-50	-51	-53		-254
Non-Defense Appropriations							34	36	37	38	39		184
Social Security Reform							-67	-109	-130	-142	-160		-608
Repair AMT**		-11	-70	-69	-80	-93	-106	-120	-135	-151	-168	-1004	 -681
Ongoing Military Operations**			-39	-79	-100	-87	-69	-59	-58	-56	-57	-603	-299
Subtotal of Omitted Items		-11	-108	-148	-180	-179	-495	-541	-569	-582	-604	-3417	-2790
Debt Service		-0	-3	-9	-17	-27	-96	-125	-157	-191	-228	-852	-796
Total Changes		-11	-111	-157	-198	-206	-591	-666	-725	-773	-831	-4270	-3586
Resulting Deficits	-244	-251	-298	-252	-251	-145	-334	-377	-406	-464	-458	-3235	-2038

^{*} Includes outlay effects

Baseline estimates assume tax cuts expire as written in law and 2007 emergency supplemental funding repeats every year and grows with inflation

^{**} CBO estimates of policy adjusted for what is already included in President's Budget.

negative items make deficits worse

Debt Service costs based on CBO's January estimates