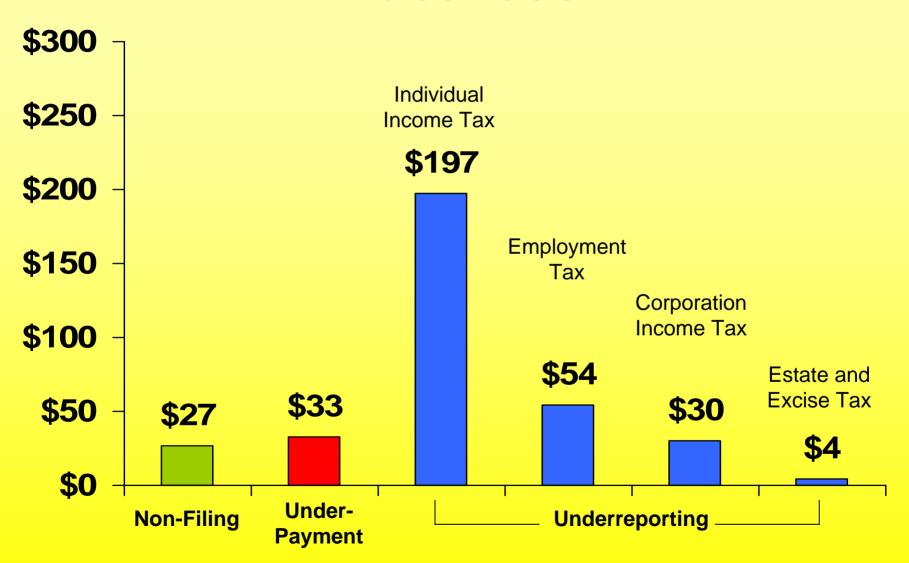
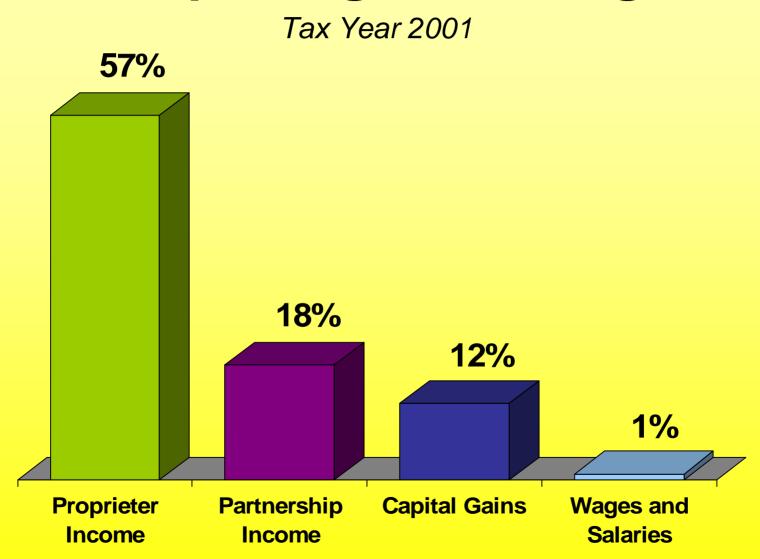
Tax Year 2001 Federal Tax Gap

Billions of Dollars

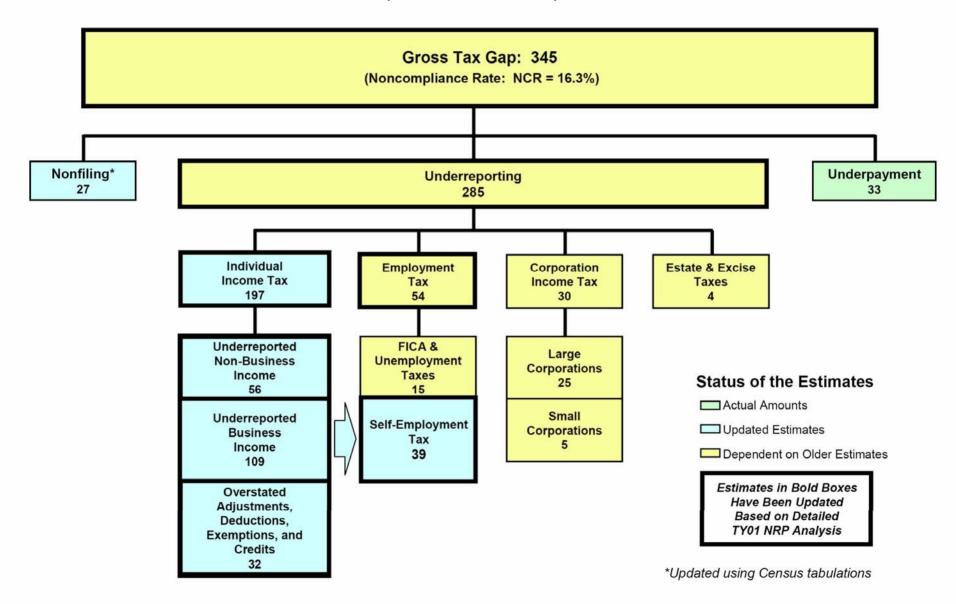


Selected Individual Income Tax Net Misreporting Percentages



Tax Year 2001 FEDERAL TAX GAP

(in Billions of Dollars)



Individual Income Tax Underreporting Gap Estimates, Tax Year 2001

Type of Income or Offset	Tax Gap (\$B)	NMP †
Total Underreporting Gap	197	18%
Underreported Income	166	11%
Non-Business Income	56	4%
Wages, salaries, tips	10	1%
Interest income	2	4%
Dividend income	1	4%
State income tax refunds	1	12%
Alimony income	*	7%
Pensions & annuities	4	4%
Unemployment Compensation	*	11%
Social Security benefits	1	6%
Capital gains	11	12%
Form 4797 income	3	64%
Other income	23	64%
Business Income	109	43%
Nonfarm proprietor income	68	57%
Farm income	6	72%
Rents & royalties	13	51%
Partnership, S-Corp, Estate &	22	18%
Trust, etc.		
Overreported Offsets to Income	15	4%
Adjustments	-3	-21%
SE Tax deduction	-4	-51%
All other adjustments	1	6%
Deductions	14	5%
Exemptions	4	5%
Credits	17	26%
Net Math Errors (non-EITC)	*	

[†] NMP = Net Misreporting Percentage

^{*} Less than \$0.5 billion.