

Financial Aid: Access for Whom?

Dr. Sandy Baum
The College Board

Congressional Black Caucus
July 2007

connect to college success™ www.collegeboard.com

Who Relies on Financial Aid?

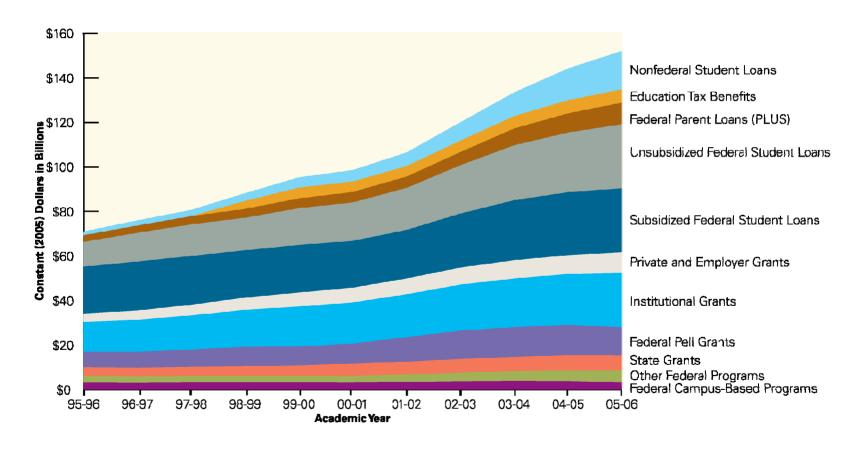
- Forms of financial aid have changed considerably over time.
- Loans and tax benefits are increasingly important.
- Greater portions of student aid are going to middle- and upperincome students.

- Most financial aid is still need-based and low- and moderateincome students are the primary beneficiaries.
- African-American students rely on student aid more than other students do.

CollegeBoard connect to college success

Ten-Year Trend in Funds Used to Finance Postsecondary Education Expenses

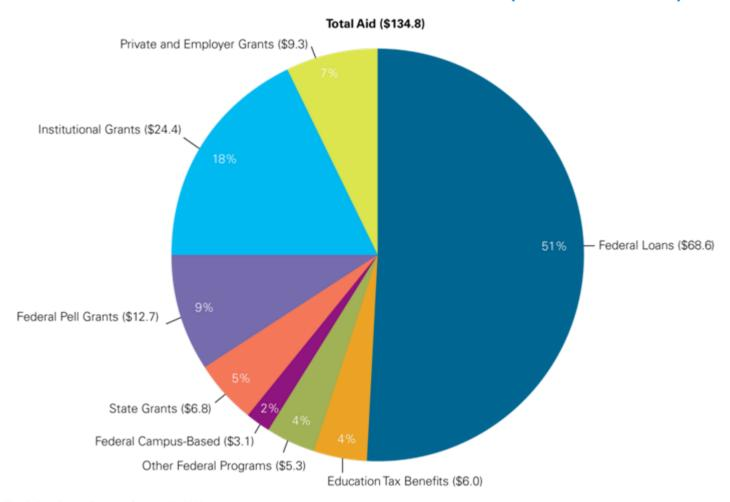
1995-96 to 2005-06



Source: The College Board, Trends in Student Aid, 2006



Estimated Student Aid by Source for Academic Year 2005-06 in Current Dollars (in Billions)









Pell Grants

 About a quarter of all undergraduates receive Pell Grants.

 About 40 % of African-American students receive Pell Grants.

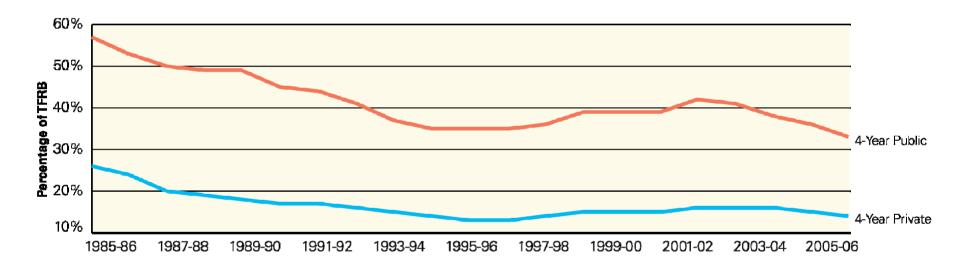
• About 12% of undergraduates are African-American.

About 21% of Pell Grant recipients are African-American.



Maximum Pell As a Percentage of Published Tuition, Fee, Room, and Board (TFRB) Charges at Public and Private Four-Year Colleges and Universities

1985-86 to 2005-06

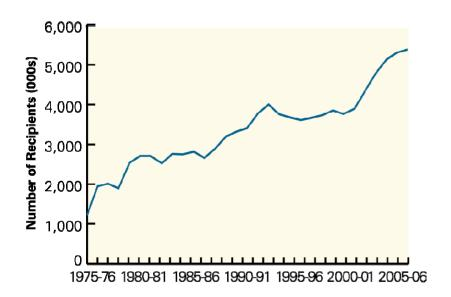


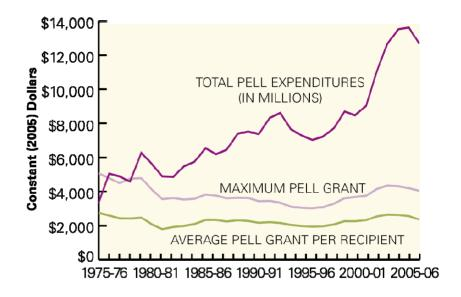




Number of Pell Grant Recipients, 1975-76 to 2005-06

Total Pell Expenditures, Maximum Pell Grant, and Average Pell Grant in Constant (2005) Dollars, 1975-76 to 2005-06





Source: Tables 2, 3, 8a, and 8b In Trends in Student Aid 2006.



Tax Benefits

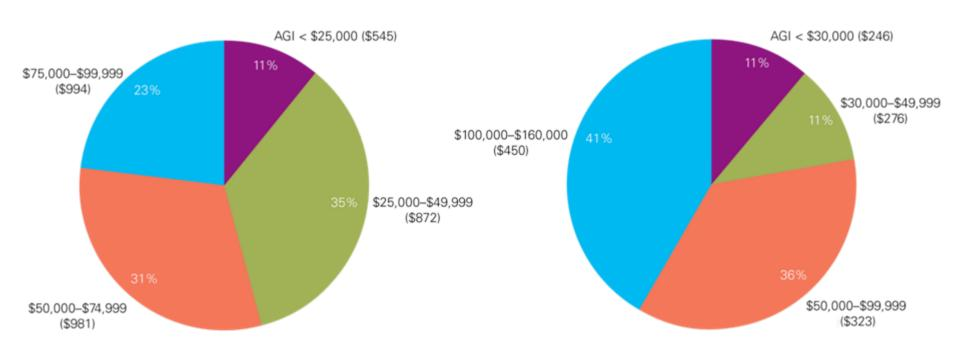
 The non-refundable tax credits to not reach the lowestincome students.

• The tax deduction is more concentrated on affluent students than the tax credits.

• Students at community colleges get minimal assistance from tax benefits because they can be applied only to tuition and fee expenditures that exceed grant aid.

Federal Education Tax Credits: Distribution of Savings by Adjusted Gross Income Level, 2004

Federal Tuition and Fee Deduction: Distribution of Savings by Adjusted Gross Income Level, 2004



Sources: Individual Income Tax Returns, Preliminary Data 2004, Table A; Individual Income Tax Returns, Tax Year 2004, Table 3.3; calculations by authors.

Source: The College Board, Trends in Student Aid, 2006



State Grants

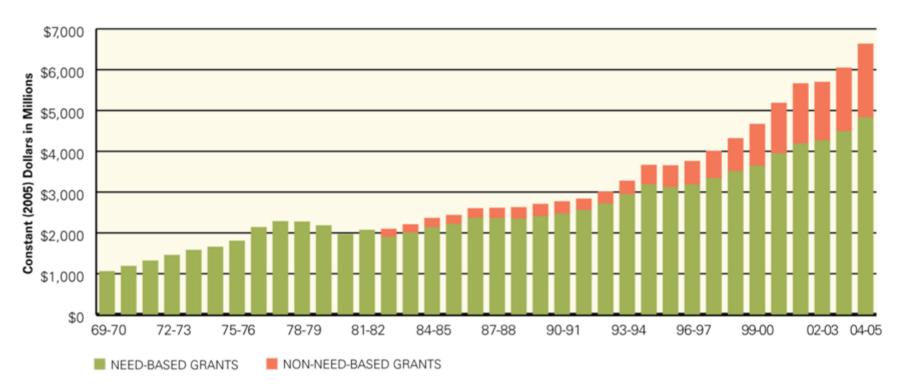
 State grants are increasingly distributed according to academic qualifications rather than financial circumstances.

 Low-income and non-white students are less likely than others to qualify for these grants and less likely to retain them if they receive them when they enroll.



Total Need-Based and Non-Need-Based State Grants

in Constant (2005) Dollars, 1969-70 to 2004-05



Source: Based on annual survey of National Association of State Student Grant and Aid Programs (NASSGAP).

Source: The College Board, Trends in Student Aid, 2006

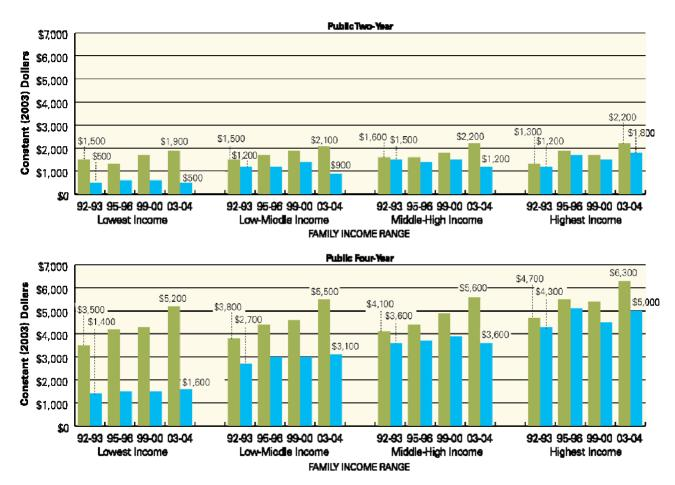


Institutional Grants

- Expensive private colleges give most of their institutional grants to students with financial need. They enroll a relatively small percentage of low-income students.
- Low-price private colleges, which enroll many more low-income students, are more likely to give generous grant aid to more affluent students.
- Public four-year colleges and universities give over half of their institutional grant aid to students who could afford to enroll without this assistance.
- African American students at public flagship universities get larger grants than other students with similar incomes and academic qualifications.



Published Tuition and Fee Charges Compared to Tuition and Fees After Grants and Education Tax Benefits, Full-Time Dependent Students in Constant (2003) Dollars, 1992-93 to 2003-04



Source: NPSAS: 1993, 1996, 2000, 2004, Undergraduates; calculations by authors.

AVERAGE TUITION AND FEES 📘 AVERAGE TUITION AND FEES MINUS GRANTS (AND TAX CREDITS IN 2003-04)

Source: The College Board, Trends in College Pricing, 2006

Trends in Higher Education Series 2006, October 24, 2006



13

Grant Aid Matters!

- Grant aid significantly reduces the price low-income students pay for college.
- Simple and clear grant programs have a significant impact on college enrollment rates.

• Low-income students are more price-sensitive than more affluent students.

• Simpler and more generous grant programs that students are informed about long before they finish high school have the potential to greatly expand educational opportunities.

