CRS Report for Congress

AIDS Funding for Federal Government Programs: FY1981-FY2008

Updated March 8, 2007

Judith A. Johnson Specialist in Life Sciences Domestic Social Policy Division



AIDS Funding for Federal Government Programs: FY1981-FY2008

Summary

Federal government spending on HIV (the human immunodeficiency virus) and AIDS (acquired immune deficiency syndrome) is estimated at \$23.3 billion in FY2007. Of the total, 67% is for treatment programs; research programs receive 13%; prevention programs receive 11%, and income support programs receive 9%. The Administration's government-wide request level for all HIV/AIDS programs in FY2008 is \$25.5 billion.

AIDS programs within the Department of Health and Human Services (HHS) account for 71% of the total amount spent on HIV/AIDS by the federal government in FY07, a total of \$16.5 billion for both discretionary and entitlement programs. Within the HHS discretionary budget, funding for HIV/AIDS research, prevention, and treatment programs has increased from \$200,000 in FY1981 to an estimated \$6.2 billion in FY2007; the Administration's request for FY2008 is \$6.6 billion. Within HHS entitlement programs, funding for HIV/AIDS treatment has increased from \$10 million in FY1983 to an estimated \$10.3 billion in FY2007. Entitlement spending depends on the number of HIV/AIDS cases that qualify. The estimate for FY2008 is \$11.3 billion for HIV/AIDS treatment within HHS entitlement programs.

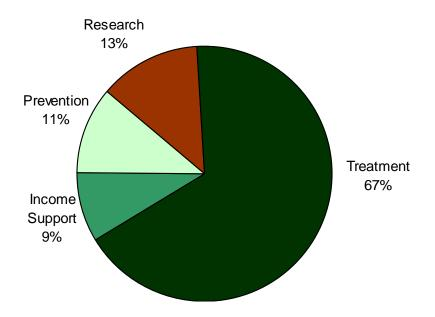
Contents

| HHS Discretionary Funding: NIH, CDC, and HRSA | 3 |
|---|---|
| NIH | 3 |
| CDC | 4 |
| HRSA | |
| HHS Entitlement Funding: Medicaid and Medicare at CMS | 5 |
| Medicaid | 5 |
| Medicare | 6 |
| Funding for Other AIDS Programs | |
| HIV/AIDS Minority Initiative | |
| Ricky Ray Hemophilia Relief Fund | |
| International HIV/AIDS Programs | 8 |
| | |
| List of Figures | |
| Figure 1. Estimated Total Federal Spending on | |
| HIV/AIDS by Function, FY2007 | 1 |
| Figure 2. Estimated Total Federal Spending on | |
| HIV/AIDS by Agency, FY2007 | 3 |
| Figure 3. Estimated Federal Government Spending on | |
| HIV/AIDS Treatment, FY2007 | 6 |
| Figure 4. HHS Spending on HIV/AIDS Programs | 5 |
| Figure 5. HHS HIV/AIDS Spending by | |
| Program/Function as a Percentage of Total | 5 |
| List of Tables | |
| Table 1. HIV/AIDS Minority Initiative | 7 |
| Table 2. HHS Discretionary Funding for HIV/AIDS | |
| Table 3. HHS Discretionary Funding for | U |
| HIV/AIDS, by Agency | 1 |
| Table 4. Total Federal Government Spending on | • |
| HIV/AIDS by Function | 2 |
| Table 5. Federal Government Spending on | _ |
| HIV/AIDS: FY1982-FY2008 | 3 |
| Table 6. Federal Government Spending on | _ |
| International HIV/AIDS Programs by Function | 6 |

AIDS Funding for Federal Government Programs: FY1981-FY2008

Untreated HIV infection leads to a gradual deterioration of the immune system and leaves affected individuals susceptible to the opportunistic infections and cancers that typify AIDS. Since 1981, a cumulative total of 988,376 AIDS cases in the United States and dependent areas have been reported to the Centers for Disease Control and Prevention (CDC).¹ Of this total, 437,982 persons were reported to be living with AIDS as of the end of December 2005. In addition to the total number of people living with AIDS, another 215,039 persons were known to be infected with HIV (in the 38 states, and 5 dependent areas that have been reporting confidential name-based HIV infection case numbers to CDC since at least 2001).

Figure 1. Estimated Total Federal Spending on HIV/AIDS by Function, FY2007



Source: HHS Budget Office, February 14, 2007. Based on the Continuing Resolution prior to passage of H.J.Res. 20 (P.L. 110-5); does not contain additional \$75 million for HRSA Ryan White.

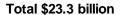
¹ Data in this paragraph are from Table 3, p. 12 and Table 12, p. 24 of the CDC, *HIV/AIDS Surveillance Report*, 2005, vol. 17 [http://www.cdc.gov/hiv/topics/surveillance/resources/reports/].

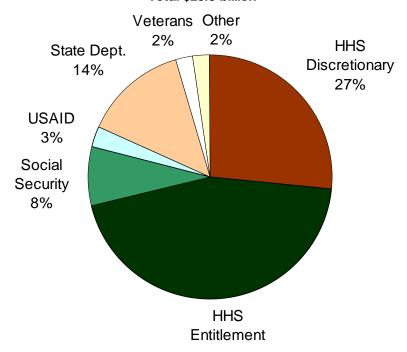
Federal government AIDS spending is estimated at \$23.3 billion in FY2007 (see **Table 5**). The Bush Administration request for FY2008 is \$25.5 billion. Of the total amount spent by the federal government on HIV/AIDS in FY2007, the majority (67%) of funding is for treatment programs; funding for research receives 13% of the total (see **Figure 1** and **Table 4**). The remaining amounts are for prevention programs (11%) and income support for persons with AIDS (9%).

AIDS programs within HHS (Health and Human Services) account for 71% of the total amount spent on AIDS by the federal government (see **Figure 2**). HHS entitlement funding supports the treatment of HIV/AIDS patients through Medicaid and Medicare, which are administered by the Centers for Medicare and Medicaid Services (CMS). HHS discretionary funding supports AIDS research and prevention programs, as well as treatment programs. **Table 2** provides a history of HHS discretionary funding for HIV/AIDS from the beginning of the epidemic in FY1981 to the present.

Funding for HIV/AIDS programs within HHS has increased markedly over the past 15 years as measured in constant 2000 dollars, shown in **Figure 4** near the end of this report. However, most of the rise can be attributed to increased spending on Medicaid, Medicare, and treatment programs in the discretionary budget, largely through the Ryan White CARE Act program administered by the Health Resources and Services Administration (HRSA). The increase in HIV/AIDS research and prevention programs has been much less pronounced, and their portion of the total amount spent by HHS on HIV/AIDS has declined over the past 15 years (see **Figure 5**). For example, in FY1992 HIV/AIDS research and prevention programs at HHS accounted for 51% of the total amount spent by HHS on HIV/AIDS; by FY2007, such programs were about 24% of the total amount spent by HHS on HIV/AIDS, reflecting the growing amounts spent on treatment services under Medicaid and Medicare.

Figure 2. Estimated Total Federal Spending on HIV/AIDS by Agency, FY2007





Source: HHS Budget Office, February 14, 2007. Based on the Continuing Resolution prior to passage of H.J.Res. 20 (P.L. 110-5); does not contain additional \$75 million for HRSA Ryan White.

Note: USAID, U.S. Agency for International Development. See Table 4.

About 93% of FY2007 HHS discretionary funding for HIV/AIDS is allocated to three HHS agencies: the National Institutes of Health (NIH), which supports HIV/AIDS *research*; CDC, which supports HIV/AIDS *prevention* programs; and, HRSA, which administers the Ryan White CARE Act, an HIV/AIDS *treatment* program (see **Table 3** and **Table 4**). The budgets and activities of these three agencies are briefly described below, followed by a discussion of entitlement program spending on HIV/AIDS.

HHS Discretionary Funding: NIH, CDC, and HRSA

NIH. NIH is the principal agency of the federal government charged with the conduct and support of biomedical and behavioral research. NIH conducts research at its own 27 institutes and centers and supports more than 200,000 scientists and research personnel working at over 3,100 U.S. institutions. NIH funding for FY2007 was provided in P.L. 110-5 (H.J.Res. 20), and NIH estimates FY2007 funding for AIDS research at \$2.903 billion. The Administration's request for FY2008 is \$2.905 billion.² Funding for AIDS research is distributed among the NIH institutes in

² For additional information on OAR budget and research activities for FY2008, see (continued...)

accordance with the scientific priorities identified in the annual comprehensive plan for AIDS research developed by the institutes along with the Office of AIDS Research (OAR).

OAR was established in statute by the National Institutes of Health Revitalization Act of 1993 (P.L. 103-43) and given substantially enhanced authority and responsibility beyond the office NIH had established under the same name. Congress appropriated funds to OAR in FY1995. However, since FY1996, Congress has not provided a direct appropriation for the OAR (aside from amounts identified for the operations of the office itself). For FY2007, the House and Senate do not specify a funding amount for AIDS research at NIH. Instead, funding for AIDS research is included within the appropriation for each Institute/Center/Division of NIH, with decisions as to specific projects to fund and levels of funding left to the Director of NIH and the Director of OAR.

CDC. CDC works with community, state, national, and international public health agencies to prevent HIV infection and reduce AIDS-associated morbidity and mortality through its information and education programs. CDC also supports research, surveillance, and epidemiology studies on HIV/AIDS. CDC distributes much of its HIV funds to state and local agencies through cooperative agreements, grants, and contracts. CDC funding for FY2007 was provided in P.L. 110-5 (H.J.Res. 20). According to the HHS Budget Office, CDC will be spending \$837 million on HIV/AIDS activities in FY2007; the Administration's request for FY2008 is \$930 million. The \$93 million increase includes \$63 million to support testing HIV programs and \$30 million to implement the Early Diagnosis Grant Program authorized in the Ryan White HIV/AIDS Treatment Modernization Act of 2006 (PL 109-415).³

HRSA. The HIV/AIDS Bureau within HRSA administers the Ryan White CARE Act, a four-part federal grant program designed to provide emergency relief and essential health care services to patients infected with HIV. The program funds hundreds of grantees that serve 531,000 people each year. Late in the 109th Congress, legislation reauthorizing the CARE Act was passed by Congress and signed into law (H.R. 6143, P.L. 109-415).

HRSA funding for FY2007 was provided in P.L. 110-5 (H.J.Res. 20); the measure contained an additional amount of approximately \$75 million for one part (PartB/Title II) of the Ryan White program. According to the HHS Budget Office, HRSA will be spending \$2.066 billion, as was provided in earlier continuing resolution language, plus the additional \$75 million for a total of \$2.141 on Ryan White program activities in FY2007. The Administration's request for FY2008 is

² (...continued)

[&]quot;Department of Health and Human Services, Fiscal Year 2008, Justification of Estimates for Appropriations Committees, National Institutes of Health, Volume I, Overview," p. 65-82. [http://officeofbudget.od.nih.gov/FY07/Overview.pdf]

³ For further information on the CDC HIV/AIDS budget and program activities, see "Department of Health and Human Services, Fiscal Year 2008, Justification of Estimates for Appropriations Committees, Centers for Disease Control and Prevention," p. 95-103.

\$2.161 billion, a \$95 million increase over the original continuing resolution level. Of the increase, \$70 million is for grants to states and \$25 million will be used for HIV/AIDS therapies through the AIDS Drug Assistance Program.⁴ (For further information on Ryan White programs, see CRS Report RL33279, *AIDS: The Ryan White CARE Act*, by Judith A. Johnson and Paulette C. Morgan.)

HHS Entitlement Funding: Medicaid and Medicare at CMS

Medicaid. Medicaid is a federal-state matching entitlement program that provides medical assistance for eligible low-income persons and families and certain aged, disabled, and medically needy individuals. Within broad federal guidelines, each state designs and administers its own Medicaid program, resulting in wide variations among the states in coverage, benefits offered, and payment for services. The portion of a state's Medicaid budget provided by the federal government varies from 50% in relatively affluent states to 80% in poorer states. Medicaid is the largest source of federal funding for AIDS treatment and health care services (see **Figure 3**).

For FY2007, the federal share of Medicaid spending on AIDS treatment is estimated at \$6.8 billion, and for FY2008, the federal share estimate is \$7.4 billion. Total FY2007 federal and state Medicaid spending for AIDS treatment will be an estimated \$11.9 billion (\$6.8 billion federal and \$5.1 billion state). According to CMS, approximately 55% of adults with AIDS and up to 90% of children with AIDS depend on Medicaid to pay for their care. In order to obtain Medicaid coverage, persons must belong to one of the categories of persons who can qualify for coverage (such as families with children and disabled persons) and have low income or deplete their income on the cost of their care. Medicaid plays an important role in needed health care for persons with HIV and AIDS because of its coverage of prescription drugs.

⁴ For more information on the HRSA Ryan White budget and program activities, see "Department of Health and Human Services, Fiscal Year 2008, Justification of Estimates for Appropriations Committees, Health Resources and Services Administration," p. 183-204.

⁵ Estimate based on average federal Medicaid assistance percentage (FMAP) for the nation as a whole.

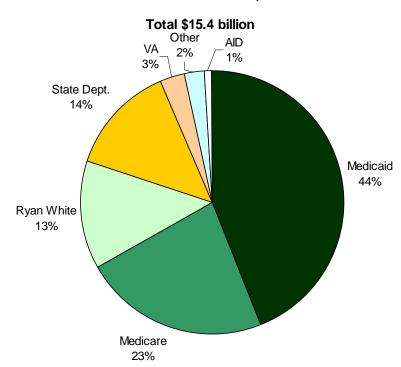


Figure 3. Estimated Federal Government Spending on HIV/AIDS Treatment, FY2007

Source: HHS Budget Office, February 14, 2007. Based on the Continuing Resolution prior to passage of H.J.Res. 20 (P.L. 110-5); does not contain additional \$75 million for HRSA Ryan White.

Note: Other includes the following: Substance Abuse and Mental Health; Public Health Emergency Fund; Department of Defense; Bureau of Prisons; Federal Employee Health Benefits Program; Global AIDS Trust Fund. See **Table 3**.

Medicare. Medicare is a federal health care insurance program for the elderly and certain disabled persons. In general, in order to qualify for coverage under Medicare, a person must be age 65 or older, disabled, or suffering from kidney failure (end-stage renal disease or ESRD). According to one estimate, by the end of 1996, about 12% of people living with AIDS were covered by Medicare; 83% of these beneficiaries qualified because of a disability,⁶ the remainder were eligible because they were 65 or older or had ESRD.⁷ The elderly qualify the month they turn 65, and those with ESRD qualify within three months of being diagnosed with irreversible kidney disease requiring dialysis or a kidney transplant. However, disabled people,

⁶ An HIV-positive individual must have a recognized AIDS-defining illness in order to meet the disability classification.

⁷ Nancy Fasciano et al., *Profile of Medicare Beneficiaries with AIDS: Application of an AIDS Case Finding Algorithm*, Executive Summary, Oct. 14, 1999. Submitted by Mathematica Policy Research, Inc.

including those with AIDS, must wait for a total of 29 months after a determination that they are disabled before they become eligible for Medicare coverage.⁸

Early in the epidemic, few individuals with AIDS survived the long waiting period. With improved drug therapies, the life expectancy of individuals with HIV has increased, and it is expected that the number able to qualify for Medicare coverage will continue to rise. The Medicare Prescription Drug, Improvement and Modernization Act of 2003 (P.L. 108-173) provided for the implementation of a prescription drug program effective January 1, 2006. For FY2007, funding for the care of persons with HIV/AIDS under Medicare is estimated to be \$3.5 billion, and the estimate for FY2008 is \$3.9 billion. However, the new outpatient prescription drug benefit may significantly increase Medicare spending for persons with HIV/AIDS beyond current estimates.

Funding for Other AIDS Programs

HIV/AIDS Minority Initiative. In 1998 the White House announced a series of initiatives targeting appropriated funds for HIV/AIDS prevention and treatment programs in minority communities. The Congressional Black Caucus worked with the Clinton Administration to formulate the approach. For FY2007, a total of \$399 million is provided to continue these activities. For FY2008, the Administration has requested \$398 million. See **Table 1** below for further details.

Table 1. HIV/AIDS Minority Initiative (\$ in millions)

| Program | FY2004 | FY2005 | FY2006 | FY2007 | FY2008 |
|--|--------|--------|--------|--------|--------|
| HRSA | \$130 | \$129 | \$129 | \$129 | \$129 |
| CDC | 97 | 94 | 96 | 96 | 96 |
| NIH | _ | _ | _ | _ | _ |
| SAMHSA | 110 | 112 | 112 | 112 | 112 |
| Minority Communities Fund | 50 | 52 | 52 | 52 | 52 |
| Office of Minority Health | 10 | 8 | 10 | 10 | 9 |
| Office of Women's Health | 1 | 1 | 1 | 1 | 1 |
| Total, Minority HIV/AIDS Initiative | 398 | 397 | 399 | 399 | 398 |

Source: Table prepared by the Congressional Research (CRS) based on analysis from the HHS Budget Office, Feb. 23, 2007. Totals may not add due to rounding. FY2007 is based on the Continuing Resolution; FY2008 is based on the Administration's budget request.

⁸ Disabled people begin collecting Social Security disability cash benefits five months after a determination that they are disabled and then must wait an additional 24 months for a total of 29 months before becoming eligible for Medicare.

⁹ Combination drug therapies do not work for everyone with HIV. However, for individuals who are successfully treated, the drug therapies will keep them healthy longer, thereby preventing some from qualifying for disability.

Ricky Ray Hemophilia Relief Fund. The Ricky Ray Hemophilia Act of 1998 established within the Treasury Department a trust fund to provide compassionate payments of \$100,000 to individuals who have blood clotting disorders, such as hemophilia, and who contracted HIV due to contaminated blood products administered between July 1, 1982 and December 31, 1987. 10 P.L. 106-113 provided (within the Office of the Secretary in the Public Health and Social Services Emergency Fund) \$75 million for the trust fund in FY2000; \$10 million of the total was for program management. The trust fund, known as the Ricky Ray Hemophilia Relief Fund, was administered by HRSA. Payments were made to eligible individuals who filed petitions (with the required documentation) postmarked between July 31, 2000 and November 13, 2001. Payments were made in the order in which the petitions were received. HRSA received more than 5,700 petitions. The trust fund was appropriated \$580 million in FY2001. According to the HRSA, more than \$559 million in compassionate payments were made to more than 7,100 eligible individuals. All eligible petitions have been processed for payment. Administration did not request appropriations for the trust fund for subsequent years because prior funding was sufficient to make compassionate payments on all eligible petitions. The trust fund was terminated in November 2003.¹¹

International HIV/AIDS Programs. On January 28, 2003, President Bush announced in the State of the Union speech a new five-year \$15 billion program, the President's Emergency Plan for AIDS Relief (PEPFAR). The program targets countries with a very high prevalence of HIV infection: Botswana, Côte d'Ivoire, Ethiopia, Guyana, Haiti, Kenya, Mozambique, Namibia, Nigeria, Rwanda, South Africa, Tanzania, Uganda, Vietnam, and Zambia. In the targeted countries, the goals of the five-year plan are to prevent 7 million new infections, provide treatment to 2 million HIV-infected people, and provide care for 10 million HIV-infected individuals and AIDS orphans. In February 2006, the State Department released the second annual report to Congress on PEPFAR. According to the report, through FY2005 the United States provided treatment to 471,000 people, prevented an estimated 47,100 infant HIV infections, and supported HIV counseling and testing services for over 9.4 million people.

¹⁰ Further information can be found at:[http://bhpr.hrsa.gov/rickyray/].

¹¹ See the HRSA website at: [http://bhpr.hrsa.gov/rickyray/default.htm].

¹² The U.S. Leadership Against HIV/AIDS, Tuberculosis and Malaria Act of 2003 (H.R. 1298, P.L. 108-25), signed into law on May 27, 2003, authorizes \$15 billion for international HIV/AIDS programs. In July 2003, President Bush nominated Randall Tobias as the U.S. Global AIDS Coordinator, a position created by H.R. 1298. The appointment has the rank of ambassador, reporting directly to the Secretary of State. Additional details on the Administration plan are found in the February 2004 State Department report [http://www.state.gov/documents/organization/29831.pdf].

¹³ U.S. State Department, *Action Today, A Foundation for Tomorrow: The President's Plan for AIDS Relief*, Feb. 8, 2006. 160 pp. [http://www.state.gov/s/gac/rl/c16742.htm]

As indicated in **Table 6**, federal government spending on international HIV/AIDS programs in FY2007 is \$4.5 billion; the Administration's request for FY2008 is \$5.3 billion.¹⁴

On June 19, 2002, President Bush announced the Mother-to-Child HIV Prevention Initiative, a \$500 million program that targets the countries mentioned above that have been hard hit by the HIV/AIDS epidemic. The goal of the Mother-to-Child HIV Prevention Initiative is to improve health care delivery and reduce mother-to-infant transmission of HIV by 40% within five years. The Administration requested \$200 million in FY2003 and \$300 million in FY2004. Funding for the Initiative was provided by the Foreign Operations appropriation through the U.S. Agency for International Development (USAID) and the Labor, HHS appropriation through international HIV/AIDS programs at CDC. Congress provided \$140 million for the Mother-to-Child HIV Prevention Initiative in FY2003 (\$100 million through USAID and \$40 million through CDC) and full funding of \$300 million for FY2004 (\$150 million via both USAID and CDC). In subsequent years, the Mother-to-Child HIV Prevention Initiative has continued within PEPFAR.

The Global Fund to Fight AIDS, Tuberculous and Malaria, was first proposed at the July 2000 G-8 Summit in Okinawa. The purpose of the Global Fund is to attract, manage and disburse funding through a public-private partnership dedicated to the reduction of infections, illness and death caused by these three diseases in countries in need. The concept of the Global Fund was unanimously endorsed at a special session on HIV/AIDS held by the United Nations General Assembly in June 2001. The Global Fund was established in January 2002 as a charitable foundation in Geneva, Switzerland; the first round of grants was approved in April 2002. U.S. support of the fund occurs through USAID and HHS. The United States has contributed a total of \$1.9 billion to the Global Fund, 29% of all funds received by the Global Fund.

¹⁴ For additional information, see CRS Report RS21181, *HIV/AIDS International Programs: Appropriations, FY2003-FY2006*, by Tiaji Salaam-Blyther, and CRS Issue Brief IB10050, *AIDS in Africa*, by Nicolas Cook.

¹⁵ President Bush's International Mother and Child Prevention Initiative, June 19, 2002, at [http://www.whitehouse.gov/news/releases/2002/06/20020619-1.html].

¹⁶ Fact Sheet, Office of the Spokesman, U.S. Department of State, Dec. 13, 2002, at [http://www.state.gov/r/pa/prs/ps/2002/15583.htm].

¹⁷ For further information, see CRS Report RL31712, *The Global Fund to Fight AIDS, Tuberculosis and Malaria: Background and Current Issues*, by Raymond W. Copson and Tiaji Salaam.

¹⁸ Global Fund Donor Pledge information can be found at [http://www.theglobalfund.org/en/files/pledges&contributions.xls]. Additional information on the Global Fund can be found at [http://www.theglobalfund.org/en/].

Table 2. HHS Discretionary Funding for HIV/AIDS

(\$ in thousands)

| Year | Funding | \$ Increase over prior year | % Increase over prior year |
|----------------|-----------|-----------------------------|----------------------------|
| FY1981 | \$200 | _ | _ |
| FY1982 | 5,555 | \$5,355 | 2,678% |
| FY1983 | 28,736 | 23,181 | 417% |
| FY1984 | 61,460 | 32,724 | 114% |
| FY1985 | 108,618 | 47,158 | 77% |
| FY1986 | 233,793 | 125,175 | 115% |
| FY1987 | 502,455 | 268,662 | 115% |
| FY1988 | 962,018 | 459,563 | 94% |
| FY1989 | 1,304,012 | 341,994 | 36% |
| FY1990 | 1,592,756 | 288,744 | 22% |
| FY1991 | 1,891,232 | 298,476 | 19% |
| FY1992 | 1,963,414 | 72,182 | 4% |
| FY1993 | 2,079,591 | 116,639 | 6% |
| FY1994 | 2,568,682 | 489,091 | 24% |
| FY1995 | 2,700,498 | 131,816 | 5% |
| FY1996 | 2,897,923 | 197,425 | 7% |
| FY1997 | 3,267,220 | 369,297 | 13% |
| FY1998 | 3,536,519 | 269,299 | 8% |
| FY1999 | 4,094,489 | 557,970 | 16% |
| FY2000 | 4,546,326 | 451,837 | 11% |
| FY2001 | 5,225,645 | 679,319 | 15% |
| FY2002 | 5,788,553 | 562,908 | 11% |
| FY2003 | 6,093,846 | 305,293 | 5% |
| FY2004 | 6,242,501 | 148,655 | 2% |
| FY2005 | 6,279,141 | 36,640 | 0.6% |
| FY2006 Enacted | 6,235,251 | -43,890 | -0.7% |
| FY2007 CR | 6,236,931 | 1,680 | 0.03% |
| FY2008 Request | 6,628,642 | 391,711 | 6% |

Source: Table prepared by the Congressional Research Service (CRS) based on analysis from HHS Budget Office, February 14, 2007. FY2007 is based on the Continuing Resolution level prior to passage of H.J.Res. 20 (P.L. 110-5); does not contain additional \$75 million for HRSA Ryan White. FY2008 is based on the Administration's budget request.

CRS-11

Table 3. HHS Discretionary Funding for HIV/AIDS, by Agency

(\$ in thousands)

| Agency | FY2000 | FY2001 | FY2002 | FY2003 | FY2004* | FY2005* | FY2006 | FY2007 | FY2008 |
|------------------------|-------------|-------------|-------------|-------------|-------------|-------------|-------------|-------------|-------------|
| FDA | \$76,317 | \$75,818 | \$75,818 | \$72,830 | \$73,847 | \$87,661 | \$88,758 | \$88,758 | \$89,750 |
| HRSA | 1,599,231 | 1,815,000 | 1,917,200 | 2,024,962 | 2,066,861 | 2,075,296 | 2,064,705 | 2,066,113 | 2,161,312 |
| IHS | 3,770 | 3,810 | 3,886 | 3,940 | 4,013 | 4,074 | 4,261 | 3,492 | 3,635 |
| CDC | 687,164 | 859,045 | 931,141 | 936,426 | 862,854 | 855,535 | 838,225 | 837,383 | 930,383 |
| NIH | 2,004,428 | 2,247,015 | 2,499,458 | 2,716,218 | 2,849,952 | 2,920,551 | 2,901,859 | 2,903,283 | 2,905,219 |
| SAMHSA | 110,347 | 156,677 | 169,034 | 170,614 | 171,205 | 173,024 | 171,872 | 171,936 | 172,226 |
| AHRQ | 1,787 | 3,381 | 2,913 | 1,825 | 2,017 | 1,088 | 2,750 | 2,800 | 2,800 |
| OS | 63,282 | 64,899 | 64,103 | 67,681 | 62,637 | 62,712 | 63,821 | 64,166 | 63,317 |
| Global AIDS Trust Fund | _ | _ | 125,000 | 99,350 | 149,115 | 99,200 | 99,000 | 99,000 | 300,000 |
| Total | \$4,546,326 | \$5,225,645 | \$5,788,553 | \$6,093,846 | \$6,242,501 | \$6,279,141 | \$6,235,251 | \$6,236,931 | \$6,628,642 |

Source: Table prepared by the Congressional Research Service (CRS) based on analysis from HHS Budget Office, February 14, 2007. FY2007 is based on the Continuing Resolution level prior to passage of H.J.Res. 20 (P.L. 110-5); does not contain additional \$75 million for HRSA Ryan White. FY2008 is based on the Administration's budget request.

FDA: Food and Drug Administration; **HRSA:** Health Resources and Services Administration; **IHS:** Indian Health Service; **CDC:** Centers for Disease Control and Prevention; **NIH:** National Institutes of Health; **SAMHSA:** Substance Abuse and Mental Health Services Administration; **AHRQ:** Agency for Healthcare Research and Quality; **OS:** Office of the Secretary (includes the Office of HIV/AIDS Policy, Office for Civil Rights, Office of Minority Health, Office of Women's Health and the Public Health and Social Services Emergency Fund/Minority Communities Fund); **Global Aids Trust Fund:** While budgeted in NIH, HHS contributions to the Global Fund to Fight HIV/AIDS, Malaria, and Tuberculosis are not reflected in the NIH HIV/AIDS spending figures, but are accounted for separately.

^{*} CDC reported funding for HIV/AIDS expenditures have been comparably adjusted downward to reflect the new budget structure at CDC that excludes administrative and management costs. The FY2004 adjustment was about \$68 million, and the FY2005 adjustment was about \$74 million.

Table 4. Total Federal Government Spending on HIV/AIDS by Function

(\$ in millions)

| | | FY | 2006 Enact | ed | | | FY2007 Co | ontinuing R | Resolution | | | FY2008 I | President's | Budget | |
|---------------------------|----------|---------|------------|---------|----------|----------|-----------|-------------|------------|----------|----------|----------|-------------|---------|----------|
| | | | | Income | | | | | Income | | | | | Income | |
| Agency/Department | Research | Prevent | Treatmt | support | Total | Research | Prevent | Treatmt | support | Total | Research | Prevent | Treatmt | support | Total |
| FDA | \$89 | _ | _ | _ | \$89 | \$89 | _ | _ | _ | \$89 | \$90 | _ | _ | _ | \$90 |
| HRSA | | 3 | 2,061 | _ | 2,064 | _ | 3 | 2,063 | _ | 2,066 | | 3 | 2,158 | _ | 2,161 |
| IHS | 1 | 3 | _ | _ | 4 | 1 | 2 | _ | _ | 3 | 1 | 2 | _ | _ | 4 |
| CDC | | 838 | _ | _ | 838 | _ | 837 | _ | _ | 837 | | 930 | _ | _ | 930 |
| NIH | 2,902 | _ | _ | _ | 2,902 | 2,903 | _ | _ | _ | 2,903 | 2,905 | _ | _ | _ | 2,905 |
| SAMHSA | | 40 | 132 | _ | 171 | _ | 40 | 132 | _ | 172 | | 40 | 132 | _ | 172 |
| AHRQ | 3 | _ | _ | _ | 3 | 3 | _ | _ | _ | 3 | 3 | _ | _ | _ | 3 |
| OS | | 12 | _ | _ | 12 | _ | 12 | _ | _ | 12 | | 11 | _ | _ | 11 |
| PH emergency fund | | 37 | 15 | _ | 52 | _ | 37 | 15 | _ | 52 | | 37 | 15 | _ | 52 |
| Global AIDS trust fund | | 50 | 50 | | 99 | | 50 | 50 | | 99 | _ | 150 | 150 | _ | 300 |
| HHS discretionary | \$2,995 | \$984 | \$2,257 | _ | \$6,235 | \$2,996 | \$982 | \$2,258 | _ | \$6,237 | \$2,999 | \$1,175 | \$2,454 | _ | \$6,629 |
| CMS/Medicaid | _ | _ | 6,300 | _ | 6,300 | | _ | 6,800 | _ | 6,800 | _ | _ | 7,400 | _ | 7,400 |
| CMS/Medicare | _ | _ | 3,200 | _ | 3,200 | _ | _ | 3,500 | _ | 3,500 | _ | _ | 3,900 | _ | 3,900 |
| Subtotal, HHS | \$2,995 | \$984 | \$11,757 | _ | \$15,735 | \$2,996 | \$982 | \$12,558 | _ | \$16,537 | \$2,999 | \$1,175 | \$13,754 | _ | \$17,929 |
| Social Security — DI | _ | _ | _ | \$1,365 | \$1,365 | | _ | _ | \$1,415 | \$1,415 | _ | _ | _ | \$1,457 | \$1,457 |
| Social Security — SSI | | _ | _ | 440 | 440 | _ | _ | _ | 425 | 425 | | _ | _ | 475 | 475 |
| Veterans Affairs | 7 | 35 | 426 | _ | 468 | 8 | 35 | 479 | _ | 522 | \$8 | \$35 | \$524 | _ | 567 |
| Defense Department. | 22 | 23 | 58 | | 102 | 26 | 10 | 58 | | 94 | 23 | 10 | 58 | | 91 |
| Agency for Int. Dev. | | 498 | 124 | _ | 621 | _ | 498 | 124 | _ | 621 | | 346 | | _ | 346 |
| Justice/Bureau of Prisons | | 2 | 19 | _ | 21 | _ | 2 | 19 | _ | 21 | | 2 | 19 | _ | 21 |
| State Department | | 693 | 1,284 | _ | 1,977 | _ | 1,147 | 2,101 | _ | 3,248 | | 1383 | 2,766 | _ | 4,150 |
| Labor Department | | | _ | _ | | _ | | _ | _ | 0 | | _ | _ | _ | _ |
| Education Dept. | | _ | _ | _ | _ | _ | _ | _ | _ | _ | | _ | _ | _ | _ |
| HUD | | _ | _ | 286 | 286 | _ | _ | _ | 296 | 296 | | _ | _ | 300 | 300 |
| OPM-FEHB | | _ | 100 | _ | 100 | _ | _ | 107 | _ | 107 | | _ | 114 | _ | 114 |
| Subtotal, Non-HHS | \$29 | \$1,251 | \$2,010 | \$2,091 | \$5,381 | \$34 | \$1,691 | \$2,888 | \$2,136 | \$6,750 | \$31 | \$1,777 | \$3,482 | \$2,232 | \$7,522 |
| Total, federal | | | | | | | | | | | | | | | |
| government | \$3,023 | \$2,235 | \$13,767 | \$2,091 | \$21,116 | \$3,030 | \$2,674 | \$15,447 | \$2,136 | \$23,287 | \$3,031 | \$2,952 | \$17,237 | \$2,232 | \$25,451 |

Source: Table prepared by the Congressional Research Service (CRS) based on analysis from HHS Budget Office, February 14, 2007. FY2007 is based on the Continuing Resolution level prior to passage of H.J.Res. 20 (P.L. 110-5); does not contain additional \$75 million for HRSA Ryan White. **HHS**: Department of Health and Human Services; **CMS**: Centers for Medicare and Medicaid Services; **DI**: Disability Insurance; **HUD**: Department of Housing and Urban Development; **SSI**: Supplemental Security Income; **OPM-FEHB**: Office of Personnel Management-Federal Employees Health Benefits.

CRS-13

Table 5. Federal Government Spending on HIV/AIDS: FY1982-FY2008
(\$ in millions)

| | | HHS | | | | | | | | | | | | | |
|------|---------------|----------|----------|-----|-----|-----|---------|-----|---------|-------|-------|-----|------|-----------|---------|
| | | CI | MS | S | S | | | | DOJ- | | | | OPM- | | |
| Year | Discretionary | Medicaid | Medicare | DI | SSI | VA | Defense | AID | Prisons | State | Labor | HUD | FEHB | Education | Total |
| 1982 | \$6 | _ | _ | _ | _ | 2 | _ | _ | _ | _ | | _ | _ | _ | \$8 |
| 1983 | \$29 | 10 | _ | _ | _ | 5 | _ | _ | _ | _ | | _ | _ | _ | \$44 |
| 1984 | \$60 | 30 | _ | 5 | 1 | 7 | _ | _ | _ | _ | | _ | _ | _ | \$103 |
| 1985 | \$109 | 70 | 5 | 10 | 3 | 8 | _ | _ | _ | _ | | _ | _ | _ | \$205 |
| 1986 | \$234 | 130 | 5 | 30 | 5 | 20 | 79 | _ | _ | _ | _ | _ | 5 | _ | \$508 |
| 1987 | \$502 | 200 | 15 | 55 | 15 | 51 | 74 | _ | 1 | _ | 1 | _ | 8 | _ | \$922 |
| 1988 | \$962 | 330 | 30 | 95 | 20 | 78 | 53 | 30 | 1 | _ | 1 | 1 | 13 | 1 | \$1,615 |
| 1989 | \$1,304 | 490 | 55 | 150 | 35 | 136 | 86 | 40 | 2 | 1 | 1 | _ | 22 | _ | \$2,322 |
| 1990 | \$1,592 | 670 | 110 | 184 | 55 | 220 | 124 | 71 | 5 | 1 | 1 | _ | 37 | _ | \$3,070 |
| 1991 | \$1,891 | 870 | 180 | 266 | 95 | 258 | 127 | 78 | 5 | 1 | 1 | _ | 61 | _ | \$3,833 |
| 1992 | \$1,967 | 800 | 400 | 372 | 150 | 279 | 125 | 94 | 5 | 1 | 1 | 48 | 103 | _ | \$4,345 |
| 1993 | \$2,079 | 1,000 | 600 | 481 | 200 | 299 | 155 | 117 | 5 | 1 | 1 | 100 | 175 | _ | \$5,213 |
| 1994 | \$2,569 | 1,300 | 800 | 568 | 250 | 312 | 127 | 115 | 6 | 1 | 1 | 156 | 193 | _ | \$6,398 |
| 1995 | \$2,700 | 1,500 | 1,000 | 631 | 250 | 317 | 110 | 120 | 6 | 1 | 1 | 171 | 212 | _ | \$7,019 |
| 1996 | \$2,898 | 1,800 | 1,100 | 684 | 250 | 331 | 98 | 115 | 6 | _ | 1 | 171 | 226 | _ | \$7,680 |

CRS-14

| | | HHS | | | | | | | | | | | | | | | |
|---------------------|---------------|----------|----------|-------|-----|-----|---------|-----|---------|-------|-------|-----|------|-----------|----------|--|--|
| | | CMS | | CMS | | S | S | | | | DOJ- | | | | OPM- | | |
| Year | Discretionary | Medicaid | Medicare | DI | SSI | VA | Defense | AID | Prisons | State | Labor | HUD | FEHB | Education | Total | | |
| 1997 | \$3,267 | 2,200 | 1,300 | 738 | 275 | 350 | 84 | 117 | 7 | _ | 2 | 196 | 241 | _ | \$8,777 | | |
| 1998 | \$3,537 | 2,600 | 1,400 | 787 | 305 | 378 | 95 | 121 | 7 | _ | 2 | 204 | 253 | _ | \$9,689 | | |
| 1999 | \$4,094 | 2,900 | 1,500 | 828 | 330 | 401 | 86 | 139 | 7 | _ | 2 | 225 | 266 | 1 | \$10,779 | | |
| 2000^{a} | \$4,546 | 3,300 | 1,700 | 870 | 370 | 345 | 97 | 200 | 8 | _ | 2 | 232 | 279 | 1 | \$12,025 | | |
| 2001 ^a | \$5,226 | 3,700 | 1,900 | 919 | 340 | 405 | 108 | 430 | 15 | _ | 11 | 257 | 292 | 1 | \$14,184 | | |
| 2002 | \$5,789 | 4,200 | 2,050 | 961 | 390 | 391 | 96 | 510 | 16 | _ | 11 | 277 | 297 | _ | \$14,988 | | |
| 2003 | \$6,094 | 4,800 | 2,400 | 1,019 | 395 | 396 | 82 | 774 | 17 | 141 | 11 | 290 | 321 | _ | \$16,739 | | |
| 2004 | \$6,243 | 5,400 | 2,600 | 1,050 | 415 | 402 | 105 | 963 | 17 | 638 | 11 | 295 | 343 | _ | \$18,481 | | |
| 2005 | \$6,279 | 5,700 | 2,900 | 1,250 | 450 | 445 | 110 | 633 | 20 | 1,376 | 2 | 282 | 370 | _ | \$19,817 | | |
| 2006 | \$6,235 | 6,300 | 3,200 | 1,365 | 440 | 468 | 102 | 621 | 21 | 1,977 | | 286 | 100 | _ | \$21,116 | | |
| 2007 | \$6,237 | 6,800 | 3,500 | 1,415 | 425 | 522 | 94 | 621 | 21 | 3,248 | _ | 296 | 107 | _ | \$23,287 | | |
| 2008 | \$6,629 | 7,400 | 3,900 | 1,457 | 475 | 567 | 91 | 346 | 21 | 4,150 | _ | 300 | 114 | _ | \$25,451 | | |

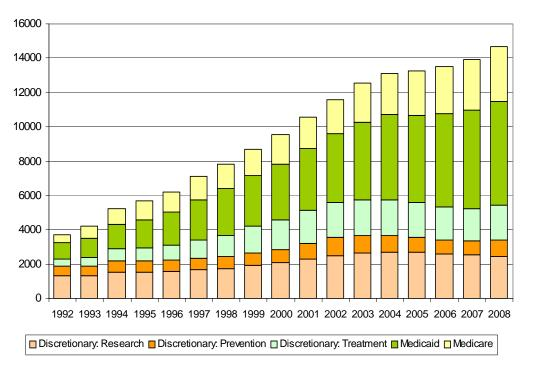
Source: Table prepared by the Congressional Research Service (CRS) based on analysis from HHS Budget Office, February 14, 2007. May not add due to rounding.

HHS: Department of Health and Human Services; Discretionary AIDS budget; CMS: Centers for Medicare and Medicaid Services; SS: Social Security; DI: Disability Insurance; SSI: Supplemental Security Income; VA: Veterans Affairs; AID: U.S. Agency for International Development; DOJ-Prisons: Department of Justice, Bureau of Prisons; HUD: Department of Housing and Urban Development; OPM-FEHB: Office of Personnel Management-Federal Employees Health Benefits

a. FY2000 total includes \$75 million for the HRSA Ricky Ray Hemophilia program, and FY2001 total includes \$580 million for the HRSA Ricky Ray Hemophilia program. FY2007 is based on the Continuing Resolution level prior to passage of H.J.Res. 20 (P.L. 110-5); does not contain additional \$75 million for HRSA Ryan White. FY2008 is based on the Administration's budget request.

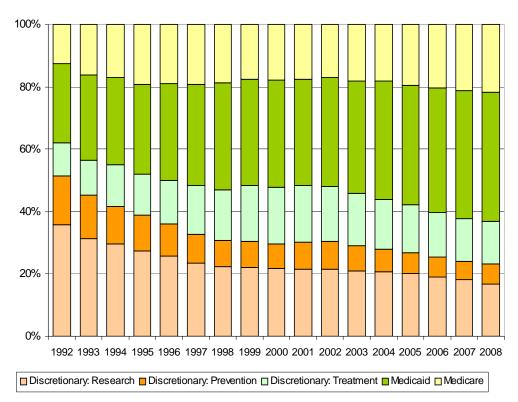
Figure 4. HHS Spending on HIV/AIDS Programs

(Constant 2000 \$)



Source: HHS Budget Office, Feb. 14, 2007. FY2007 is based on the Continuing Resolution level prior to passage of H.J.Res. 20 (P.L. 110-5). FY2008 is based on the Administration's budget request.

Figure 5. HHS HIV/AIDS Spending by Program/Function as a Percentage of Total



Source: HHS Budget Office, Feb. 14, 2007. FY2007 is based on the Continuing Resolution level prior to passage of H.J.Res. 20 (P.L. 110-5). FY2008 is based on the Administration's budget request.

Table 6. Federal Government Spending on International HIV/AIDS Programs by Function (\$ in millions)

| | | FY2006 | Enacted | FY2 | 007 Contin | uing Resolution | on | FY2008 President's Budget | | | | |
|--------------------------------------|----------|---------|-----------|---------|------------|-----------------|-----------|---------------------------|----------|---------|-----------|--------------|
| Agency/Department | Research | Prevent | Treatment | Total | Research | Prevent | Treatment | Total | Research | Prevent | Treatment | Total |
| Centers for Disease Control | _ | 123 | _ | 123 | _ | 121 | _ | 121 | _ | 121 | _ | 121 |
| National Institutes of Health | 373 | _ | _ | 373 | 372 | _ | _ | 372 | 373 | _ | _ | 373 |
| Global AIDS trust fund | _ | 50 | 50 | 99 | _ | 50 | 50 | 99 | _ | 150 | 150 | 300 |
| Subtotal, HHS | \$373 | \$172 | \$50 | \$595 | \$372 | \$171 | \$50 | \$592 | \$378 | \$271 | \$150 | <i>\$794</i> |
| Defense Department | _ | 5 | _ | 5 | _ | _ | _ | _ | _ | _ | _ | _ |
| Agency for International Development | _ | 498 | 124 | 621 | | 498 | 124 | 621 | _ | 346 | _ | 346 |
| State Department | _ | 693 | 1,284 | 1,977 | _ | 1,147 | 2,101 | 3,248 | _ | 1,383 | 2,767 | 4,150 |
| Labor Department | _ | _ | _ | _ | _ | _ | _ | _ | _ | _ | _ | _ |
| Subtotal, Non-HHS | _ | 1,196 | 1,407 | 2,604 | _ | 1,645 | 2,225 | 3,870 | _ | 1,730 | 2,767 | 4,496 |
| Total | \$373 | \$1,368 | \$1,457 | \$3,198 | \$372 | \$1,815 | \$2,275 | \$4,462 | \$373 | \$2,001 | \$2,917 | \$5,290 |

Source: Table prepared by the Congressional Research Service (CRS) based on analysis from HHS Budget Office, February 14, 2007. May not add due to rounding. HHS: Department of Health and Human Services.